# World Languages Needs Assessment Survey Results Report



**September 21, 2020** 

## Office of Bilingual Education and World Languages

**New York State Education Department** 



Report prepared by Candace R. Black
World Language Associate
Office of Bilingual Education and World Languages
New York State Education Department
89 Washington Avenue, EB505W
Albany, NY 12234
Candace.black@nysed.gov
(518) 473-7505

**September 21, 2020** 

#### Suggested citation:

New York State Department of Education (NYSED) (2020). World Languages Needs Assessment Survey Results Report (June-June 2020). By the Office of Bilingual Education and World Languages.

#### Contents

Acknowledgements	4
Overview	5
Executive Summary	5
The Respondents	5
The Results	5
Feedback	6
Analysis & Next Steps	7
Q1: Identify your primary role in world language education. (Select only ONE answer.)	9
Q2: Identify the language(s) that you teach. (Check all that apply.)	10
Q3: Identify the level(s) that you teach. (Check all that apply.)	12
Q4: Identify the region of New York State in which you work.	13
Q5: How many years of experience do you have in education?	14
Q6: Which of the following statements best reflects your current knowledge of the revised standards and comfort level with the shifts they will require? (Select one.)	your 15
Q7: Identify the importance of these professional learning topics in transitioning to revised NYS Standards World Languages.	s for 16
Q8: Identify your preferences for these professional learning delivery formats.	17
Q9: Identify your school year timing preferences for online synchronous professional learning opportuniti	es.18
Q10: Identify the importance of these resources to you in transitioning to revised NYS Standards for World Languages:	d 19
Appendix A - Disaggregated Results for Question 6	20

#### Acknowledgements

The Office of Bilingual Education and World Languages (OBEWL) of the New York State Education Department (NYSED) would like to acknowledge the significant contribution of the World Languages Executive Committee to the creation of this report. This committee consists of the following members:

- Willard Heller, SUNY Geneseo;
- Lori Langer de Ramirez, Ed.D, The Dalton School; and
- o Joanne O'Toole, Ph.D., SUNY Oswego.

OBEWL would also like to acknowledge contributions of the World Language Content Advisory Panel in reviewing this document. The members of this panel include:

- Joan Anderson, East Williston SD (retired);
- o Laura Arpey, NYSED-OBEWL;
- John Carlino, New York State Association of Foreign Language Teachers (NYSAFLT), Northeast Conference on the Teaching of Foreign Languages (NECTFL);
- o Jill Crooker; Pittsford Central Schools (retired);
- Jenny Delfini, New Paltz CSD;
- Maria Fenton, Mid-State Regional Bilingual Education Resource Network (RBERN);
- Francesco Fratto, Herricks Public Schools, New York State Association of World Language Administrators (NYSAWLA);
- Ross Garmil, NYSED-OBEWL;
- Kathleen Gremmler, NYSED-Office of State Assessment (OSA);
- Clarissa Jacobs-Roraback, NYSED-Native American Education;
- Susan Lafond, New York State United Teachers (NYSUT);
- Amanda Landers, Syosset CSD;
- Elaine Margarita, Ed.D., Queens College, CUNY;
- Michael Mitchell, Bethlehem CSD;
- Melissa Montague, NYSED-Office of Curriculum and Instruction;
- Tanya Rosado-Barringer, Mid-State RBERN;
- Jill Schimmel, New York City Department of Education (NYCDOE), Division of Multilingual Learners (DMLL);
- o Elizabeth Slocum, Genesee Valley Educational Partnership (GVEP); and
- o Ron Woo, NYS Language RBERN.

Finally, OBEWL would also like to thank the participants of this survey, who, by identifying their needs and providing their feedback, provide the Department with the essential information to develop a plan that helps schools transition to the revised standards.

#### Overview

The World Languages Needs Assessment Survey Results Report describes feedback from educators across the state on their specific needs as schools plan to transition to a revised set of standards in world languages. The report consists of an Executive Summary followed by each survey question. The Executive Summary contains four sections: the responses, the results, the feedback, and the analysis and next steps moving forward. Each question from the survey is then listed, followed by a graph illustrating the data and/or a table showing the breakdown of responses. A number of questions allowed for additional comments, the most representative of which are reprinted in this report. In Appendix A, the responses to Question #6 (Which of the following statements best reflects your current knowledge of the revised standards and your comfort level with the shifts they will require?) are disaggregated for deeper analysis. Please address any questions regarding this report to Candace Black, <a href="mailto:candace.black@nysed.gov">candace.black@nysed.gov</a>, (518) 473-7505.

#### **Executive Summary**

#### **The Respondents**

The Needs Assessment Survey, consisting of 11 questions, was open from June 15, 2020 to July 15, 2020. A total of 2,096 responses were received. The responses exemplify a representative demographic sampling of our state's world language teachers and administrators: 86% respondents identified as teachers, 9% as department chairs or coordinators, and 4% as administrators. Responses came from teachers of 16 different languages, with Spanish (68%), French (24%), and Italian (10%) representing the top languages. Educators from all levels (elementary school through post-secondary) and all checkpoints (A, B, and C) made their voices heard. Responses were received from all eight regions of the state (Capital-East, Hudson Valley, Long Island, Mid-State, Mid-West, New York City, Northern NY, and West). Finally, survey participation spanned all levels of experience from less than three years to 30 or more years, with the participants having 11-20 years (38%) and 21-30 years (29%) making up more than two-thirds of responses. Respondents' profiles provide valuable information to the Office of Bilingual Education and World Languages (OBEWL) and the World Language Content Advisory Panel (WLCAP) on the constituencies that need to be engaged more extensively.

#### **The Results**

- Teachers with 30+ years of experience were most likely to have at least heard about the standards and the highest percentage of those who are ready to put them into practice and teach others about them.
- The vast majority of respondents considered all of the professional learning topics enumerated in the survey as either "very important" or "important." Particular interest was expressed in topics of "authentic resources," "teaching vocabulary in context," and "cultural contexts for communication."
- The pandemic seems to have made asynchronous (self-paced) and synchronous online professional learning the most highly preferred choices. However, there was also significant support for in-district, local, and regional in-person choices as well when these become possible. Most respondents preferred times for professional learning that were during the school day or after school hours. Weekend and evening options were noted as undesirable by most respondents. Several respondents expressed concerns about Wi-fi availability in their region, a point that will need to be taken into account as professional learning events are designed. A significant number of respondents expressed a desire to be provided language-specific examples.

- There was a strong desire expressed to see sample lesson and unit plans that show what instruction informed by the revised standards might look like at each checkpoint and in multiple languages. Easy-to-follow templates and other resources such as short videos of actual teaching illustrating instructional practices implicit in the revised standards were also requested. Across the board, respondents requested on-demand access to resources. Those responding to the survey indicated a preference for multiple levels of documentation including concise subject briefs as well as detailed explanations.
- Teachers requested the expansion of providing CTLE credit for online and on-demand professional learning.
- Survey responses brought to light the need to emphasize that, while OBEWL will provide guidance on the revised standards and the shifts they entail, curriculum is the purview of each individual district and there is no state-prescribed or "canned" curriculum for world languages. These responses also indicated the need for OBEWL-provided professional learning to build capacity in both curriculum writing (with potential models) and unit sequencing, essentially providing the content of high quality methods courses and curriculum planning. The revised standards represent a unique opportunity for a "reset" in our profession, developing resources and strategies that build educators up and fill in gaps where needed. Ongoing support is essential as schools transition to the new standards. Therefore, opportunities for sustained collaboration, such as curriculum planning groups with regional representation, will be strongly considered.

#### **Feedback**

- Overall, a positive and enthusiastic reaction characterized many of the comments, affirming much of the standards work that has already been completed.
- Several respondents expressed appreciation for the alignment of the revised standards with national standards as well as Advanced Placement and International Baccalaureate themes and topics.
- The results were highly affected by concerns for the impact of COVID-19 on the upcoming school year, both in terms of the quality of instruction for students and in terms of how professional learning on the revised standards and associated shifts in curriculum and pedagogy would be best delivered in the immediate future.
- Uncertainty about the timetable for implementation was evident. Although the timeline has evolved, it
  has always included a transition period from adoption to first implementation of at least two years.
  This uncertainty can largely be assuaged by wider publicizing of the implementation timetable,
  especially once it is finalized after the anticipated adoption of the revised standards by the New York
  State Board of Regents.
- Respondents inquired about how the standards will be assessed. These questions came up many times
  in both the standards revision process and the public comment period. The implementation plan
  articulates how assessment will initially be addressed, and the timetable allows for sufficient time for a
  similarly robust and inclusive approach to design locally-developed assessments aligned to the revised
  standards. Strong support was expressed for the restoration of statewide assessments for Checkpoints
  A and B.
- Many comments reflected a need for a greater level of knowledge (e.g., language requirements for graduation, how the revised standards will look in the classroom) and general support among administrators and guidance counselors. These comments emphasized the importance of engaging

administrators and guidance counselors while helping them understand what "high quality teaching" looks like in the world language classroom and then enlisting their support as advocates for comprehensive programs in our discipline.

- A few teachers spoke of the challenges of being the only teacher of their language in their building.
   Means for creating opportunities for them to connect and share resources and effective practices with colleagues might be considered in implementation and sustainability planning moving forward.
- Some Latin teachers expressed concern about an inclusion of the Interpersonal mode in classical languages. The classical teachers involved in the promulgation of the standards addressed this issue in their deliberations and arrived at a consensus that places primacy on the Interpretive and Presentational modes, along with their own array of themes and topics by checkpoint.
- Other feedback was similar to that which was offered in the public comment period conducted from December 16, 2019 to February 1, 2020. This was thoroughly discussed in the collaborative meetings held in the seven regions across the state as well as within the World Language Leadership Team in early 2020. Additional feedback can be addressed in future outreach efforts by OBEWL, through the World Languages Content Advisory Panel, through turnkey partners, and through professional organizations.

#### **Analysis & Next Steps**

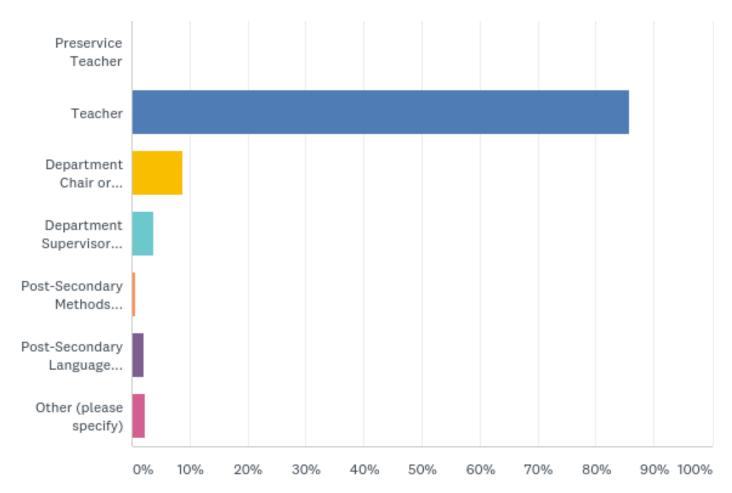
The results of the survey suggest the need for the following:

- to extend the means of communication with and engagement of all stakeholders, especially those
  groups with few to no responses (e.g., teachers of less commonly taught languages [LCTL], preservice
  teachers, non-public school teachers) and to learn from the success of various formal and informal
  networks among specific language groups to quickly disseminate information, for instance, the high
  level of responses from Italian teachers to this survey.
- to communicate updates to the field on a regular basis through monthly OBEWL newsletters, continued outreach to under-represented stakeholder groups, collaboration with professional organizations to capitalize on existing communication networks, and continued dissemination of information at conferences and events. Previously untapped means of communication may be explored, such as the use of social media (e.g., Facebook, Twitter) to reach those who are already using such platforms to connect on issues related to the teaching of world languages.
- to ensure that language used in all communication can be easily interpreted by all stakeholders. Documents and resources will be made accessible and inclusive, and discipline-specific terminology will be defined in glossaries that accompany resources.
- to continue to listen to the voices of educators and assure them that they are being heard at the state level.
- to build and maintain strong connections with world language professional organizations and teacher preparation programs.
- to make the rationale for the proposed revisions to the standards and accompanying shifts explicit and transparent. This was further evidenced in the additional feedback received from the NYSAFLT Summer Institute workshops, which took place in late July and early August.
- to help educators understand the four principal shifts associated with the revised standards within the context of larger theoretical frameworks.
- to prepare teachers to develop and apply consistent understandings of ACTFL proficiency levels and sublevels.

- to publicize an easy-to-understand version of the implementation plan that illustrates how the different steps of helping teachers transition to the revised standards will be rolled out and how the process capitalizes on a rich network of professionals, nationally, statewide, regionally and locally.
- to develop resources that are easy-to-use and concise. The sections of the revised standards guidance will have an executive summary or graphic visualization/infographic followed by an elaborated explanation.
- to provide supporting documentation as well as professional learning on the topic of differentiation in the world language classroom. This can include targeted professional learning for teaching heritage language speakers, in various contexts (urban, suburban, rural), and for special programs including early language learning and dual language immersion programs. The results also suggest a need to adjust how programs such as the New York State Seal of Biliteracy can be differentiated for various languages, including those in category four (e.g., Asian languages, Indigenous languages).
- to offer multiple professional learning series that build capacity over time with repeated, scaffolded, and differentiated opportunities that break larger, complex concepts into digestible and actionable chunks. Topics may include:
  - Teaching 90% in the target language;
  - Interpreting proficiency levels and inter-rater reliability;
  - o Curating and using authentic resources; and
  - Leading a department through the transition to the revised standards.
- to avoid assumptions of prior knowledge, especially as professional learning is delivered. It will be
  important to identify prior knowledge as well as to include pre-objectives with support materials (e.g.,
  glossaries, exemplars, self-assessments) for all workshops. Given the challenge that discipline-wide
  changes entail, it will be equally important to focus on helping schools create an environment where
  educators feel comfortable asking questions, exploring concerns, and experimenting with new
  techniques.
- to expand opportunities for providing Continuing Teacher and Leader Education (CTLE) credits for educators that attend professional learning workshops (in-person, online synchronous, and asynchronous workshops).
- to advise educators on how to develop a vertically-aligned curriculum K-12 through post-secondary and to encourage collaboration among teachers of various levels, buildings, and districts.
- to provide guidance to educators interested in implementing standards-based assessment.
- to show the intersections of the proposed world languages standards with other disciplines, instructional approaches, and existing school practices.

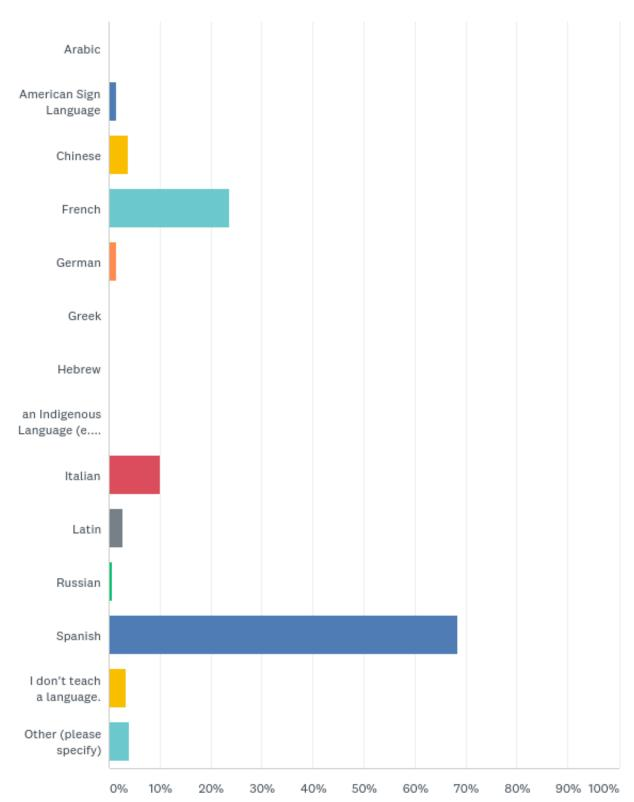
#### Q1: Identify your primary role in world language education. (Select only ONE answer.)

#### N=2,096



ANSWER CHOICES	RESPONSES	
Preservice Teacher	0.29%	6
Teacher	85.88%	1,800
Department Chair or Coordinator (Teacher)	8.78%	184
Department Supervisor (Administrator)	3.72%	78
Post-Secondary Methods Instructor	0.57%	12
Post-Secondary Language Instructor	2.10%	44
Other (please specify)	2.34%	49
Total Respondents: 2,096		

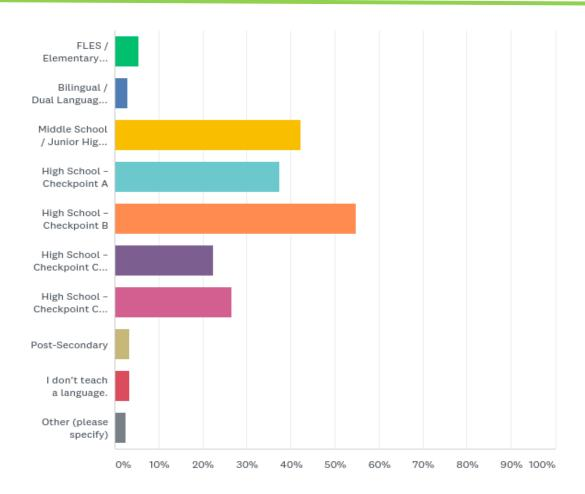




ANSWER CHOICES	RESPONS	ES
Arabic	0.24%	5
American Sign Language	1.43%	30
Chinese	3.82%	80
French	23.57%	494
German	1.53%	32
Greek	0.10%	2
Hebrew	0.00%	0
an Indigenous Language (e.g., Seneca, Tusacarora)	0.19%	4
Italian	10.11%	212
Latin	2.62%	55
Russian	0.57%	12
Spanish	68.37%	1,433
I don't teach a language.	3.44%	72
Other (please specify)	3.96%	83
Total Respondents: 2,096		

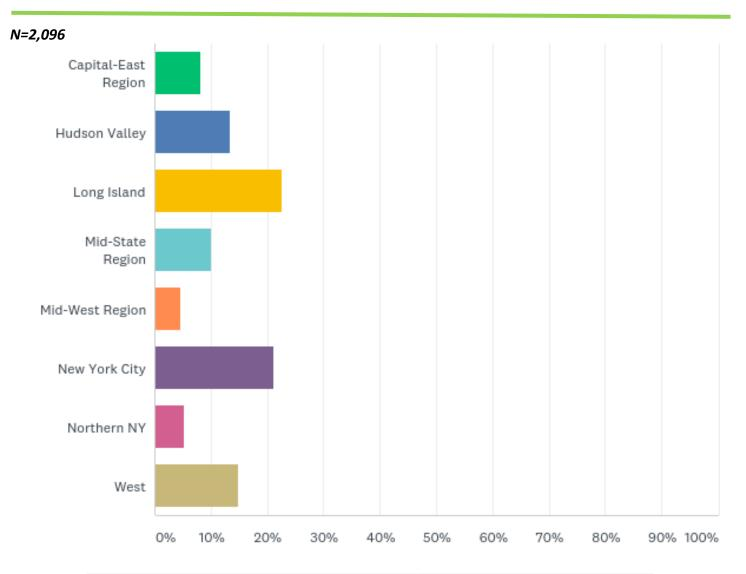
#### Q3: Identify the level(s) that you teach. (Check all that apply.)

#### N=2,096



ANSWER CHOICES	RESPON	SES
FLES / Elementary School – Checkpoint A	5.53%	116
Bilingual / Dual Language Program – Checkpoints A-B	2.91%	61
Middle School / Junior High School - Checkpoint A	42.22%	885
High School – Checkpoint A	37.50%	786
High School – Checkpoint B	54.87%	1,150
High School - Checkpoint C (non-AP, IB, or college courses)	22.47%	471
High School - Checkpoint C (AP, IB, or college courses)	26.62%	558
Post-Secondary	3.34%	70
I don't teach a language.	3.29%	69
Other (please specify)	2.58%	54
Total Respondents: 2,096		

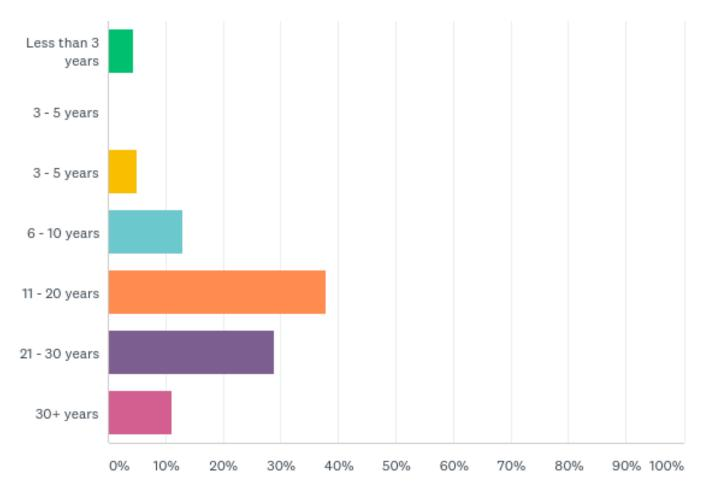
#### Q4: Identify the region of New York State in which you work.



ANSWER CHOICES	RESPONSES
Capital-East Region	<b>8.16</b> % 171
Hudson Valley	<b>13.36</b> % 280
Long Island	<b>22.61%</b> 474
Mid-State Region	9.97% 209
Mid-West Region	4.63% 97
New York City	21.18% 444
Northern NY	<b>5.25</b> % 110
West	14.84% 311
TOTAL	2,096

#### Q5: How many years of experience do you have in education?

#### N=2,096

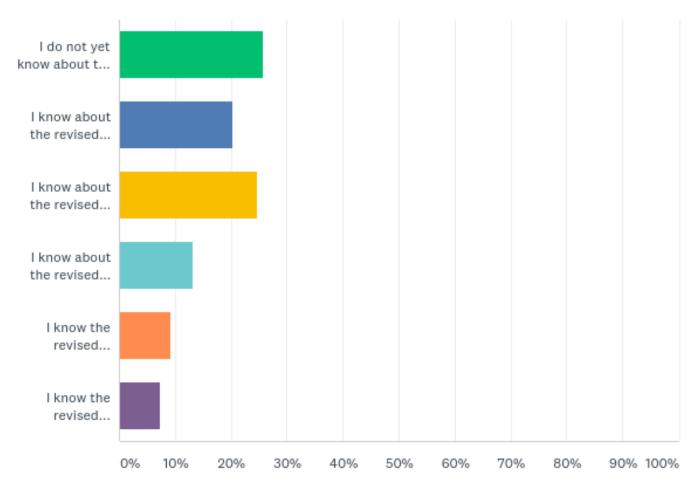


ANSWER CHOICES	RESPONSES
Less than 3 years	<b>4.29</b> % 90
3 - 5 years	0.05%
3 - 5 years	4.96% 104
6 - 10 years	<b>12.93</b> % 271
11 - 20 years	<b>37.83</b> % 793
21 - 30 years	<b>28.91%</b> 606
30+ years	<b>11.02</b> % 231
TOTAL	2,096

### Q6: Which of the following statements best reflects your current knowledge of the revised standards and your comfort level with the shifts they will require? (Select one.)

N=1,893





ANSWER CHOICES	RESPON	ISES
I do not yet know about the revised standards or the shifts they will require.	25.67%	486
I know about the revised standards but not the shifts they will require.	20.23%	383
I know about the revised standards and some of the shifts they will require.	24.62%	466
I know about the revised standards and the shifts they will require.	13.10%	248
I know the revised standards and the shifts they will require and am ready to put them into practice.	9.14%	173
I know the revised standards and shifts they will require, am ready to put them into practice, and could teach others about them.	7.24%	137
TOTAL	1	,893

## Q7: Identify the importance of these professional learning topics in transitioning to revised NYS Standards for World Languages.

#### N=1,893

	5 - VERY IMPORTANT	4 - IMPORTANT	3 - MODERATELY IMPORTANT	2 - SLIGHTLY IMPORTANT	1 - NOT AT ALL IMPORTANT	TOTAL	WEIGHTED AVERAGE
Standards Revisions	<b>48.06%</b> 831	<b>34.18%</b> 591	<b>14.17%</b> 245	<b>2.72%</b> 47	<b>0.87%</b> 15	1,729	4.26
Modes of Communication	<b>59.35%</b> 1,111	<b>31.04%</b> 581	<b>7.69%</b> 144	<b>1.39%</b> 26	<b>0.53%</b>	1,872	4.47
Performance and Proficiency	<b>62.15%</b> 1,166	<b>31.08%</b> 583	<b>5.76%</b> 108	<b>0.75%</b> 14	<b>0.27%</b> 5	1,876	4.54
Can-Do Statements	<b>47.95%</b> 900	<b>31.70%</b> 595	<b>14.28%</b> 268	<b>4.05%</b> 76	<b>2.02%</b> 38	1,877	4.19
Performance Indicators	<b>54.15%</b> 1,017	<b>35.20%</b> 661	<b>9.11%</b> 171	<b>1.22%</b> 23	<b>0.32%</b> 6	1,878	4.42
Themes and Topics	<b>54.20%</b> 1,019	<b>33.56%</b> 631	<b>10.11%</b> 190	<b>1.54%</b> 29	<b>0.59%</b>	1,880	4.39
Unit Planning	<b>52.38%</b> 980	<b>33.46%</b> 626	<b>11.06%</b> 207	<b>2.41%</b> 45	<b>0.69%</b>	1,871	4.34
Authentic Resources	<b>65.33%</b> 1,221	<b>26.11%</b> 488	<b>6.69%</b> 125	<b>1.61%</b> 30	<b>0.27%</b> 5	1,869	4.55
Cultural Contexts for Communication	<b>63.72%</b> 1,198	<b>27.82%</b> 523	<b>7.13%</b> 134	<b>1.12%</b> 21	0.21% 4	1,880	4.54
Teaching Vocabulary in Context	<b>64.40%</b> 1,212	<b>28.75%</b> 541	<b>5.63%</b> 106	<b>1.01%</b> 19	0.21% 4	1,882	4.56
Teaching Grammar in Context	<b>55.27%</b> 1,043	<b>32.70%</b> 617	<b>9.49%</b> 179	<b>2.17%</b> 41	<b>0.37%</b> 7	1,887	4.40
Assessment of Performance and Proficiency	<b>56.01%</b> 1,053	<b>35.16%</b> 661	<b>7.71%</b> 145	<b>0.90%</b> 17	0.21% 4	1,880	4.46
Use of Target Language	<b>69.69%</b> 1,313	<b>24.15%</b> 455	<b>4.83%</b> 91	<b>1.06%</b> 20	<b>0.27%</b> 5	1,884	4.62
Use of Technology in World Language Instruction	<b>47.29%</b> 890	<b>34.01%</b> 640	<b>15.20%</b> 286	<b>2.82%</b> 53	<b>0.69%</b> 13	1,882	4.24
Best Practices for Remote Learning	<b>60.02%</b> 1,132	<b>28.26%</b> 533	<b>9.60%</b> 181	<b>1.38%</b> 26	<b>0.74%</b> 14	1,886	4.45

Q8: Identify your preferences for these professional learning delivery formats.

Note: "Synchronous" events are live, and attendees participate in real-time. "Asynchronous" events are recorded and are available to users for on-demand access.

N=1,893

	5 - HIGHLY PREFERRED	4 - PREFERRED	3 - MODERATELY PREFERRED	2 - SLIGHTLY PREFERRED	1 - NOT AT ALL PREFERRED	TOTAL
Online, synchronous webinar	<b>24.66%</b> 459	<b>25.63%</b> 477	<b>28.86%</b> 537	<b>8.65%</b> 161	<b>12.20%</b> 227	1,861
Online, synchronous study groups	<b>14.46%</b> 268	<b>20.60%</b> 382	<b>30.10%</b> 558	<b>15.53%</b> 288	<b>19.31%</b> 358	1,854
Online, synchronous professional learning communities	<b>18.31%</b> 339	<b>25.99%</b> 481	<b>28.74%</b> 532	<b>13.13%</b> 243	<b>13.83%</b> 256	1,851
Online, asynchronous webinar	<b>35.54%</b> 661	<b>29.73%</b> 553	<b>20.97%</b> 390	<b>7.47%</b> 139	<b>6.29%</b> 117	1,860
Online, asynchronous professional learning communities	<b>25.46%</b> 471	<b>27.35%</b> 506	<b>25.95%</b> 480	11.41% 211	<b>9.84%</b> 182	1,850
Online, self- paced modules	<b>44.11%</b> 823	<b>31.08%</b> 580	<b>15.38%</b> 287	<b>5.04%</b> 94	<b>4.39%</b> 82	1,866
Online, self- paced videos with viewing guides	<b>46.73%</b> 872	<b>28.62%</b> 534	<b>15.81%</b> 295	<b>4.34%</b> 81	<b>4.50%</b> 84	1,866
In-person workshops in district	<b>44.65%</b> 830	<b>23.35%</b> 434	<b>14.74%</b> 274	<b>7.42%</b> 138	<b>9.84%</b> 183	1,859
In-person workshops in region	<b>39.34%</b> 729	<b>21.53%</b> 399	<b>18.24%</b> 338	<b>9.07%</b> 168	<b>11.82%</b> 219	1,853

## Q9: Identify your school year timing preferences for online synchronous professional learning opportunities.

Note: "Synchronous" events are live, and attendees participate in real-time.

#### N=1,893

	5 - HIGHLY PREFERRED	4 - PREFERRED	3 - MODERATELY PREFERRED	2 - SLIGHTLY PREFERRED	1 - NOT AT ALL PREFERRED	TOTAL	WEIGHTED AVERAGE
Weekdays, before school hours	<b>3.02%</b> 54	<b>4.19%</b> 75	<b>6.70%</b> 120	<b>7.09%</b> 127	<b>78.99%</b> 1,414	1,790	1.45
Weekdays, during school hours	<b>24.90</b> % 452	<b>18.46%</b> 335	<b>16.75%</b> 304	<b>11.18%</b> 203	<b>28.71%</b> 521	1,815	3.00
Weekdays, from 3 - 4 p.m.	<b>21.61%</b> 392	<b>24.97%</b> 453	<b>19.63%</b> 356	<b>10.69%</b> 194	<b>23.10%</b> 419	1,814	3.11
Weekdays, from 4 - 5 p.m.	<b>15.56%</b> 281	<b>21.26%</b> 384	<b>17.44%</b> 315	<b>12.46%</b> 225	<b>33.28%</b> 601	1,806	2.73
Weekdays, from 5 - 6 p.m.	<b>8.61%</b> 154	<b>13.19%</b> 236	<b>14.53%</b> 260	<b>13.19%</b> 236	<b>50.48%</b> 903	1,789	2.16
Weekdays, from 7 - 8 p.m.	<b>8.37%</b> 150	<b>10.04%</b> 180	<b>11.27%</b> 202	<b>12.78%</b> 229	<b>57.53%</b> 1,031	1,792	1.99
Saturdays, during the morning	<b>10.49%</b> 190	<b>14.69%</b> 266	<b>14.91%</b> 270	<b>11.32%</b> 205	<b>48.59%</b> 880	1,811	2.27
Saturdays, during the afternoon	<b>6.24%</b> 112	<b>9.75%</b> 175	<b>11.59%</b> 208	<b>10.14%</b> 182	<b>62.26%</b> 1,117	1,794	1.88
Sundays, during the morning	<b>4.74%</b> 85	<b>5.80%</b> 104	<b>7.25%</b> 130	<b>7.97%</b> 143	<b>74.25</b> % 1,332	1,794	1.59
Sundays, during the afternoon	<b>4.16%</b> 74	<b>6.58%</b> 117	<b>6.69%</b> 119	<b>8.21%</b> 146	<b>74.37%</b> 1,323	1,779	1.58

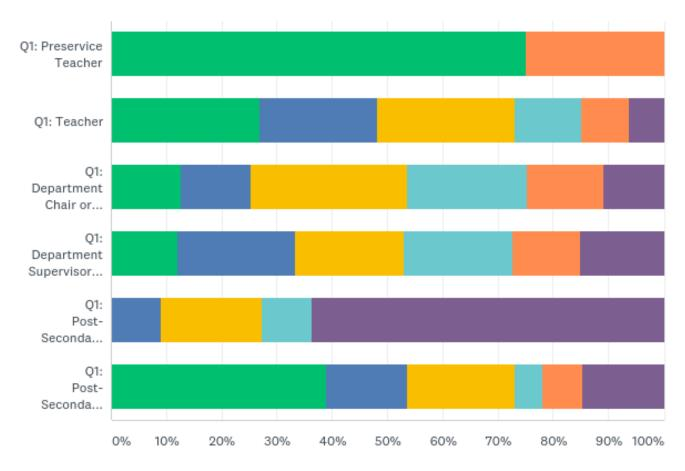
## Q10: Identify the importance of these resources to you in transitioning to revised NYS Standards for World Languages:

#### N=1,893

	5 - VERY IMPORTANT	4 - IMPORTANT	3 - MODERATELY IMPORTANT	2 - SLIGHTLY IMPORTANT	1 - NOT AT ALL IMPORTANT	TOTAL	WEIGHTED AVERAGE
Guidance documents for teachers (e.g., FAQs, infographics)	<b>71.95%</b> 1,352	<b>21.02%</b> 395	<b>5.11%</b> 96	<b>1.54%</b> 29	<b>0.37%</b> 7	1,879	4.63
Informational documents for students	<b>39.71%</b> 743	<b>31.37%</b> 587	<b>18.60%</b> 348	<b>7.54%</b> 141	<b>2.78%</b> 52	1,871	3.98
Informational documents for administrators	<b>50.19%</b> 939	<b>30.46%</b> 570	<b>13.68%</b> 256	<b>4.01%</b> 75	<b>1.66%</b> 31	1,871	4.24
Informational documents for parents	<b>32.74%</b> 612	<b>32.85%</b> 614	<b>22.63%</b> 423	<b>8.83%</b> 165	<b>2.94%</b> 55	1,869	3.84
Instructional resources (e.g., templates and exemplars)	<b>78.39%</b> 1,476	<b>17.58%</b> 331	<b>3.13%</b> 59	<b>0.69%</b> 13	0.21%	1,883	4.73
Streaming content (e.g., videos, webinettes)	<b>61.98%</b> 1,167	<b>27.51%</b> 518	<b>8.66%</b> 163	<b>1.49%</b> 28	<b>0.37%</b> 7	1,883	4.49
Links to relevant online resources	<b>71.43%</b> 1,345	<b>22.15%</b> 417	<b>5.58%</b> 105	<b>0.48%</b> 9	<b>0.37%</b> 7	1,883	4.64
Reference lists of relevant texts	<b>59.26%</b> 1,114	<b>26.70%</b> 502	<b>10.37%</b> 195	<b>3.03%</b> 57	<b>0.64%</b> 12	1,880	4.41
Turnkey training materials	<b>58.12%</b> 1,088	<b>29.54%</b> 553	<b>9.24%</b> 173	<b>1.98%</b> 37	<b>1.12%</b> 21	1,872	4.42

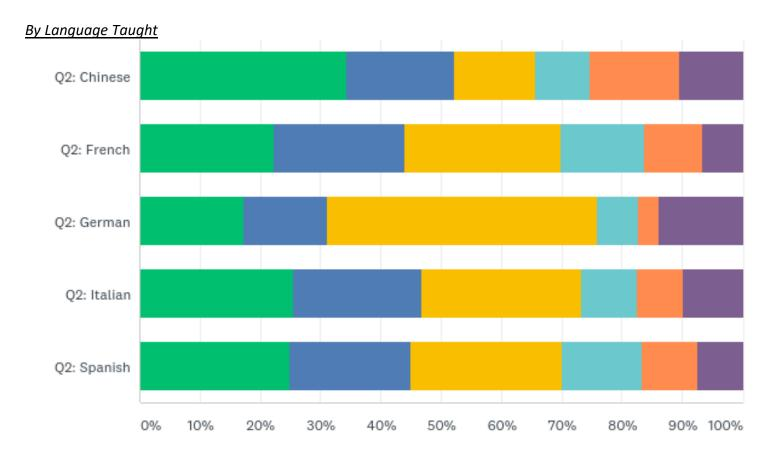
Which of the following statements best reflects your current knowledge of the revised standards and your comfort level with the shifts they will require? (Select one.)

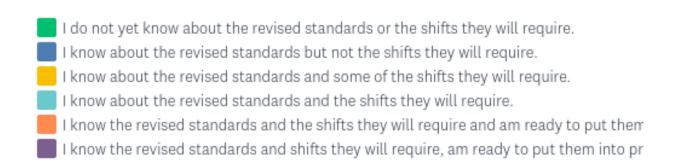
#### By Role



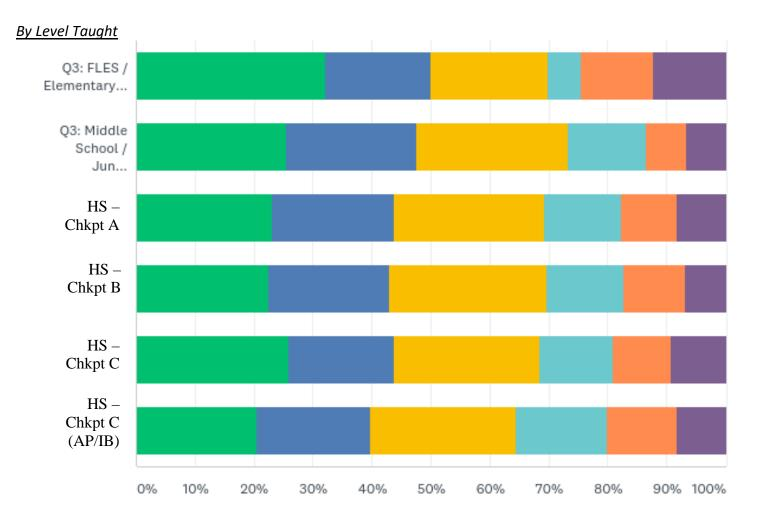
- I do not yet know about the revised standards or the shifts they will require.
- I know about the revised standards but not the shifts they will require.
- I know about the revised standards and some of the shifts they will require.
  - I know about the revised standards and the shifts they will require.
- I know the revised standards and the shifts they will require and am ready to put them
- I know the revised standards and shifts they will require, am ready to put them into pr

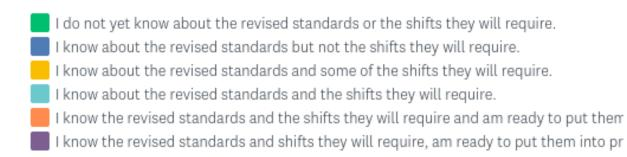
	I DO NOT YET KNOW ABOUT THE REVISED STANDARDS OR THE SHIFTS THEY WILL REQUIRE.	I KNOW ABOUT THE REVISED STANDARDS BUT NOT THE SHIFTS THEY WILL REQUIRE.	I KNOW ABOUT THE REVISED STANDARDS AND SOME OF THE SHIFTS THEY WILL REQUIRE.	I KNOW ABOUT THE REVISED STANDARDS AND THE SHIFTS THEY WILL REQUIRE.	I KNOW THE REVISED STANDARDS AND THE SHIFTS THEY WILL REQUIRE AND AM READY TO PUT THEM INTO PRACTICE.	I KNOW THE REVISED STANDARDS AND SHIFTS THEY WILL REQUIRE, AM READY TO PUT THEM INTO PRACTICE, AND COULD TEACH OTHERS ABOUT THEM.	TOTAL
Q1: Preservice Teacher	<b>75.00%</b> 3	<b>0.00%</b>	<b>0.00%</b>	<b>0.00%</b>	<b>25.00%</b>	<b>0.00%</b> 0	0.22% 4
Q1: Teacher	<b>26.98%</b> 440	<b>21.15%</b> 345	<b>24.89%</b> 406	<b>12.08%</b> 197	<b>8.71%</b> 142	<b>6.19%</b> 101	<b>87.92%</b> 1,631
Q1: Department Chair or Coordinator (Teacher)	<b>12.65%</b> 21	<b>12.65%</b> 21	<b>28.31%</b> 47	<b>21.69%</b> 36	<b>13.86%</b> 23	<b>10.84%</b> 18	<b>8.95%</b> 166
Q1: Department Supervisor (Administrator)	<b>12.12%</b> 8	<b>21.21%</b> 14	<b>19.70%</b> 13	<b>19.70%</b> 13	<b>12.12%</b> 8	<b>15.15%</b> 10	<b>3.56%</b> 66
Q1: Post- Secondary Methods Instructor	0.00%	9.09% 1	<b>18.18%</b> 2	9.09% 1	0.00%	<b>63.64%</b> 7	0.59% 11
Q1: Post- Secondary Language Instructor	<b>39.02%</b> 16	<b>14.63%</b> 6	<b>19.51%</b> 8	<b>4.88%</b> 2	<b>7.32%</b> 3	<b>14.63%</b> 6	<b>2.21%</b> 41
Total Respondents	476	378	459	239	171	132	1,855





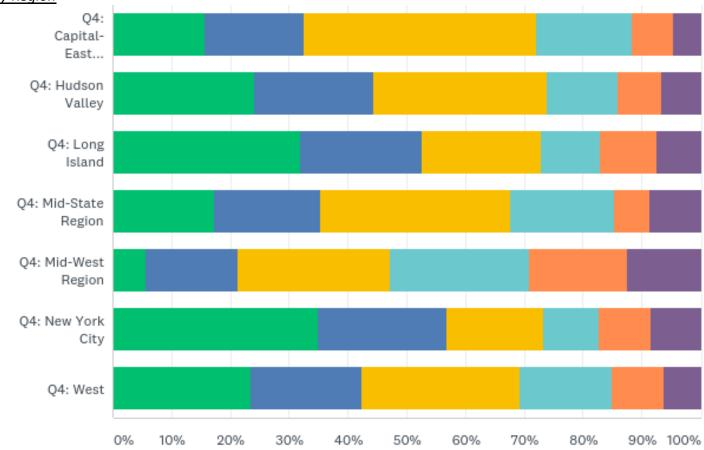
	I DO NOT YET KNOW ABOUT THE REVISED STANDARDS OR THE SHIFTS THEY WILL REQUIRE.	I KNOW ABOUT THE REVISED STANDARDS BUT NOT THE SHIFTS THEY WILL REQUIRE.	I KNOW ABOUT THE REVISED STANDARDS AND SOME OF THE SHIFTS THEY WILL REQUIRE.	I KNOW ABOUT THE REVISED STANDARDS AND THE SHIFTS THEY WILL REQUIRE.	I KNOW THE REVISED STANDARDS AND THE SHIFTS THEY WILL REQUIRE AND AM READY TO PUT THEM INTO PRACTICE.	I KNOW THE REVISED STANDARDS AND SHIFTS THEY WILL REQUIRE, AM READY TO PUT THEM INTO PRACTICE, AND COULD TEACH OTHERS ABOUT THEM.	TOTAL
Q2: Chinese	<b>34.33%</b> 23	<b>17.91%</b> 12	<b>13.43%</b> 9	<b>8.96%</b> 6	<b>14.93%</b> 10	<b>10.45%</b> 7	<b>3.88%</b> 67
Q2: French	<b>22.22%</b> 102	<b>21.79%</b> 100	<b>25.93%</b> 119	<b>13.73%</b> 63	<b>9.80%</b> 45	<b>6.54%</b> 30	<b>26.55%</b> 459
Q2: German	<b>17.24%</b> 5	13.79% 4	<b>44.83%</b> 13	<b>6.90%</b> 2	<b>3.45%</b>	13.79% 4	1.68% 29
Q2: Italian	<b>25.54%</b> 47	<b>21.20%</b> 39	<b>26.63%</b> 49	<b>9.24%</b> 17	<b>7.61%</b>	<b>9.78%</b> 18	10.64% 184
Q2: Spanish	<b>24.88%</b> 324	<b>20.05%</b> 261	<b>25.12%</b> 327	<b>13.36%</b> 174	<b>9.14%</b> 119	<b>7.45%</b> 97	<b>75.30%</b> 1,302
Total Respondents	434	354	440	221	157	123	1,729





	I DO NOT YET KNOW ABOUT THE REVISED STANDARDS OR THE SHIFTS THEY WILL REQUIRE.	I KNOW ABOUT THE REVISED STANDARDS BUT NOT THE SHIFTS THEY WILL REQUIRE.	I KNOW ABOUT THE REVISED STANDARDS AND SOME OF THE SHIFTS THEY WILL REQUIRE.	I KNOW ABOUT THE REVISED STANDARDS AND THE SHIFTS THEY WILL REQUIRE.	I KNOW THE REVISED STANDARDS AND THE SHIFTS THEY WILL REQUIRE AND AM READY TO PUT THEM INTO PRACTICE.	I KNOW THE REVISED STANDARDS AND SHIFTS THEY WILL REQUIRE, AM READY TO PUT THEM INTO PRACTICE, AND COULD TEACH OTHERS ABOUT THEM.	TOTAL
Q3: FLES / Elementary School – Checkpoint A	<b>32.08%</b> 34	<b>17.92%</b> 19	<b>19.81%</b> 21	<b>5.66%</b> 6	<b>12.26%</b> 13	<b>12.26%</b> 13	<b>5.98%</b> 106
Q3: Middle School / Junior High School - Checkpoint A	<b>25.40%</b> 204	<b>22.17%</b> 178	<b>25.65%</b> 206	<b>13.33%</b> 107	<b>6.85%</b> 55	<b>6.60%</b> 53	<b>45.26%</b> 803
Q3: High School – Checkpoint A	<b>23.10%</b> 164	<b>20.70%</b> 147	<b>25.49%</b> 181	<b>12.96%</b> 92	<b>9.44%</b> 67	<b>8.31%</b> 59	<b>40.02%</b> 710
Q3: High School - Checkpoint B	<b>22.54%</b> 236	<b>20.34%</b> 213	<b>26.74%</b> 280	<b>13.18%</b> 138	<b>10.41%</b> 109	<b>6.78%</b> 71	<b>59.02%</b> 1,047
Q3: High School - Checkpoint C (non-AP, IB, or college courses)	<b>25.98%</b> 113	<b>17.70%</b> 77	<b>24.83%</b> 108	<b>12.41%</b> 54	<b>9.89%</b> 43	<b>9.20%</b> 40	<b>24.52%</b> 435
Q3: High School – Checkpoint C (AP, IB, or college courses)	<b>20.39</b> % 104	<b>19.41%</b> 99	<b>24.71%</b> 126	<b>15.49%</b> 79	<b>11.76%</b> 60	<b>8.24%</b> 42	<b>28.75%</b> 510
Total Respondents	449	362	447	234	162	120	1,774

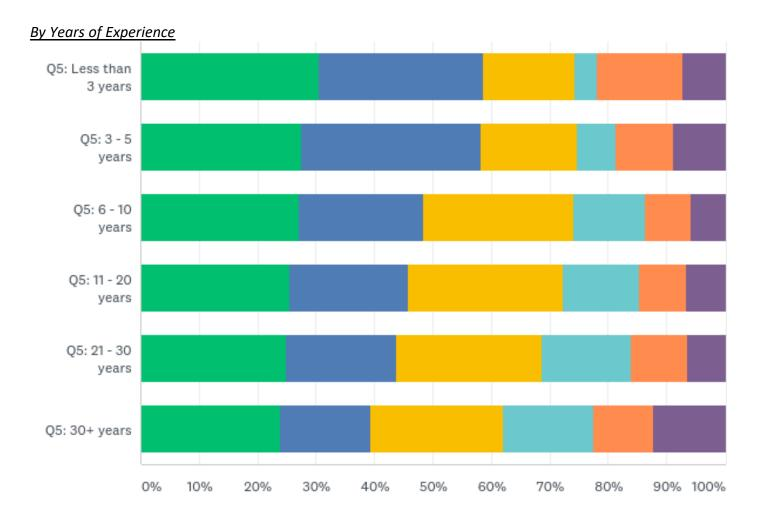


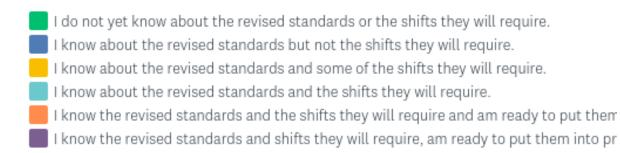




- I know about the revised standards but not the shifts they will require.
- I know about the revised standards and some of the shifts they will require.
- I know about the revised standards and the shifts they will require.
- 📕 I know the revised standards and the shifts they will require and am ready to put them
- 🔳 I know the revised standards and shifts they will require, am ready to put them into pr

	I DO NOT YET KNOW ABOUT THE REVISED STANDARDS OR THE SHIFTS THEY WILL REQUIRE.	I KNOW ABOUT THE REVISED STANDARDS BUT NOT THE SHIFTS THEY WILL REQUIRE.	I KNOW ABOUT THE REVISED STANDARDS AND SOME OF THE SHIFTS THEY WILL REQUIRE.	I KNOW ABOUT THE REVISED STANDARDS AND THE SHIFTS THEY WILL REQUIRE.	I KNOW THE REVISED STANDARDS AND THE SHIFTS THEY WILL REQUIRE AND AM READY TO PUT THEM INTO PRACTICE.	I KNOW THE REVISED STANDARDS AND SHIFTS THEY WILL REQUIRE, AM READY TO PUT THEM INTO PRACTICE, AND COULD TEACH OTHERS ABOUT THEM.	TOTAL
Q4: Capital- East Region	<b>15.58%</b> 24	<b>16.88%</b> 26	<b>39.61%</b> 61	<b>16.23%</b> 25	<b>7.14%</b>	<b>4.55%</b> 7	<b>8.58%</b> 154
Q4: Hudson Valley	<b>24.12%</b> 62	<b>20.23%</b> 52	<b>29.57%</b> 76	<b>12.06%</b> 31	<b>7.39%</b> 19	<b>6.61%</b> 17	<b>14.33%</b> 257
Q4: Long Island	<b>31.97%</b> 133	<b>20.67%</b> 86	<b>20.19%</b> 84	<b>10.10%</b> 42	<b>9.62%</b> 40	<b>7.45%</b> 31	<b>23.19%</b> 416
Q4: Mid- State Region	<b>17.17%</b> 34	<b>18.18%</b> 36	<b>32.32%</b> 64	<b>17.68%</b> 35	<b>6.06%</b>	<b>8.59%</b> 17	11.04% 198
Q4: Mid- West Region	<b>5.62%</b> 5	<b>15.73%</b>	<b>25.84%</b> 23	<b>23.60%</b> 21	<b>16.85%</b> 15	12.36% 11	<b>4.96%</b> 89
Q4: New York City	<b>34.88%</b> 135	<b>21.96%</b> 85	<b>16.54%</b> 64	<b>9.30%</b> 36	<b>8.79%</b> 34	<b>8.53%</b> 33	<b>21.57%</b> 387
Q4: West	<b>23.55%</b> 69	<b>18.77%</b> 55	<b>26.96%</b> 79	<b>15.70%</b> 46	<b>8.87%</b> 26	<b>6.14%</b>	<b>16.33%</b> 293
Total Respondents	462	354	451	236	157	134	1,794





	I DO NOT YET KNOW ABOUT THE REVISED STANDARDS OR THE SHIFTS THEY WILL REQUIRE.	I KNOW ABOUT THE REVISED STANDARDS BUT NOT THE SHIFTS THEY WILL REQUIRE.	I KNOW ABOUT THE REVISED STANDARDS AND SOME OF THE SHIFTS THEY WILL REQUIRE.	I KNOW ABOUT THE REVISED STANDARDS AND THE SHIFTS THEY WILL REQUIRE.	I KNOW THE REVISED STANDARDS AND THE SHIFTS THEY WILL REQUIRE AND AM READY TO PUT THEM INTO PRACTICE.	I KNOW THE REVISED STANDARDS AND SHIFTS THEY WILL REQUIRE, AM READY TO PUT THEM INTO PRACTICE, AND COULD TEACH OTHERS ABOUT THEM.	TOTAL
Q5: Less	<b>30.49%</b>	<b>28.05%</b>	<b>15.85%</b>	<b>3.66%</b>	<b>14.63%</b>	<b>7.32%</b> 6	<b>4.33%</b>
than 3 years	25	23	13	3	12		82
Q5: 3 - 5	<b>27.47%</b>	<b>30.77%</b>	<b>16.48%</b>	<b>6.59%</b>	<b>9.89%</b>	<b>8.79%</b>	<b>4.81%</b>
years	25	28	15	6	9	8	91
Q5: 6 - 10 years	<b>27.08%</b> 65	<b>21.25%</b> 51	<b>25.83%</b> 62	<b>12.08%</b> 29	<b>7.92%</b> 19	<b>5.83%</b>	<b>12.68%</b> 240
Q5: 11 - 20	<b>25.53%</b>	<b>20.20%</b>	<b>26.51%</b>	<b>13.04%</b>	<b>8.13%</b>	<b>6.59%</b>	<b>37.67%</b> 713
years	182	144	189	93	58	47	
Q5: 21 - 30	<b>24.91%</b>	<b>18.77%</b>	<b>25.09%</b>	<b>15.16%</b>	<b>9.57%</b>	<b>6.50%</b>	<b>29.27%</b> 554
years	138	104	139	84	53	36	
Q5: 30+ years	<b>23.94%</b> 51	<b>15.49%</b> 33	<b>22.54%</b> 48	<b>15.49%</b> 33	<b>10.33%</b> 22	<b>12.21%</b> 26	<b>11.25%</b> 213
Total Respondents	486	383	466	248	173	137	1,893