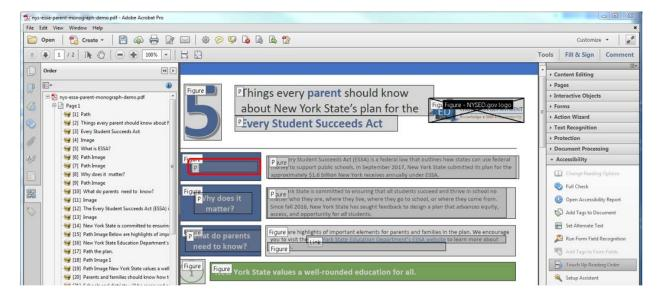
## Fixing Disappearing Text when Using the Touch Up Reading Order Tool

Sometimes text will seem to disappear after an item has been moved in the reading order after using the Touch Up Reading Order (TURO) tool. For example, the paragraph that reads "What is ESSA?" was moved up in this example and the text "disappears."

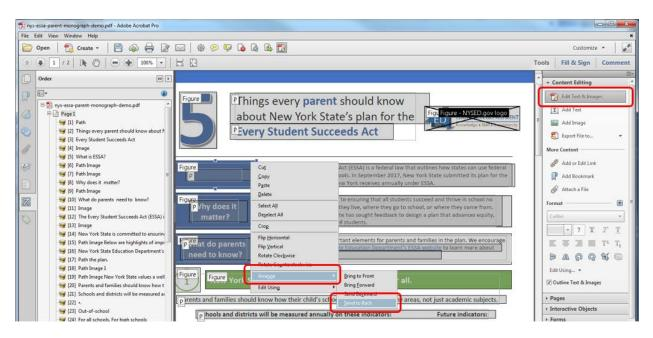
## Before Screenshot:

7 nys-essa-parent-monograph-demo.pdf - Adobe Acrobat Pro		
File Edit View Window Help *		
🗁 Open   🔁 Create -   💾 🖗 🖶 🎯 🖂   🏟 🦻 🕼 🖕 😰 Customize -   🛃		
1 / 2   Ik	La 🖪 To	ols Fill & Sign Comment
Order (4)		► Content Editing
Things every parent should know about h So [1] Path So [2] Things every parent should know about h So [3] Every Student Succeeds Act So [4] Image [5] Path Image	PThings every parent should know about New York State's plan for the Ptvery Student Succeeds Act	Pages Interactive Objects Forms Action Wizard Text Recognition Protection Document Processina
(i) What is 15541 (7) Path Image (8) Why does it matter? (9) Path Image (10) What do parents need to know? (11) Image (12) The Every Student Succeeds Act (ESSA) i (12) Image (12) The Every Student succeeds Act (ESSA) i (12) Image (12) The Every Student succeeds Act (ESSA) i (12) Image	Figure   Figure	A Accessibility Change Reading Options Change Reading Options Pail Check Open Accessibility Report Ad Tags to Document Set Alternate Text Ad Tags to Form Field Recognition Ad Tags to Form Fields Ouch Up Reading Order Setup Assistant

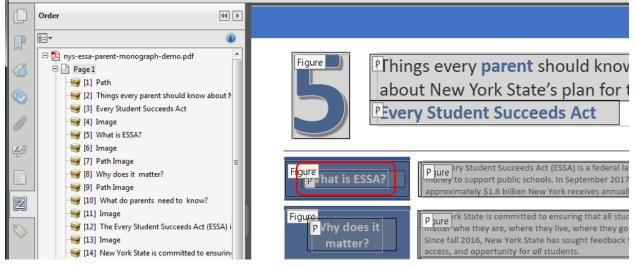
After screenshot – after moving paragraph up in the reading order:



To get the text to reappear rearrange the graphic elements by moving them back behind the text. To do this, select Content Editing > Edit Text Images > click on the graphic element > Arrange > Send to Back:



After sending the graphic element back, the text reappears:



If this does not work, try selecting the text content and "Bring to Front" or click on other graphic elements and move them back as there may be more than one layer.