

# NYS Grades 4-8 Teacher Growth Scores: From MGP to HEDI Ratings and Scores 2022-23

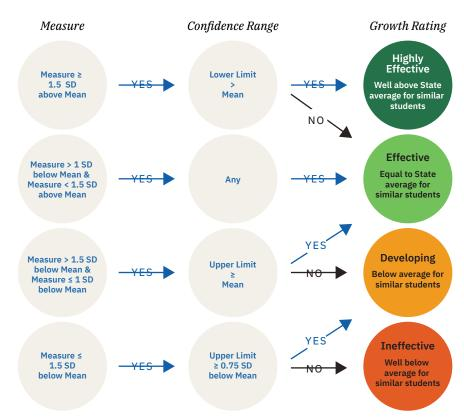
PREPARED FOR THE NEW YORK STATE EDUCATION DEPARTMENT BY EDUCATION ANALYTICS, INC. LAST UPDATED: NOVEMBER 2023

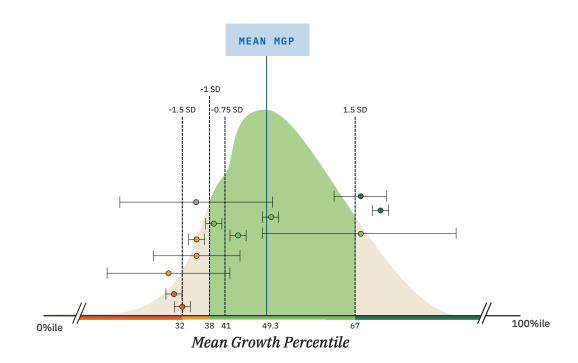
## How is MGP Classified into 3012-d Growth Rating for Teachers of Grades 4-8 in 2022-23?

To determine HEDI (i.e., Highly Effective, Effective, Developing, and Ineffective) ratings and scores, the MGPs for all teachers statewide are compared.

The HEDI rating is determined in two steps: 1. Determine where the teacher's MGP lies compared to all other teacher MGPs in the State, and 2. Use the confidence interval of each teacher's MGP to determine their overall growth rating. This two-step process is done because, as with all statistical calculations, there is some uncertainty associated with the SGP estimates. Although the reported MGP is the best estimate for any teacher, MGPs are also reported with an upper limit and a lower limit that represent the range of scores, or confidence interval, wherein an educator's true MGP lies 95 percent of the time. The width of the confidence interval is affected by such factors as the number of students included in generating the score, the spread of student scores, and the characteristics of tests students take. **Figures 1 and 2** show how MGPs are assigned to HEDI ratings in this two-step process.

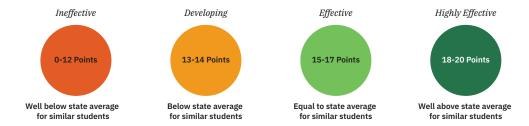
#### FIGURE 1. HEDI CLASSIFICATION FLOWCHART





 $\mid \ominus \mid$  = The confidence interval for a teacher's MGP

 $SD = Standard\ Deviation$ 





## How are 3012-d Growth Score Points for Teachers Assigned in 2022-23?

### — FIGURE 3. 2022-23 HEDI POINT CLASSIFICATION

	HEDI Points	Min MGP	Max MGP	
Ineffective Well Below Average For Similar Students (0-12 Points)	0	8	19	
	1	20	21	
	2	22	22	
	3	23	23	
	4	24	24	
	5	25	25	
	6	26	26	
	7	27	27	
	8	28	28	
	9	29	29	
	10	30	30	
	11	31	31	
	12	32	32	
Developing Below Average For Similar Students (13-14 Points)	13	26	34	Point value of 13 includes principals with MGPs in the ineffective category but
	14	35	38	confidence ranges that extend higher than 0.75 standard deviations below the state
Effective Equal To State Average For Similar Students (15-17 Points)	15	33	46	average
	16	47	53	Point value of 15 includes schools with MGPs in the Developing category but
	17	54	67	confidence ranges above state average
Highly Effective Well Above State Average For Similar Students (18-20 Points)	18	67	68	Point value of 17 includes schools with MGPs in the Highly Effective category but
	19	69	72	confidence ranges below state average
	20	73	98	

## **Disclaimer**

If there are any discrepancies between the language in these materials and the Statute, Regulations, or APPR Guidance, the Statute, Regulations, or APPR Guidance prevail.