

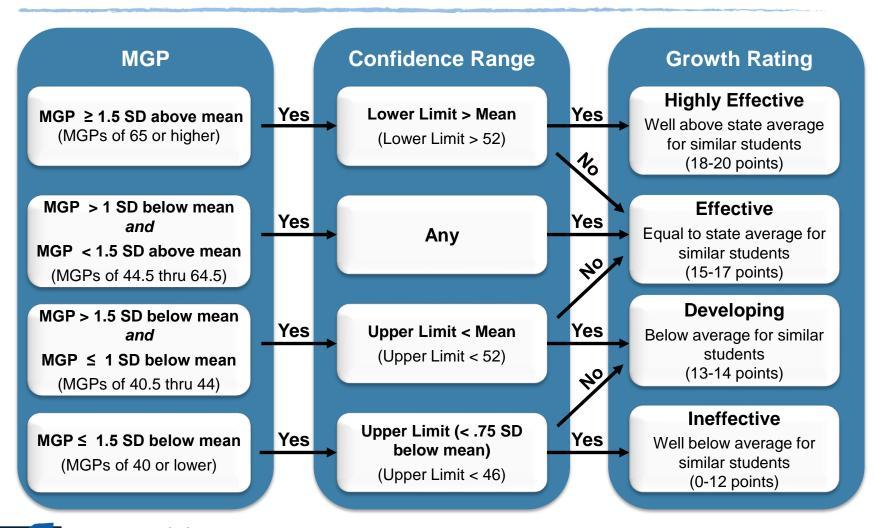
NYS Grades 9-12 School Growth Scores: From MGP and GRE to HEDI Ratings and Scores 2017-18

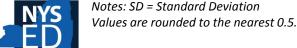
October 2018

Disclaimer

If there are any discrepancies between the language in these materials and the Statute, Regulations, or APPR Guidance, the Statute, Regulations, or APPR Guidance prevail.

How is MGP Classified into 3012-d Growth Rating for Schools of Grades 9-12 in 2017-18?





How are 3012-d Growth Score Points for Schools of Grades 9-12 Assigned Based on MGPs in 2017-18?

Ineffective

Well below average for similar students (0-12 points)

Developing

Below average for similar students (13-14 points)

Effective

Equal to state average for similar students (15-17 points)

Highly Effective

Well above state average for similar students (18-20 points)

HEDI Points	Min MGP	Max MGP
0	15.0	27.0
1	29.0	30.5
2	31.0	31.0
3	31.5	33.0
4	33.5	34.0
5	34.5	34.5
6	35.0	36.5
7	37.0	37.5
8	38.0	38.0
9	38.5	38.5
10	39.0	39.0
11	39.5	39.5
12	40.0	40.0
13	31.5	41.5
14	42.0	44.0
15	42.0	50.5
16	51.0	56.0
17	56.5	68.0
18	65.0	66.0
19	66.5	69.0
20	69.5	78.0

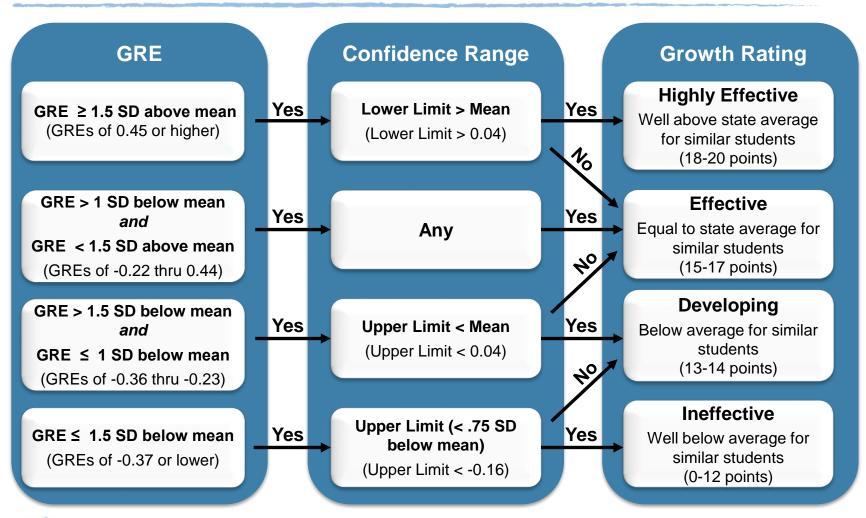
Point value of 13 includes schools with MGPs in the Ineffective category but confidence ranges of 46 or above

Point value of 15 includes schools with MGPs in the Developing category but confidence ranges above state average

Point value of 17 includes schools with MGPs in the Highly Effective category but confidence ranges below state average



How is GRE Classified into 3012-d Growth Rating for Schools of Grades 9-12 in 2017-18?





Notes: SD = Standard Deviation
Values are rounded to the nearest hundredth decimal place.

How are 3012-d Growth Score Points for Schools of Grades 9-12 Assigned Based on GREs in 2017-18?

Ineffective

Well below average for similar students (0-12 points)

Developing

Below average for similar students (13-14 points)

Effective

Equal to state average for similar students (15-17 points)

Highly Effective

Well above state average for similar students (18-20 points)

HEDI Points	Min GRE	Max GRE
0	-1.42	-1.35
1	-1.33	-1.26
2	-1.20	-1.13
3	-1.12	-1.06
4	-1.05	-1.01
5	-0.99	-0.97
6	-0.96	-0.89
7	-0.80	-0.70
8	-0.67	-0.57
9	-0.56	-0.50
10	-0.47	-0.45
11	-0.44	-0.40
12	-0.39	-0.37
13	-0.39	-0.28
14	-0.27	-0.23
15	-0.28	0.01
16	0.02	0.16
17	0.17	0.44
18	0.45	0.47
19	0.48	0.52
20	0.53	0.75

Point value of 13 includes schools with GREs in the Ineffective category but confidence ranges of -0.16 or above

Point value of 15 includes schools with GREs in the Developing category but confidence ranges above state average

Point value of 17 includes schools with GREs in the Highly Effective category but confidence ranges below state average

