# **Application: Roosevelt Children's Academy CS**

Jen Pasek - jen@pasekconsulting.com 2020-2021 Annual Report

# **Entry 1 School Info and Cover Page**

Completed Nov 1 2021

#### **Instructions**

#### **Required of ALL Charter Schools**

Each Annual Report begins with a completed School Information and Cover Page. The information is collected in a survey format within Annual Report portal. When entering information in the portal, some of the following items may not appear, depending on your authorizer and/or your responses to related items.

# **Entry 1 School Information and Cover Page**

(New schools that were not open for instruction for the 2020-2021 school year are not required to complete or submit an annual report this year).

Please be advised that you will need to complete this cover page (including signatures) <u>before</u> all of the other tasks assigned to you by your school's authorizer are visible on your task page. While completing this cover page task, please ensure that you select the correct authorizer (as of June 30, 2021) or you may not be assigned the correct tasks.

# **BASIC INFORMATION**

#### a. SCHOOL NAME

(Select name from the drop down menu)

ROOSEVELT CHILDREN'S ACADEMY CHARTER SCHOOL 280208860024

RCA
b. CHARTER AUTHORIZER (As of June 30th, 2021)
Please select the correct authorizer as of June 30, 2021 or you may not be assigned the correct tasks.
SUNY BOARD OF TRUSTEES
c. DISTRICT / CSD OF LOCATION
ROOSEVELT UFSD
d. DATE OF INITIAL CHARTER
5/2000
e. DATE FIRST OPENED FOR INSTRUCTION
9/2000
h. SCHOOL WEB ADDRESS (URL)
http://www.rcacs.org/

a1. Popular School Name

i. TOTAL MAX APPROVED ENROLLMENT FOR THE 2020-2021 SCHOOL YEAR (exclude Pre-K					
program enrollment)					
800					
j. TOTAL STUDENT ENROLLMENT ON JUNE 30, 20	21 (exclude Pre-K program enrollment)				
(No response)					
k. GRADES SERVED IN SCHOOL YEAR 2020-2021	(exclude Pre-K program students)				
Check all that apply					
Grades Served	K, 1, 2, 3, 4, 5, 6, 7, 8				
I1. DOES THE SCHOOL CONTRACT WITH A CHARTORGANIZATION?	TER OR EDUCATIONAL MANAGEMENT				
No					
FACILITIES INFORMATION					
m. FACILITIES					
Will the school maintain or operate multiple sites in 2	021-2022?				
	Yes, 3 sites				

# School Site 1 (Primary)

#### m1. SCHOOL SITES

Please provide information on Site 1 for the upcoming school year.

	Physical Address	Phone Number	District/CSD	Grades to be Served at Site for coming year (K-5, 6-9, etc.)	Receives Rental Assistance for Which Grades (If yes, enter the appropriate grades. If no, enter No).
Site 1	105 Pleasant Avenue Roosevelt, NY 11575	516-867-6202	Roosevelt	K-3	No

# m1a. Please provide the contact information for Site 1.

	Name	Work Phone	Alternate Phone	Email Address
School Leader	Catherine Jackvony			
Operational Leader	Phil Leconte			
Compliance Contact	Phil Leconte			
Complaint Contact	Phil Leconte			
DASA Coordinator	Michelle McGrath			
Phone Contact for After Hours Emergencies	Phillip Leconte			

# m1b. Is site 1 in public (co-located) space or in private space?

Private Space			

IF LOCATED IN PRIVATE SPACE IN NYC OR IN DISTRICTS OUTSIDE NYC

m1d. Upload a current Certificate of Occupancy (COO) and the annual Fire Inspection Report

for school site 1 if located in private space in NYC or located outside of NYC.

Certificate of Occupancy and Fire Inspection. Provide a copy of a current and non-expired

certificate of occupancy (if outside NYC or in private space in NYC). For schools that are not in

district space (NYC co-locations), provide a copy of a current and non-expired certificate of

occupancy, and a copy of the current annual fire inspection results, which should be dated on

or after July 1, 2021.

**Site 1 Certificate of Occupancy (COO)** 

COO1 3082779723-RCACS COO 105 Pleasant Ave and Gym FSLO990.pdf

Filename: COO1 3082779723-RCACS COO 105 Pleasant Ave and Gym FSLO990.pdf Size: 228.9 kB

**Site 1 Fire Inspection Report** 

105 Pleasant Fire 7.12.21.pdf

Filename: 105 Pleasant Fire 7.12.21.pdf Size: 73.0 kB

**School Site 2** 

### m2. SCHOOL SITES

Please provide information on Site 2 for the upcoming school year.

	Physical Address	Phone Number	District/CSD	Grades to be Served at Site for coming year (K-5, 6-9, etc.)	Receives Rental Assistance for Which Grades (If yes, enter the appropriate grades. If no, enter No).
Site 2	200 W. Centennial Avenue Roosevelt, NY 11575	516-867-6202	Roosevelt	4-8	No

# m2a. Please provide the contact information for Site 2.

	Name	Work Phone	Alternate Phone	Email Address
School Leader	Catherine Jackvony			
Operational Leader	Phillip Leconte			
Compliance Contact	Phillip Leconte			
Complaint Contact	Phillip Leconte			
DASA Coordinator	Florence Abanda			
Phone Contact for After Hours Emergencies	Phillip Leconte			

m2b. Is site 2 in public (co-located) space or in private space?

**Private Space** 

#### IF LOCATED IN PRIVATE SPACE IN NYC OR IN DISTRICTS OUTSIDE NYC

m2d. Upload a current Certificate of Occupancy (COO) and the annual Fire Inspection Report for school site 2 if located in private space in NYC or located outside of NYC.

Certificate of Occupancy and Fire Inspection. Provide a copy of a current and non-expired certificate of occupancy (if outside NYC or in private space in NYC). For schools that are not in district space (NYC co-locations), provide a copy of a current and non-expired certificate of occupancy, and a copy of the current annual fire inspection results, which should be dated on or after July 1, 2021.

**Site 2 Certificate of Occupancy (COO)** 

m2dco 3479773326-RCACS COO 200 Cenntenial and Trailers yHPDZAT.pdf

Filename: m2dco 3479773326-RCACS COO 200 Cenntenial and Trailers yHPDZAT.pdf Size: 385.1 kB

#### **Site 2 Fire Inspection Report**

m2dco 3479773326-RCACS COO 200 Cenntenial and Trailers yHPDZAT.pdf

Filename: m2dco 3479773326-RCACS COO 200 Cenntenial and Trailers yHPDZAT.pdf Size: 385.1 kB

**School Site 3** 

#### m3. SCHOOL SITES

Please provide information on site 3 for the upcoming school year.

	Physical Address	Phone Number	District/CSD	Grades to be Served at Site for coming year (K-5, 6-9, etc.)	Receives Rental Assistance for Which Grades (If yes, enter the appropriate grades. If no, enter No).
Site 3	201 Debevoise Avenue Roosevelt, NY 11575	516-867-6202	Roosevelt	Admin	No

# m3a. Please provide the contact information for Site 3.

	Name	Work Phone	Alternate Phone	Email Address
School Leader	Catherine Jackvony			
Operational Leader	Philip Leconte			
Compliance Contact	Philip Leconte			
Complaint Contact	Philip Leconte			
DASA Coordinator	NA			
Phone Contact for After Hours Emergencies	Philip Leconte			

m3b. Is site 3 in public (co-located) space or in private space?

**Private Space** 

#### IF LOCATED IN PRIVATE SPACE IN NYC OR IN DISTRICTS OUTSIDE NYC

m3d. Upload a current Certificate of Occupancy (COO) and the annual Fire Inspection Report for school site 3 if located in private space in NYC or located outside of NYC.

Certificate of Occupancy and Fire Inspection. Provide a copy of a current and non-expired certificate of occupancy (if outside NYC or in private space in NYC). For schools that are not in district space (NYC co-locations), provide a copy of a current and non-expired certificate of occupancy, and a copy of the current annual fire inspection results, which should be dated on or after July 1, 2021.

**Site 3 Certificate of Occupancy (COO)** 

m3dco 3479834646-Cert Occ 201 Debevois.pdf

Filename: m3dco 3479834646-Cert Occ 201 Debevois.pdf Size: 48.2 kB

**Site 3 Fire Inspection Report** 

m2dco 3479773326-RCACS COO 200 Cenntenial and Trailers yHPDZAT.pdf

Filename: m2dco 3479773326-RCACS COO 200 Cenntenial and Trailers yHPDZAT.pdf Size: 385.1 kB

#### **CHARTER REVISIONS DURING THE 2020-2021 SCHOOL YEAR**

n1. Were there any revisions to the school's charter during the 2020-2021 school year? (Please include approved or pending material and non-material charter revisions).

No

o. Has your school's Board of Trustee's approved a budget for the 2020-2021 FY?

Yes

#### **ATTESTATIONS**

p. Individual Primarily Responsible for Submitting the Annual Report.

Name	Jen Pasek
Position	Consultant
Phone/Extension	518-542-9810
Email	jen@pasekconsulting.com

p. Our signatures (Executive Director/School Leader/Head of School and Board President) below attest that our school has reviewed, understands and will comply with the employee clearance and fingerprint requirements as outlined in Entry 10 and found in the <a href="NYSED CSO">NYSED CSO</a> Fingerprint Clearance Oct 2019 Memo. Click YES to agree.

# **Responses Selected:**


Yes

q. Our signatures (Executive Director/School Leader/Head of School and Board President) below attest that all of the information contained herein is truthful and accurate and that this charter school is in compliance with all aspects of its charter, and with all pertinent Federal, State, and local laws, regulations, and rules. We understand that if any information in any part of this report is found to have been deliberately misrepresented, that will constitute grounds for the revocation of our charter. Click YES to agree and then use the mouse on your PC or the stylus on your mobile device to sign your name).


#### **Responses Selected:**

Yes

# Signature, Head of Charter School



### Signature, President of the Board of Trustees



#### **Date**

Nov 1 2021



**Entry 3 Accountability Plan Progress Reports** 

# **Instructions**

# **SUNY-Authorized Charter Schools ONLY**

SUNY-authorized charter schools must download an Accountability Plan Progress Report template at <u>Accountability Plan Progress Report template</u>. After completing, schools must upload the document into the SUNY Epicenter system by **August 16**, **2021**.

PLEASE NOTE: This is a required task, and it is marked optional for administrative purposes only.

#### RCACS 2020-21-APPR K-8 upload

Filename: RCACS 2020 21 APPR K 8 upload.docx Size: 256.9 kB

# **Entry 4 - Audited Financial Statements**

**Incomplete** 

#### **Required of ALL Charter Schools**

**ALL SUNY-authorized charter schools** must upload the financial statements in .pdf format into the SUNY Epicenter system no later than **November 1, 2021.** SUNY CSI will forward to NYSED CSO.

**ALL Regents, NYCDOE, and Buffalo BOE authorized charter schools** must upload final, audited financial statements to the <u>Annual Report Portal</u> no later than **November 1, 2021**. Upload the independent auditor's report, any advisory and/or management letter, and the internal controls report as one submission, combined into a .PDF file, ensuring that security features such as password protection are turned off.

PLEASE NOTE: This is a required task, and it is marked optional for administrative purposes only.

# **Entry 4a - Audited Financial Report Template (SUNY)**

**Incomplete** 

#### **Instructions - SUNY-Authorized Charter Schools ONLY**

SUNY-authorized schools must download the Excel spreadsheet entitled "Audited Financial Report Template" at <a href="http://www.newyorkcharters.org/fiscal/">http://www.newyorkcharters.org/fiscal/</a>. After completing, schools must upload the document into the SUNY Epicenter system by **November 1**.

PLEASE NOTE: This is a required task, and it is marked optional for administrative purposes only.

# **Entry 4c - Additional Financial Documents**

Incomplete Hidden from applicant

<u>Instructions - Regents, NYCDOE and Buffalo BOE authorized schools</u> must upload financial documents in this section **by November 1, 2021**. The items listed below should be uploaded, with an explanation if not applicable or available. For example, a "federal Single Audit was not required because

the school did not expend federal funds of more than the \$750,000 Threshold."

- 1. Advisory and/or Management letter
- 2. Federal Single Audit
- 3. CSP Agreed-Upon Procedure Report
- 4. Evidence of Required Escrow Account for each school[1]
- 5. Corrective Action Plan for Audit Findings and Management Letter Recommendations

11 Note: For BOR schools chartered or renewed after the 2017-2018 school year, the escrow account per school is \$100,000.

PLEASE NOTE: This is a required task, and it is marked optional for administrative purposes only.

# **Entry 4d - Financial Services Contact Information**

Incomplete Hidden from applicant

<u>Instructions:</u> Please enter the contact information for school staff, firms or other entities providing financial services to the education corporation by **November 1, 2021**.

# Form for "Financial Services Contact Information"

#### 1. School Based Fiscal Contact Information

School Based Fiscal	School Based Fiscal	School Based Fiscal
Contact Name	Contact Email	Contact Phone

#### 2. Audit Firm Contact Information

School Audit	School Audit	School Audit	Years Working With
Contact Name	Contact Email	Contact Phone	This Audit Firm

# 3. If applicable, please provide contact information for the school's outsourced financial services firm.

Firm Name	Contact Person	Mailing Address	Email	Phone	Years With

# Entry 5 - Fiscal Year 2021-2022 Budget

Completed Nov 1 2021

<u>Instructions - Regents, NYCDOE, and Buffalo BOE authorized charter schools</u> should upload a copy of the school's FY21 Budget using the 2021-2022 <u>Projected Annual Budget template</u> in the portal or from the Annual Report website **by November 1, 2021**.

The assumptions column should be completed for all revenue and expense items unless the item is self-explanatory. Where applicable, reference the page number or section in the application narrative that indicates the assumption being made. For instance, student enrollment would reference the applicable page number in Section I, C of the application narrative.

<u>Instructions - SUNY authorized charter schools</u> should download the <u>2021-2022 Budget and</u> <u>Quarterly Report Template</u> on the SUNY website or Epicenter and upload the completed template into the portal **by November 1, 2021**.

PLEASE NOTE: This is a required task, and it is marked optional for administrative purposes only.

#### 2021-2022 Annual Budget

Filename: 2021 2022 Annual Budget 5mwRW1J.xlsx Size: 530.7 kB

# **Entry 6 - Board of Trustees Disclosure of Financial Interest Form**

Completed Nov 1 2021

#### Required of ALL Charter Schools by August 2

Each member of the charter school's Board of Trustees who served on a charter school education corporation governing one or more charter schools for any period during the 2020-2021 school year must complete a signed:

- Regents, NYCDOE, and Buffalo BOE Authorized Schools: Disclosure of Financial Interest Form
- SUNY- Authorized Charter Schools: SUNY Trustee Financial Disclosure Form

All completed forms must be collected and uploaded in .PDF format for each individual member. If a trustee is not able or available to complete the form by the deadline, the education corporation is responsible for doing so on behalf of the trustee. (Forms completed from past years will not be accepted).

Trustees serving on an education corporation that governs more than one school are not required to complete a separate disclosure for each school governed by the **education** corporation. In the Disclosure of Financial Interest Form, trustees must disclose information relevant to any of the schools served by the governing education corporation. Note: Docusign is accepted.

#### **To Upload RCA final**

Filename: To Upload RCA final.pdf Size: 1.4 MB

#### denise

Filename: denise.pdf Size: 221.6 kB

#### cheekv2

Filename: cheekv2.pdf Size: 883.2 kB

# **Entry 7 BOT Membership Table**

Completed Nov 1 2021

# **Instructions**

# Required of All charter schools

ALL charter schools or education corporations governing multiple schools must complete the Board of Trustees Membership Table within the online portal. Please be sure to include and identify parents who are members of the Board of Trustees and indicate whether parents are voting or non-voting members.

# **Entry 7 BOT Table**

- 1. SUNY-AUTHORIZED charter schools are required to provide information for VOTING Trustees only.
- 2. REGENTS, NYCDOE, and BUFFALO BOE-AUTHORIZED charter schools are required to provide information for all --VOTING and NON-VOTING-- trustees.

#### 1. 2020-2021 Board Member Information (Enter info for each BOT member)

	Trustee Name	Trustee Email	Position on the	Commit	Voting Member	Number of Terms	Start Date of	End Date of	Board Meeting
		Address	Board	Affiliatio ns	Per By- Laws (Y/N)	Served	Current Term (MM/DD /YYYY)	Current Term (MM/DD /YYYY)	Attende d During 2020- 2021
1	Rev. Reginal d Tuggle		Chair	Educati on, Budget and Finance, Personn el,	Yes	4	07/01/2 019	6/30/20 24	12

			Grievan ce					
2	Denise Washing ton	Vice Chair	Budget and Finance, Personn el, Grievan ce	Yes	3	07/01/2 019	6/30/20 24	11
3	Toni Burden	Secretar y	Grievan ce, Educati on	Yes	2	07/01/2 019	6/30/20 24	12
4	King Cheek	Trustee/ Member	Educati on	Yes	3	07/01/2 019	6/30/20 24	12
5	John SH Chien	Treasure r	Budget and Finance	Yes	1	07/01/2 019	6/30/20 24	12
6	Wanda I. Arroyo Coronel	Trustee/ Member	Personn el	Yes	1	07/01/2 019	6/30/20 24	12
7	Darrell Garner	Trustee/ Member	Budget and Finance, Personn el	Yes	2	07/01/2 019	6/30/20 24	12
8	Tyra Washing ton	Trustee/ Member	Educati on, Grievan ce	Yes	2	07/01/2 019	05/25/2 021	11
9								

#### 1a. Are there more than 9 members of the Board of Trustees?

No

#### 2. INFORMATION ABOUT MEMBERS OF THE BOARD OF TRUSTEES

- 1. SUNY-AUTHORIZED charter schools provide response relative to VOTING Trustees only.
- 2. REGENTS, NYCDOE, and BUFFALO BOE-AUTHORIZED charter schools provide a response relative to all trustees.

a. Total Number of BOT Members on June 30, 2021	7
b.Total Number of Members Added During 2020- 2021	0
c. Total Number of Members who Departed during 2020-2021	1
d.Total Number of members, as set in Bylaws, Resolution or Minutes	8

#### 3. Number of Board meetings held during 2020-2021

12

#### 4. Number of Board meetings scheduled for 2021-2022

12

Thank you.

# **Entry 8 Board Meeting Minutes**

Incomplete Hidden from applicant

**Instructions - Required of Regents, NYCDOE, and Buffalo BOE Authorized Schools ONLY** 

Schools must upload a complete set of monthly board meeting minutes (July 2020-June 2021), which should match the number of meetings held during the 2020-2021 school year, as indicated in the above table. The minutes provided must be the final version approved by the school's Board of Trustees and may be uploaded individually or as one single combined file. Board meeting minutes must be submitted by August 2, 2021.

# **Entry 9 Enrollment & Retention**

**Completed** Nov 3 2021

### Instructions for submitting Enrollment and Retention Efforts

**ALL charter schools must complete this section.** Describe the good faith efforts the charter school has made in 2020-2021 toward meeting targets to attract and retain the enrollment of Students with Disabilities (SWDs), English Language Learners (ELLs), and students who are economically disadvantaged. In addition, describe the school's plans for meeting or making progress toward meeting its enrollment and retention targets in 2021-2022.

# **Entry 9 Enrollment and Retention of Special Populations**

# Instructions for Reporting Enrollment and Retention Strategies

Describe the efforts the charter school has made in 2020-2021 toward meeting targets to attract and retain enrollment of students with disabilities, English language learners, and students who are economically disadvantaged. In addition, describe the school's plans for meeting or making progress toward meeting its enrollment and retention targets in 2021-2022.

#### **Recruitment/Attraction Efforts Toward Meeting Targets**

Describe Recruitment Efforts in 2020-2021	Describe Recruitment Plans in 2021-2022
RCA uses multiple strategies to recruit economically disadvantaged students. We visit over 30 daycares in Hempstead and Uniondale to meet with	

families and share information about our program; we also visit the Hempstead Public Library Family Center. In addition, we conduct outreach at Headstart programs operated by the **Economic Opportunity** Commission (EOC) in Roosevelt, **Economically Disadvantaged** Freeport and Hempstead. The EOC Headstart program is a primary feeder school for RCA kindergarten seats and we have a longstanding relationship with EOC. All school enrollment applications and flyers mention that the school participates in the free and reduced lunch program. In 2020-21, we increased our regional

In the 2020-21 school year, the Board approved the establishment of a Media Group to attract new families by actively promoting RCA on social media. We are continuing to develop this recruitment strategy going forward. In addition, we are continuing with the strategies stated to the left.

headstarts, and visit and provide flyers at Circulo De La
Hispanidad, which is a local organization that serves Spanish-speaking families. Our lottery and registration materials are translated into Spanish. We also have a bilingual staff member who helps answer families' questions and fill out paperwork.

Prior to and during registration,

we host an open house meeting

in Spanish where parents can

curriculum, program benefits,

become familiar with our

area. We provide Spanish flyers

at local daycares, EOC

advertisements to continue reaching prospective students.

To attract more families who speak a language other than English, we offer our advertising materials in Spanish, which is the primary language of families with English language learners in our

**English Language Learners** 

We recognize that our enrollment of ELLs is below the district, however, we have increased the enrollment of ELLs in each of the past five years and we will continue to increase focus on our recruitment practices to ensure further growth in ELLs at RCACS. In the 2021-22 school year, we will hold school-wide informational sessions and events at community cultural centers to attract families who speak other languages. In addition, we are providing a language translator dropdown menu on our website, conducting and services.

Many of our ELL applicants come
to RCA based on word-of-mouth
recommendation. Our ELL

average retention rate for ELLs is consistently near 100%.
All school enrollment applications and flyers mention that the school accommodates students with disabilities, English language learners and participates in the free and reduced lunch program.

Our outreach for families with

satisfaction with the school; our

families have high rates of

outreach to specialized schools and programs, and sending home ENL surveys. Going forward, we will continue implementing these strategies, as well as those listed to the left, to ensure that ELLs are aware of the opportunities available at our school.

Students with Disabilities

students who have special needs includes visiting over 30 daycares in Hempstead and Uniondale where our representative meets with families and hands out flyers. In addition, we visit and leave flyers at headstart programs operated by the Economic Opportunity Commission (EOC) in Roosevelt, Freeport and Hempstead. All school enrollment applications and flyers mention that the school accommodates students with disabilities, English language learners and participates in the free and reduced lunch program. Our intention is to inform the families interested in high quality special education services that RCA welcomes all and will design programming based on the students specific special education needs as outlined in their Individual Education Plan (IEP) or 504 Plan.

In the 2021-22 school year we are continuing to conduct outreach in the community and advertise our special education services to prospective students. We will also continue to develop the media strategy described above to support the recruitment of these students.

In addition, we have attended special education parent/teacher organization's meetings from various surrounding school districts within our catchment area and have presented informational material to parents who wish to learn more about the charter school experience.

### **Retention Efforts Toward Meeting Targets**

	Describe Retention Efforts in 2020-2021	Describe Retention Plans in 2021-2022
	Roosevelt Children's Academy offers all students with the opportunity for early morning drop-off at 7:30 a.m. and an after-school program until 6:30 free of charge, allow the parents of our students to work or attend school knowing that their child is in a safe environment.  We maintain a selection of free uniforms on site for families in need. In addition, we also offer free Saturday school tutoring.  RCA partners with the local public library to facilitate book lending and participation in reading programs ("Reading Tree").  In partnership with EOC, RCA offers free legal clinics on topics such as Domestic Violence and Immigration. RCA families are invited to and participate in these free community events.	RCA has a well-developed program to support our ED population, and we will continue implementing it in the 2021-22 school year. We are confident
Economically Disadvantaged	Our EOC partners also participate as presenters at our parent workshop.  RCA also offers additional parent	that the strategies we have in place will also support ED students with the adjustment back to in-person learning after

workshops on topics including the COVID-19 pandemic. High School Planning/Scholarships, Internet Safety, Understanding the NYS literacy standards, Nutrition, Financial Wellness/Budgeting, Interacting with Law Enforcement, Anti-Bullying, Fire Safety, Family Art Day, College application process, Emotional Wellness/Mindfulness. We cover our meal program during the annual Academic Night program, on mailings to applicants, in the Student Handbook, and during tours and information sessions. Support is offered to assist families in completing all necessary paperwork to ensure eligible students participate in the lunch program. RCA staff members maintain close communication with families of ELL students. We work to support communication by having our ENL teacher communicate with both classroom teachers and parents. We ensure that school events include represent a variety of cultural backgrounds to draw families in and continue to provide high quality ELL instruction where parents are a We are continuing the efforts mutual partner. With notice a described to the left to promote **English Language Learners** translator is made available at retention of ELLs in the 2021-22 major events. Furthermore, a school year. language translator dropdown is on the school's website. One of our most popular parent engagement opportunities is our Saturday parent workshop for adults learning English. We hire

	the Freeport Learning Center to conduct this weekly workshop, which lasts from October through May. During the workshop, we also provide free babysitting for participating parents.	
Students with Disabilities	We provide high quality education, above and beyond the IEP/504, which is supported by frequently assessing students' academic progress. RCACS employs a Director of RTI/Special Education. In addition, RCACS has two Guidance Counselors who provide social and emotional support for students. Designated students are supported by their one-on-one paraprofessional and other students are provided (based on their IEP) with resource room support by the District. RCA staff members maintain close communication with families of SWD, which includes sending letters home to inform and involve parents. Constant contact between the classroom teacher and district related service providers supports SWD. We also provide workshops for parents of SWD in areas such as social emotional wellness/mindfulness and behavior management. Finally, we also provide information about our support for SWD during our annual Academic Night program and outline SWD referral process in the RCA Family Guide (called "Passport 2 Success").	We are focused on retention of SWD through providing the robust supports described to the left. In the 2021-22 school year, we are continuing to focus on retention for this subgroup.

**Entry 10 - Teacher and Administrator Attrition** 

# Form for "Entry 10 - Teacher and Administrator Attrition" Revised to Employee Fingerprint Requirements Attestation

#### A. TEACH System - Employee Clearance

Charter schools must ensure that all prospective employees[1] receive clearance through the NYSED Office of School Personnel Review and Accountability (OSPRA) prior to employment. This includes paraprofessionals and other school personnel that are provided or assigned by the district of location, or related/contracted service providers. After an employee has been cleared, schools are required to maintain proof of such clearance in the file of each employee. For the safety of all students, charter schools must take immediate steps to terminate the employment of individuals who have been denied clearance. Once the employees have been terminated, the school must terminate the request for clearance in the TEACH system.

In the Annual Report, charter schools are asked to confirm that all employees have been cleared through the NYSED TEACH system; and, if denied clearance, confirm that the individual or employee has been removed from the TEACH system, and is <u>not</u> employed by the school.

[1] Employees that must be cleared include, but are not limited to, teachers, administrative staff, janitors, security personnel and cafeteria workers, and other staff who are present when children are in the school building. This includes paraprofessionals and other school personnel that are provided or assigned by the district of location, as well as related/contracted service providers. See NYSED memorandum dated October 1, 2019 at

http://www.p12.nysed.gov/psc/aboutcharterschools/lawsandregs/EmployeeFingerprintOct19.pdf or visit the NYSED website at: <a href="http://www.highered.nysed.gov/tsei/ospra/fingerprintingcharts.html">http://www.highered.nysed.gov/tsei/ospra/fingerprintingcharts.html</a> for more information regarding who must be fingerprinted. Also see, 8 NYCRR §87.2.

#### **B.** Emergency Conditional Clearances

Charter schools are **strongly discouraged** from using the emergency conditional clearance provisions for prospective employees. This is because the school must simultaneously request clearance through NYSED TEACH, and the school's emergency conditional clearance of the employee terminates <u>automatically</u> once the school receives notification from NYSED regarding the clearance request. Status notification is provided for all prospective employees through the NYSED TEACH portal within 48 hours after the clearance request is submitted. Therefore, at most, a school's emergency conditional clearance will be valid for only 48 hours after approval by the board.

Schools are not permitted to renew or in any way re-establish a prospective employee's emergency conditional clearance after status notification is sent by NYSED through the TEACH portal.

Schools are asked to attest that they have reviewed and understand these requirements. More information can be found in the memo at

http://www.p12.nysed.gov/psc/aboutcharterschools/lawsandregs/EmployeeFingerprintOct19.pdf.

#### **Attestation**

#### **Responses Selected:**

I hereby attest that the school has reviewed, understands, and will comply with these requirements.

# **Entry 11 Percent of Uncertified Teachers**

Incomplete Hidden from applicant

#### **Instructions**

#### Required of Regents, NYCDOE, and Buffalo BOE Authorized Charter Schools ONLY

The table below reflects the information collected through the online portal for compliance with New York State Education Law 2854(3)(a-1) for teaching staff qualifications. Uncertified teachers are those not certified pursuant to the State Certification Requirements established by the NYSED Commissioner of Education.

Enter the relevant full-time equivalent (FTE) count of teachers in each column. For example, a school with 20 full-time teachers and 5 half-time teachers would have an FTE count of 22.5.

# **Entry 11 Uncertified Teachers**

#### **School Name:**

# Instructions for Reporting Percent of Uncertified Teachers

#### Required of Regents, NYCDOE, and Buffalo BOE Authorized Charter Schools

The table below reflects the information collected through the online portal for compliance with New York State Education Law 2854(3)(a-1) for teaching staff qualifications. Uncertified teachers are those not certified pursuant to the State Certification Requirements established by the NYSED Commissioner of Education. Enter the relevant full-time equivalent (FTE) count of teachers in each column. For example, a school with 20 full-time teachers and 5 half-time teachers would have an FTE count of 22.5.

If more than one line applies to a teacher, please include in only one FTE uncertified category. Please do not include paraprofessionals, such as teacher aides.

#### **CATEGORY A. 30% OR 5 UNCERTIFIED TEACHERS WHICHEVER IS LESS**

	FTE Count
i. FTE count of uncertified teacher with at least three years of elementary, middle or secondary classroom teaching experience (as of June 30, 2021)	
ii. FTE count of uncertified teachers who are tenured or tenure track college faculty (as of June 30, 2021)	
iii. FTE count of uncertified teachers with two years of Teach for America experience (as of June 30, 2021)	
iv. FTE count of uncertified teachers with exceptional business, professional, artistic, athletic, or military experience (as June 30, 2021)	
Total Category A: 5 or 30% whichever is less	0

# CATEGORY B. PLUS FIVE UNCERTIFIED TEACHERS IN MATHEMATICS, SCIENCE, COMPUTER SCIENCE, TECHNOLOGY OR CAREER AND TECHNICAL EDUCATION.

	FTE Count
i. FTE count of uncertified teacher with at least three years of elementary, middle or secondary classroom teaching experience (as of June 30, 2021)	
ii. FTE count of uncertified teachers who are tenured or tenure track college faculty (as of June 30, 2021)	
iii. FTE count of uncertified teachers with two years of Teach for America experience (as of June 30, 2021)	
iv. FTE count of uncertified teachers with exceptional business, professional, artistic, athletic, or military experience (as June 30, 2021)	
Total Category B: not to exceed 5	0

#### **CATEGORY C: PLUS 5 ADDITIONAL UNCERTIFIED TEACHERS**

	FTE Count
i. FTE count of uncertified teacher with at least three years of elementary, middle or secondary classroom teaching experience (as of June 30, 2021)	
ii. FTE count of uncertified teachers who are tenured or tenure track college faculty (as of June 30, 2021)	
iii. FTE count of uncertified teachers with two years of Teach for America experience (as of June 30, 2021)	
iv. FTE count of uncertified teachers with exceptional business, professional, artistic, athletic, or military experience (as June 30, 2021)	
Total Category C: not to exceed 5	0

### CATEGORY D: TOTAL FTE COUNT OF **UNCATEGORIZED**, **UNCERTIFIED** TEACHERS

(Include teachers who do not fit in one of these categories or if did fit would exceed the numerical limits for that category)

	FTE Count
Total Category D	

### **CATEGORY E: TOTAL FTE COUNT OF <u>CERTIFIED</u> TEACHERS**

	FTE Count
Total Category E	

#### **CATEGORY F: TOTAL FTE COUNT OF ALL TEACHERS**

Please do not include paraprofessionals, such as teacher aides.

	FTE Count
Total Category F	



Thank you.

# **Entry 12 Organization Chart**

Incomplete Hidden from applicant

**Instructions** 

#### Required of Regents, NYCDOE, and Buffalo BOE Authorized Charter Schools ONLY

Upload the 2020-2021 **Organization Chart.** The organization chart should include position titles and reporting relationships. Employee names should not appear on the chart

# **Entry 13 School Calendar**

Completed Nov 1 2021

Instructions for submitting School Calendar

#### **Required of ALL Charter Schools**

Given these uncertain and changing times, charter schools may or may not have a school calendar ready to upload by the submission deadline this year of August 2, 2021. If the charter school has a tentative calendar based on available information and guidance at the time, please submit with the August 2<sup>nd</sup> submission. Charter schools will be able to upload an updated school calendar into the portal at any time but no later than **September 15, 2021**.

School calendars must meet the <u>minimum instructional requirements</u> as required of other public schools "... unless the school's charter requires more instructional time than is required under the regulations."

Board of Regents-authorized charter schools are required to submit school calendars that clearly indicate the start and end date of the instructional year AND the number of instructional hours and/or instructional days for each month.

PLEASE NOTE: This is a required task, and it is marked optional for administrative purposes only.

#### 2021-2022 School Calendar (RCA -Student) rev

Filename: 2021 2022 School Calendar RCA Student rev.pdf Size: 81.3 kB

# **Entry 14 Links to Critical Documents on School Website**

**Completed** Nov 1 2021

#### **Instructions**

#### Required of Regents, NYCDOE, and Buffalo BOE Authorized Charter Schools ONLY

By law, each charter school is required to maintain certain notices and policies listed on its website. Please insert the link from the school's website for each of the items:

- 1. Most recently filed Annual Report (i.e., 2019-2020 Annual Report);
- 2. Most recent board meeting notice, documents to be discussed at the meeting (if any), and webcast of Board meetings (if held virtually per Governor's Executive Order);
- 3. Link to New York State School Report Card;
- 4. Lottery Notice announcing date of lottery;
- 5. Authorizer-approved DASA Policy;
- 6. District-wide safety plan and Authorizer-approved Discipline Policy (as per August 29, 2019 Emergency Response Plan Memo);
- 7. Authorizer-approved FOIL Policy; and
- 8. Subject matter list of FOIL records.
- 9. Link to School Reopening Plan

# Form for Entry 14 Links to Critical Documents on School Website

School Name: Roosevelt Children's Academy CS

Required of ALL Charter Schools noting that SUNY-authorized charter schools are not required to submit item 5: Authorizer-approved DASA policy

By law, each charter school is required to maintain certain notices and policies listed on its website. Please insert the link from the school's website for each of the items:

	Link to Documents
1. Most Recent Annual Report (i.e., 2019-20)	https://rcacs.org/files/user/200/file/Annual%20Report%202019-2020.pdf
2. Most recent board meeting notice, documents to be discussed at the meeting (if any)	https://www.rcacs.org/District/1982-Untitled.html
2a. Webcast of Board Meetings (per Governor's Executive Order)	https://www.rcacs.org/District/1982-Untitled.html
3. Link to NYS School Report Card	https://rcacs.org/files/user/200/file/Report%20Card %20 %202019-2020.pdf
4. Lottery Notice announcing date of lottery	https://www.rcacs.org/District/Portal/admissions- application-overview
5. Authorizer-approved DASA Policy (For Regents, NYCDOE, and Buffalo BOE Authorized Charter Schools ONLY);	
6. District-wide Safety Plan	https://rcacs.org/files/user/200/file/2021%20- %202022%20District%20Wide%20School%20Safet y%20Plan%20RCACS%20DRAFT%20v.pdf
6a. Authorizer-Approved Discipline Policy (as per August 29, 2019 Emergency Response Plan Memo)	https://rcacs.org/files/user/200/file/2021- 2022%20Discipline%20Policy Roosevelt%20Childre n%20Children's%20Academy%20(RCACS).pdf
7. Authorizer-Approved FOIL Policy	https://www.rcacs.org/District/1983-Untitled.html
8. Subject matter list of FOIL records	https://www.rcacs.org/District/1983-Untitled.html



Thank you.

# **Entry 15 Staff Roster**

Incomplete Hidden from applicant

#### **INSTRUCTIONS**

#### **Required of Regents-Authorized Charter Schools ONLY**

Please click on the MS Excel Staff Roster Template and provide the following information for ANY and ALL instructional and non-instructional employees.

- •Full name for any and all employees
- •TEACH IDs for any and all employees
- •Using the drop down menu, select a role/position (or the best fit) for each employee in the charter school. (Please provide additional information to the Notes Section of the Staff Roster Template as necessary)
- •Date of hire and employment start dates
- Number of years each employee has had in their respective professions
- •Number of years each employee has had in their current role in the charter school
- Using the drop down menu, select the correct explanation as to why a teacher is teaching outside of their certification area.



# Roosevelt Children's Academy Charter School

# 2020-21 ACCOUNTABILITY PLAN PROGRESS REPORT

Submitted to the SUNY Charter Schools Institute on:

September 3, 2021

By: The RCACS Board,

Catherine Jackvony, Chief Academic Officer
& Philip Leconte, Chief Operating and Financial Officer

105 Pleasant Avenue & 200 W. Centennial Avenue

Roosevelt NY 11575

(516) 867 6202

Together our team prepared this 2020-21 Accountability Progress Report on behalf of the school's board of trustees:

Roosevelt Children's Academy Charter School 2020-21 Accountability Plan Progress Report Page 1 of 22

# 2020-21 ACCOUNTABILITY PLAN PROGRESS REPORT

The board of trustees has full confidence that together with our leadership, staff and families the exemplary culture of accountability for academic achievement in place at RCA will continue for a successful academic year.

	Board Po	sition
Trustee's Name	Office (e.g., chair, treasurer,	committees (e.g., finance,
	secretary)	executive)
Rev. Reginald Tuggle	Chairman	Academic Committee
		Chair
John SH Chien	Treasurer	Budget and Finance
		Committee
Toni Burden	Secretary	Academic Committee
King Cheek	Trustee	Academic Committee
Darrell Garner	Trustee	Finance Committee
Tyra Washington	Trustee	Academic Committee
Wanda I. Arroyo Coronel	Trustee	Personnel Committee

Catherine Jackvony has served as Chief Academic Officer since October of 2019.

# 2020-21 ACCOUNTABILITY PLAN PROGRESS REPORT

#### SCHOOL OVERVIEW

Roosevelt Children's Academy Charter School (RCACS) began operating in September 2000, and was subsequently renewed in 2005, 2010, and 2015, and 2020. Currently, RCACS serves students in grades K-8, in our 20th year of operation.

Mission Statement: The mission of the Roosevelt Children's Academy is to prepare students to fulfill their potential and become productive members of society. RCA will provide a rigorous academic program that expands students' horizons and maximizes their abilities and learning community that sets high expectations for our students, builds their confidence and self-esteem, celebrates their differences, encourages critical thinking, and fosters a love of learning.

Slogan: Where Eagles Fly High

Vision Statement: Changing Expectations to Change Achievement.

We see quality education as the best path for our children to grow and mature into responsible adults with heart, soul, judgment, and wisdom. Each member of our educational family fosters respect, support, and encouragement. We promote increased parent involvement and participation. As a result, we anticipate that parents will join with staff and students to share in the responsibility of their child's education this will ensure that students meet or exceed New York State performance standards. As each member of our educational community sets high expectations for our students, we must also build each child's confidence and self-esteem, support individualized thinking, encourage critical thinking, and foster a love of learning. We believe that children learn best when they have this broad base of support and accountability. RCA will, with the parents and community involvement, mold successful leaders for our global society as we strive to empower students, parents, and staff to reach their potential and become active participants in the life-long process of learning.

Core Values: To meet the educational needs of our families, RCA has a very strong set of core values governing all areas of the school. Supported by instructional staff members and parents, our students will be competitive with other educational institutions and meet or exceed NYS educational standards. Our Core Values are:

Respect Collaboration Academic Excellence

Our Key Design Elements are:

A rigorous K-8 curriculum rooted in research-based programs

The use of student assessment data to inform teaching and intervention

An extended day model

A safe, nurturing environment where students and staff have a respect for learning and each other and the uniqueness of each student and family is celebrated

A focus on engaging parents and community members as partners in education

In 2020-21, the school operated on a fully remote schedule in the beginning of the year and then we moved to a hybrid model of instruction.

Roosevelt Children's Academy Charter School 2020-21 Accountability Plan Progress Report Page 3 of 22

## SOCIAL-EMOTIONAL WELL-BEING (SEL)

At Roosevelt Children's Academy we understand that this pandemic is wreaking havoc and causing a collective trauma as well as shaken the American Education system to its core. Schools across our nation have been closed since as early as March and some districts are already making plans to remain closed well into the fall. This is a collective adverse childhood experience that has directly or indirectly impacted everyone. We believe that as a school community it is important to understand these experiences because they can affect a student's attention, decision-making ability, how they learn, and even how they respond to stress. Children who experience traumatic events may even have difficulty forming healthy and stable relationships. This means that we cannot afford to passively sit back and ignore the social emotional (SEL) needs of our students. We had a sense of urgency, to adequately respond and be proactive, in addressing the needs of our students, their families, as well as our teachers, administrators, and other school-based staff.

Therefore, Roosevelt Children's Academy supported the social and emotional needs of students and families as perhaps one of the most urgent concerns facing school systems right now and we understand that it was our responsibility to respond to address this important aspect.

Roosevelt Children's Academy began the implementation of a school wide SEL curriculum using the CASEL School Guidebook. Counselors led the SEL Team that consists of staff, students, school families, community members and a representative of the school board. The SEL team organized and created designated roles and responsibilities for all stakeholders, as well as collaborated on goals for the SEL Team. The SEL meets at least monthly to reflect on data, plan for improvements, and lead SEL initiatives.

To support a collaborative school community, Roosevelt Children's Academy continues to implement the RCA Shared Decision Making Team, previously organized by the Chief Academic Officer. This "advisory council" is comprised of all facets of the academic community (teacher, teacher assistant, counselor) as well as additional organizational staff members. We built a team to inform the comprehensive developmental school counseling program plan.

In addition, RCA built our SEL Implementation Plan, by creating teams to address needs of the staff, students and families currently as well as in the future. As we process the current pandemic and racial injustices, this team is critical to creating a pathway for all stakeholders in our school to identify and process our complex emotions when things are uncertain and socially turbulent, reflecting on our strengths; understanding our cultural, racial, and social identities; and examining our implicit biases. The next steps focused on Implementation of SEL Curriculum which builds on strengthening adult interactions and promoting student SEL. Finally, we reflect on ways to improve our school's SEL model with the support of the SEL Team and other stakeholders.

Roosevelt Children's Academy work diligently to provide resources and referrals to address mental health, behavioral, and emotional support services and programs. It is imperative that all students have dedicated time during the school day to learn about, reflect on, and discuss SEL competencies through developmentally appropriate and culturally responsive instruction. SEL instruction is provided by teachers; is sequenced with connected and coordinated activities; uses active forms of learning; focuses on developing social and emotional skills; and explicitly targets specific SEL goals. SEL instruction is connected to other opportunities for practicing and reflecting on SEL competencies throughout the day. Our school has created a tiered approach to referring students, families or staff that need mental health or emotional support which includes our faculty, counselors, administrative team and community partners.

Roosevelt Children's Academy Charter School 2020-21 Accountability Plan Progress Report Page 4 of 22

Furthermore, RCA addresses professional development opportunities for faculty and staff on how to talk with and support students during and after the ongoing COVID-19 public health emergency, as well as provide supports for developing coping and resilience skills for students, faculty, and staff. We provided foundational SEL learning opportunities for all school staff in the first year of implementation and then at least annually for new school staff, families, community partners, and as part of the onboarding process. Almost all members of the school community can discuss SEL's importance and its impact on student outcomes and understand their own role in helping students develop social and emotional competencies. "Master Teacher" Online Workshops, as well as in-person workshops (under health and safety guidelines) were provided to staff to provide resources to address situations of trauma and SEL in our school.

## **ENROLLMENT SUMMARY**

	Schoo	ol Enro	llment	t by Gr	ade Le	evel an	id Scho	ool Yea	ar	
School Year	K	1	2	3	4	5	6	7	8	Total
2016-17	68	93	78	79	79	67	62	51	41	618
2017-18	76	76	96	74	69	72	62	65	51	641
2018-19	88	88	68	93	71	63	69	58	64	662
2019-20	85	81	79	64	82	58	67	66	50	632
2020-21	90	98	82	68	74	81	74	72	64	704

## **GOAL 1: ENGLISH LANGUAGE ARTS**

#### ELEMENTARY AND MIDDLE ENGLISH LANGUAGE ARTS

## Goal 1: English Language Arts

All students at the Roosevelt Children's Academy Charter School (RCACS) will become proficient in reading and writing of the English Language.

#### **BACKGROUND**

### 2020-2021 RCA Reopening Plan for Educational Instruction

#### **Grades K-2**

During the 2020-2021 school year, each grade level (K-2) was divided into 8 classes, rather than 4 classes to create in-person small individual classes of about 12 students that followed the CDC guidelines of 6 feet between teachers and students. On each grade level, we had the following all-remote classrooms, tending to the parent requests that asked for virtual learning for their child:

Kindergarten – 1 class

First Grade – 2 classes

Second Grade – 2 classes

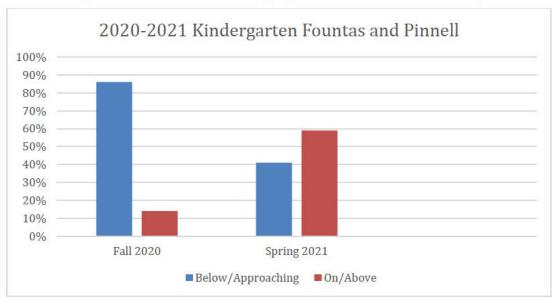
All in-person classes met at the school each day and followed a daily schedule much like a regular school day, with social distancing as required by the Department of Health guidelines such as limiting large group gatherings—students ate both breakfast and lunch in their classrooms.

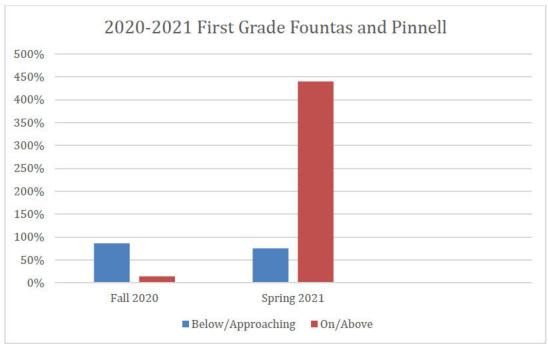
During the 2020-2021 school year, we had 3 situations that prompted all the students in K-2 to change to remote, to follow all quarantine and isolation guidelines for COVID-19, as determined by the Nassau Department of Health.

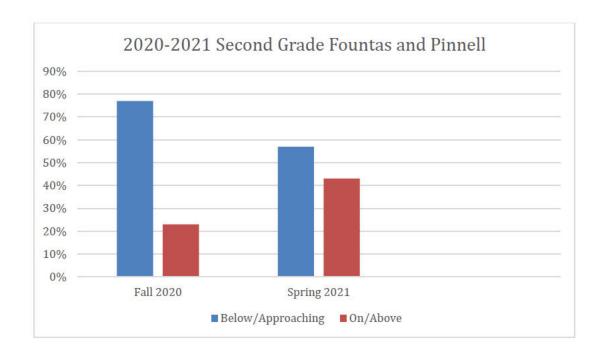
## **ELA ACADEMIC PROGRESS**

For all grades K-2, RCA administered the Fountas and Pinnell Literacy Assessment as a method of determining academic progress in ELA. Fountas and Pinnell was administered three times during the school year, providing a one-on-one reading assessment for each student in grades K-2, even our remote students.

The following Fountas and Pinnell data highlights the K-2 ELA Academic Progress:







The RCA ELA data determines that during the 2020-2021 school year, the number of Kindergarten students performing on or above grade level rose from 25% to 45%. In addition, 47% of our Kindergarten students exceeded the expectations of leveled movement as determined by Fountas and Pinnell guidelines. Our first grade students performing on or above grade level rose from 7% to 11% and 19% of the first grade students exceeded the expectations of leveled movement. Finally, our second grade students performing on or above grade level increased by 20% and 51% of the second grade students exceeded the expectations of leveled movement.

#### GRADES 3-4

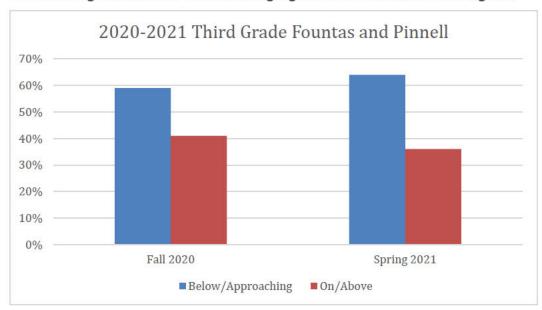
In an effort to provide continuity to learning, our third through fifth grade students were placed into a hybrid learning environment. Instead of providing in-person learning each day, as in the K-2 model—grades 3-5 had an A Day and a B Day. Therefore, on an A Day—group 1 attended an in-school learning day, while group 2 remained at home for a remote learning "Google Classroom" and/or livestream school experience—sharing in the educational process virtually. On B Day, group 2 attended an in-school learning day, while group 1 remained at home for a remote learning "Google Classroom" and/or livestream school experience. This was a gradual step from the K-2 plan, moving forward into a hybrid model of remote learning—giving students the opportunity to learn both directly from the teacher in a classroom setting and from the technology that some of our students did seem to find helpful and supportive as a different method of learning.

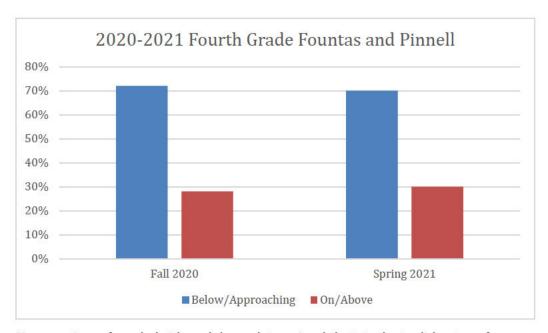
In addition, on each grade level we had numerous parent requests for virtual instruction rather than the hybrid model for their child. Therefore, we had one all-remote class on both third and fourth grade.

#### **ELA ACADEMIC PROGRESS**

In grades three and four, RCA administered the Fountas and Pinnell Literacy Assessment as a method of determining academic progress in ELA. Fountas and Pinnell was administered three times during the school year, providing a one-on-one reading assessment for each student, even our remote students.

The following Fountas and Pinnell data highlights the 3-4 ELA Academic Progress:





Upon review of our hybrid model, we determined that students did not perform as well as our K-2 students who had the benefit of both in-person and smaller than normal class sizes. It is very clear from the data that our third grade students did not make any significant gains and even suffered a 5% learning loss in ELA. Our fourth grade students, also struggled to make any significant academic gains in ELA. We

believe that the combination of remote and in-person did not provide for a consistent level of academic instruction.

#### GRADES 5-8

As we moved to build our remote learning program, our educational plan provided for all sixth through eighth grade students to be instructed within a distance learning model, similar to what we had created in the Spring of 2020. It combined a schedule of Zoom video meetings with Google Classroom communications and assignments/assessments.

Since Fountas and Pinnell does not have a virtual or remote component of assessment, we researched and finally chose the on-line assessment program, Literably, to use in the 5<sup>th</sup> through 8<sup>th</sup> grades for ELA Assessment in the 2020-2021 school year.

#### LITERABLY: INSTRUCTIONAL READING LEVELS

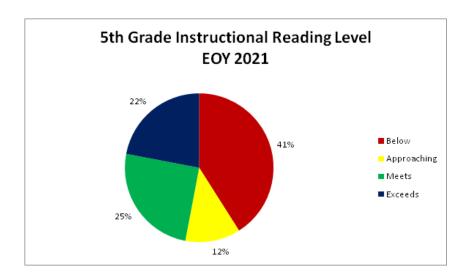
## ASSESSMENT DATA ANALYSIS REPORT EOY 2021

The Literably Assessment tool was utilized at RCA during the 20- 21 school year to assess scholars reading levels in Grades 5-8. The assessment is online based, and scholars logged into their Literably accounts with their school email andpassword to complete assessment. The assessment included a reading passage, comprehension questions and a retell portion. Literably measures scholars reading rate, accuracy, fluency and comprehension skills.

This report focuses on the scholars' Instructional Reading Levels. According to Literably Standards, Instructional Reading Levels are determined based upon a reading accuracy rate of 90-94% and comprehension score of at least 60% at the highest level of the scholar's ability. Another way of understanding a student's instructional level is to think of it as the level where they can still read successfullybut may need some assistance from a teacher and may, at times, feel "stretched" or challenged in their thinking.

## 5<sup>TH</sup> GRADE INSTRUCTIONAL READING LEVELS

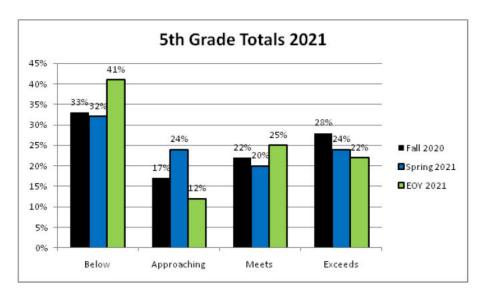
The expectancy for 5<sup>th</sup> Grade Scholars EOY is Level "V-W," which has leveled up from Fall 2020, during which the expectation was level "T." Therefore, scholars that assess at a Level "X," or above are categorized as Exceeding. Scholars assessing at Level "V, W" are categorized as Meeting the expectancy. Scholars that assess at Level "U" are categorized as Approaching; and scholars assessing at "T" or below are categorized as not meeting expectation or Below expectation.



According to the Literably Reading Assessment Data for EOY 2021: 41% (28) of the scholars assessed are below the Instructional Reading Level (V-U); 12% (8) are approaching grade level expectation; 25% (16) meet the grade level expectation and 22%

(15) exceed the 5th Grade Level Expectancy. A total of 47% (31) of scholars assessed are at or above grade level for 5th EOY instructional reading level.

# 5<sup>TH</sup> GRADE INSTRUCTIONAL READING LEVELS- FALL 20/SPRING 21/EOY 21: TOTALS



## Chart: 1A

5 <sup>th</sup> Grade	Below	Approaching	Meets	Exceeds
Fall 2020	33%	17%	22%	28%
Spring 2021	32%	24%	20%	24%
EOY 2021	41%	12%	25%	22%

Table: 1 (References 5th Grade totals comparing the Fall 2020 /Spring 2021/EOY 2021)

Fall 2020/ Spring 2021/ EOY Comparison: The percentage of scholars assessed below or approaching grade level expectancy increased from 50% during the Fall to 56% in the Spring, then decreased to 53% at EOY. The percentage of scholars assessed as meeting or exceeding decreased from 50% in the Fall to 44% in the Spring, then increased to 47% at EOY. Note: Since the expectancy levels increase throughout the year, the decrease in meeting the standard may be attributed to scholars stagnation or slow progress rather than a decline.

## 6<sup>™</sup> Grade Instructional Reading Levels

The expectancy for EOY 6<sup>th</sup> Grade Scholars is Level "Y" which has leveled upfrom Fall 2020, during which the expectation was level "W." Therefore, scholars that assess at a Level "Z," are categorized as Exceeding. Scholars assessing at Level "Y" are categorized as Meeting the expectancy. Scholars that assess at Level "X" are categorized as approaching; and scholars assessing at "W" or below are categorized as not yet meeting or below expectation.

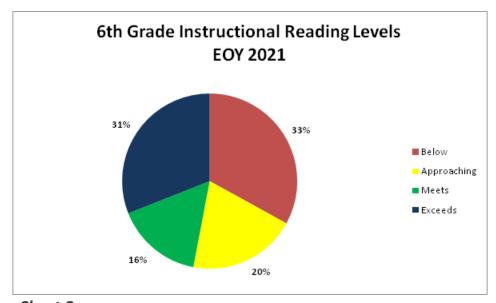


Chart 2

According to the Literably Reading Assessment Data for EOY 2021: 33% (23) of the scholars assessed are below the Instructional Reading Level (Y); 20% (14) are approaching grade level expectation; 16% (11) meet the grade level expectation and 31% (21) exceed the 6th Grade Level Expectancy. A total of 47% (32) of scholars assessed are at or above grade level for instructional reading level. (See Chart: 2)

Note: Since the expectancy levels increase throughout the year, the decrease in meeting the standard may be attributed to scholars stagnation or slow progressrather than a decline.

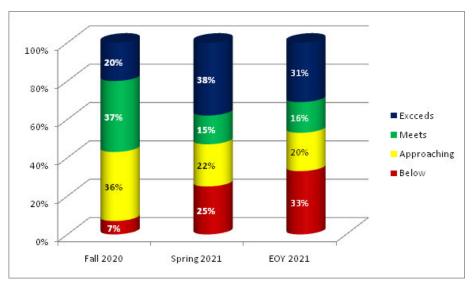


Chart: 2A

**Fall 2020/ Spring 2021 / EOY Comparison:** The percentage of scholars assessed below or approaching grade level expectancy increased from 43% during the Fall to 53% at the End of Year. The percentage of scholars assessed as meeting or exceeding decreased from 57% in the Fall to 47% at the End of Year.

#### 7th Grade Instructional Reading Levels

The expectancy for 7th Grade Scholars at the EOY 2021 is Level "Z." Therefore, scholars that assess at a Level "Z" are categorized as Meeting the expectancy. Scholars that assess at Level "Y" are categorized as approaching; and scholars assessing at "X" or below are categorized as not yet meeting or below expectation.

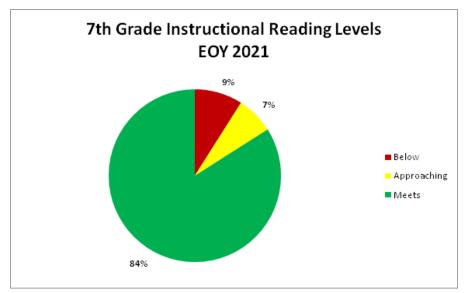


Chart: 3

According to the **Literably** Reading Assessment Data for EOY 2021: 9% (6) scholars assessed below the Instructional Reading Level (Y); 7% (5) are approaching grade level expectation; 84% (56) of scholars meet the 7<sup>th</sup> Grade LevelExpectancy. A total of 84% (56) of scholars assessed are at or above grade level for instructional reading level. (See Chart: 3)

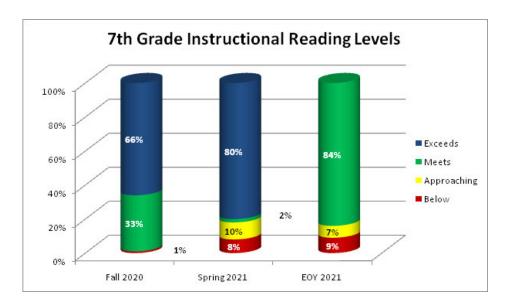


Chart: 3A

**Fall 2020/ Spring 2021/ EOY Comparison:** The percentage of scholars assessed below or approaching grade level expectancy decreased from 18% during the Spring to 16% at the End of Year. The percentage of scholars assessed as meeting or exceeding increased from 82% in the Spring to 84% at the End of Year.

Note: Since the expectancy levels increase throughout the year, the decrease in meeting the standard may be attributed to scholars stagnation or slow progressrather than a decline.

## **8**<sup>TH</sup> GRADE INSTRUCTIONAL READING LEVELS

The expectancy for 8<sup>th</sup> Grade Scholars EOY 2021 is Level "Z." Therefore, scholars assessing at Level "Z" are categorized as Meeting the expectancy.

Scholars that assess at Level "Y" are categorized as approaching; and scholars assessing at "X" or below are categorized as not yet meeting or below expectation.

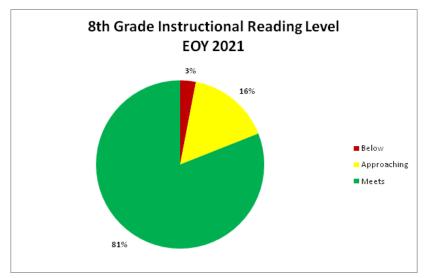
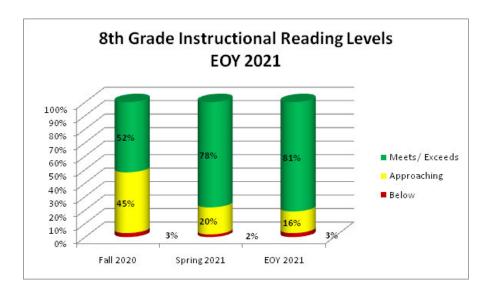


Chart: 4

According to the **Literably** Reading Assessment Data for EOY 2021: 3% (2) of the scholars assessed are below the Instructional Reading Level (Z); 16% (10) of scholars are approaching grade level expectation; 81% (50) meet the  $8^{th}$  Grade Level Expectancy. A total of 81% (50) of scholars assessed on grade level for instructional reading. (See Chart: 4)



Roosevelt Children's Academy Charter School 2020-21 Accountability Plan Progress Report Page 17 of 22

Chart: 4A

Fall 2020/ Spring 2021 / EOY Comparison: The percentage of scholars assessed below or approaching grade level expectancy decreased from 48% during the Fall to 22% in the Spring and to 19% at The End of Year. The percentage of scholars assessed as meeting or exceeding increased from 52% in the Fall to 78% in the Spring and to 81% at the End of Year.

#### SUMMARY OF THE ELEMENTARY AND MIDDLE ENGLISH LANGUAGE ARTS GOAL

At RCA we place great emphasis on understanding reading levels to ensure our students are utilizing appropriate texts for both comprehension and progress. 2020-21 was a difficult year for many reasons, but we did see a lot of growth in ELA as well as some students who did not make as much progress.

#### **ACTION PLAN**

In 2021-22, we are re-opening in person fulltime, but will always be ready to pivot to a remote or hybrid setting. While we have learned to teach in a fully virtual space, we look forward to utilizing our classrooms and materials in a more traditional sense, while also leaning on the things that did work well for some students while we were virtual.

# **GOAL 2: MATHEMATICS**

#### **ELEMENTARY AND MIDDLE MATHEMATICS**

## Goal 2: Mathematics

All students at the Roosevelt Children's Academy Charter School will demonstrate competency in the understanding and application of mathematics computation and problem solving.

### **BACKGROUND**

RCACS Math Curricular Resources				
Subject	Elementary	Middle		
Math	GoMath and IXL	GoMath, IXL, and EngageNY Modules, LLI (intervention)		

#### **M**ETHOD

#### **Math Academic Progress**

For grades K-4, RCA administered the **Go Math** Benchmark Assessments three times a year to determine academic growth in Mathematics. All grades experienced an increased number of students that performed on or above grade level between September 2020 and June 2021.

During 2020-21, the school(s) primarily used the following exam to assess student growth and achievement in mathematics: Other.

#### **RESULTS AND EVALUATION**

Grade Level	Fall 2020	Spring 2021
Kindergarten		
Below/Approaching	59%	14%
Kindergarten		
On/Above	41%	86%
First Grade		
Below/Approaching	78%	45%
First Grade		
On/Above	22%	55%
Second Grade		
Below/Approaching	84%	16%
Second Grade		
On/Above	16%	84%
Third Grade		
Below/Approaching	97%	48%
Third Grade		
On/Above	3%	52%
Fourth Grade		
Below/Approaching	100%	81%
Fourth Grade		
On/Above	0%	9%

In grades 5<sup>th</sup> through 8<sup>th</sup>, RCA administred the My Math Benchmark Assessments three times per year to determine the academic growth of each student in Mathematics. Although each grade made academic gains during the school year 2020-2021, the gains were modest and most grade levels in 5<sup>th</sup>-8<sup>th</sup> grade struggled to have at least 50% of the students on or above grade level.

Grade Level	Fall 2020	Spring 2021
Fifth Grade		
Below/Approaching	97%	86%
Fifth Grade		
On/Above	3%	14%
Sixth Grade		
Below/Approaching	98%	81%
Sixth Grade		
On/Above	2%	19%
Seventh Grade		
Below/Approaching	100%	51%
Seventh Grade		
On/Above	0%	49%
Eighth Grade		
Below/Approaching	90%	87%
Eighth Grade		
On/Above	10%	13%

### SUMMARY OF THE ELEMENTARY AND MIDDLE MATHEMATICS GOAL

RCA students in all grades demonstrated an increase in students testing at On/Above grade level in math with second and third grades seeing the most.

#### **ACTION PLAN**

We look forward to learning together on our campuses and returning to our traditional modes of instruction. We plan to re-assess learning loss in math at the beginning of the year so we can differentiate instruction to align students to building the math skills to perform concepts comfortably at grade level.

## **GOAL 3: SCIENCE**

#### **ELEMENTARY AND MIDDLE SCIENCE**

## Goal 3: Science

All students at Roosevelt Children's Academy Charter School will demonstrate competency in the understanding and application of scientific reasoning.

#### **BACKGROUND**

Roosevelt Children's Academy uses commercial curriculum materials for daily instruction in science. We continue to utilize the Science Fusion program from Houghton Mifflin Harcourt. Each program was paced out by skill, with time for teaching, student labs and reteaching for each discipline area.

The framework for instruction is the student-centered approach of inquiry through experimentation. Hands-on experimentation and computer simulated modeling and labs were used during instruction.

Students were assessed using the weekly program lesson and unit tests. The assessment cycle consists of assessment, experimentation, analysis, teaching and reteaching when necessary.

#### **ACTION PLAN**

Our educational plan will incorporate the academic programs that were implemented in our school before the pandemic, such as Science Fusion. All instructional models are aligned with the outcomes presented in the New York State Learning Standards.

## GOAL 4: ESSA

Due to COVID-19 and the subsequent changes to the state's testing, accountability, and federal reporting requirements, the 2020-21 school accountability statuses are the same as those assigned for the 2019-20 school year. The 2019-20 accountability statuses were based on 2018-19 exam results. Assigned accountability designations and further context can be found <a href="https://example.com/html/english statuses">https://english.com/html/english statuses</a> were based on 2018-19 exam results.

#### **Goal 7: Absolute Measure**

Under the state's ESSA accountability system, the school is in good standing: the state has not identified the school for comprehensive or targeted improvement.

#### **M**ETHOD

Because *all* students are expected to meet the state's performance standards, the federal statute stipulates that various sub-populations and demographic categories of students among all tested students must meet the state standard in and of themselves aside from the overall school results. As New York State, like all states, is required to establish a specific system for making these determinations for its public schools, charter schools do not have latitude in establishing their own performance levels or criteria of success for meeting the ESSA accountability requirements. Each year, the state issues School Report Cards that indicate a school's status under the state accountability system.

#### **RESULTS AND EVALUATION**

RCACS continues to be in Good Standing and achieved this measure.

#### Accountability Status by Year

Year	Status
2018-19	Good Standing
2019-20	Good Standing
2020-21	Good Standing



# GENERAL INSTRUCTIONS FOR ANNUAL BUDGET/QUARTERLY REPORT

# TEMPLATE TABS

## 1- GRAY tab contains the Instructions

Instructions	Provides description of tabs and input requirements.
Funding by District	Charter School Tuition Rates

2- BLUE tabs require input of information

LUE tabs require input of information	
1.) Name of School	>Select school name from list.
	>Enter contact information.
2.) Enrollment	Enter enrollment information for Annual Budget (& Revisions) and Quarterly
	Actuals. Includes:
	>Enrollment by Grade
	>Enrollment by District
3.) Staffing Plan	Enter staffing plan information for Annual Budget (& Revisions) and
	Quarterly Actuals. Includes:
	>Full Time Equivalent (FTE), by Position Category, By Quarter
	>"Prior Year" column may <u>initially</u> be completed based upon preliminary
	data, and <u>subsequently</u> adjusted with Annual Audited data when the
	Quarter 2 Actuals are being submitted.
4.) Yearly Budget	Enter Yearly Budget information. Includes:
	>"Prior Year" column may <u>initially</u> be completed based upon preliminary
	data, and <u>subsequently</u> adjusted with Annual Audited data when the
	Quarter 2 Actuals are being submitted. (Note: Quarterly Revenue allocation
	may be set)
	>Budgeted Enrollment data and Per Pupil Revenue for the current year are
	populated based upon input on tab "2.) Enrollment."
	>Budgeted FTE for current year is populated based upon input on tab "3.)
	Staffing Plan."
	>All other sources of revenue
	>All expenses
	>Budget Revisions, as necessary and approved by the school's Board of
	Directors, should be submitted when submitting Quarterly Actuals.
5.) Balance Sheet	Enter Balance Sheet information for EdCorps. Separate schools merged into
	a primary EdCorp should NOT use this tab.
	>"Prior Year" column may be <u>initially</u> completed based upon preliminary
	data, and <u>subsequently</u> adjusted with Annual Audited data when the
	Quarter 2 Actuals are being submitted.
6.) Quarterly Report	Enter Actual Quarterly Report information . Includes:
	>Actual Enrollment data and Per Pupil Revenue for the current year are
	populated based upon input on tab "2.) Enrollment."
	>Actual FTE for current year is populated based upon input on tab
	"3.) Staffing Plan."
	>All other sources of revenue
	>All expenses
7.) Annual Report Requirement	Complete when submitting Actual Quarter 4.

## CELL COLORS & GUIDANCE COMMENTS

= Enter information into the light BLUE shaded cells.	
= Cells labeled in ORANGE containe guidance regarding the input of information.	
= Cells containing RED triangles in the upper right corner contain "guidance comments" on that particular line item. Please	e
"mouse-over" the triangle to reveal each comment.	

Charter Funding Alphabetical By NYS School District
\* (Sum of Charter School Basic Tuition and Supplemental Basic Tuition)



# **ANNUAL BUDGET & QUARTERLY REPORT TEMPLATE**

# **Roosevelt Children's Academy Charter School**

### **SCHOOL**

Name:	Roosevelt Children's Academy Charter School
-------	---------------------------------------------

#### **CONTACT INFORMATION**

Contact Name:	Philip Leconte
Contact Title:	Chief Financial Officer
Contact Email:	
Contact Phone:	

### **REPORT PERIOD**

Current Academic Year:	2021-22		
Prior Academic Year:	2020-21		

# ROOSEVELT CHILDREN'S ACADEMY CHARTER SCHOOL 2021-22

						ENROLI	LMENT BY G	RADES					
GRADES	К	1	2	3	4	5	6	7	8	9	10	11	12
INITIAL BUDGETED ENROLLMENT	80	80	80	75	65	65	80	70	70				
TOTAL ENROLLMENT = 665			<u> </u>		_	<u> </u>	<u> </u>	<u> </u>			<u> </u>		

							ENROLL	MENT BY DI	STRICT					
		PRIOR YEAR			TOTAL D	ANNUAI ISTRICTS/ENR	BUDGET				ACTUAL QUARTERLY TOTAL DISTRICTS/ENROLLMENT			
		ACTUAL	QUAF	RTER 1	QUAF	RTER 2	QUAF	RTER 3	QUAF	RTER 4	QUARTER 1	QUARTER 2	QUARTER 3	QUARTER 4
			Original	Revised	Original	Revised	Original	Revised	Original	Revised	Actual	Actual	Actual	Actual
NUMBER OF SCHOOL D		27	27	0	27	0	27	0	27	0	0	0	0	0
NUMBER OF STUDENTS	S ENROLLED:	708	635	0	635	0	635	0	635	0	0	0	0	0
		] [	COMPLETEL		dget revisions A	at the time of q ARE made, the o and 4.								
		PRIOR YEAR				ENROLLMENT					l		MENT BY QUAF	
		2020-21		RTER 1		RTER 2		RTER 3	-	RTER 4	QUARTER 1	QUARTER 2	QUARTER 3	QUARTER 4
		Actual	Original	Revised	Original	Revised	Original	Revised	Original	Revised	Actual	Actual	Actual	Actual
PRIMARY/OTHER	DISTRICT NAME(S)	Actual Enrollment	Budgeted Enrollment	Budgeted Enrollment	Budgeted Enrollment	Budgeted Enrollment	Budgeted Enrollment	Budgeted Enrollment	Budgeted Enrollment	Budgeted Enrollment	Actual Enrollment	Actual Enrollment	Actual Enrollment	Actual Enrollment
PRIMARY District	ROOSEVELT UFSD	271	246	Linoillient	246	Linoillient	246	Linoillient	246	Linoillient	Linoilinent	Linoilinent	Linoillient	Lillollillell
SECONDARY District	HEMPSTEAD UFSD	213	188		188		188		188					
Other District 3	UNIONDALE UFSD	81	61		61		61		61					
Other District 4	WESTBURY UFSD	39	39		39		39		39					<del>                                     </del>
Other District 5	FREEPORT UFSD	34	33		33		33		33					
Other District 6	AMITYVILLE UFSD	11	10		10		10		10					
Other District 7	BALDWIN UFSD	11	10		10		10		10					
Other District 8	BRENTWOOD UFSD	4	4		4		4		4					
Other District 9	CENTRAL ISLIP UFSD	1	1		1		1		1					
Other District 10	COPIAGUE UFSD	3	3		3		3		3					
Other District 11	EAST MEADOW UFSD	3	3		3		3		3					
Other District 12	FRANKLIN SQUARE UFSD	1	1		1		1		1					
Other District 13	HARBORFIELDS CSD	1	1		1		1		1					
Other District 14	HICKSVILLE UFSD	1	1		1		1		1					
Other District 15	LONG BEACH CITY SD	2	2		2		2		2					
Other District 16	MALVERNE UFSD	7	7		7		7		7					
Other District 17	MINEOLA UFSD	1	1		1		1		1					
Other District 18	NEW HYDE PARK-GARDEN CITY PARK UFSD	1	1		1		1		1					
Other District 19	NYC CHANCELLOR'S OFFICE	14	14		14		14		14					
Other District 20	OCEANSIDE UFSD	1	1		1		1		1					
Other District 21	PLAINVIEW-OLD BETHPAGE CSD	1	1		1		1		1					
Other District 22	ROCKVILLE CENTRE UFSD	1	1		1		1		1					
Other District 23	VALLEY STREAM 13 UFSD	1	1		1		1		1					
Other District 24	WEST HEMPSTEAD UFSD	1	1		1		1		1					
Other District 25	WYANDANCH UFSD	2	2		2		2		2					
Other District 26	BELLMORE UFSD	1	1		1		1		1					
Other District 27	VALLEY STREAM 30 UFSD	1	1		1		1		1					
Other District 28	(Select from drop-down list) →													

		PRIOR YEAR
		2020-21
PRIMARY/OTHER	DISTRICT NAME(S)	Actual Enrollment

	ANNUAL BUDGET ENROLLMENT BY QUARTER										
QUARTER 1		QUARTER 2		QUAR	TER 3	QUARTER 4					
Original	Revised	Original	Revised	Original	Revised	Original	Revised				
Budgeted	Budgeted	Budgeted	Budgeted	Budgeted	Budgeted	Budgeted	Budgeted				
Enrollment	Enrollment	Enrollment	Enrollment	Enrollment	Enrollment	Enrollment	Enrollment				
							•				

АСТ	UAL ENROLLM	IENT BY QUAR	RTER
QUARTER 1	QUARTER 2	QUARTER 3	QUARTER 4
Actual Enrollment	Actual Enrollment	Actual Enrollment	Actual Enrollment

# ROOSEVELT CHILDREN'S ACADEMY CHARTER SCHOOL 2021-22

# STAFFING PLAN - FULL TIME EQUIVALENT ("FTE")

\*NOTE: Enter the number of FTE positions in the "blue" cells.

\*NOTE: If there are NO budget revisions at the time of quarterly submittal leave the 'REVISED' Column(s) COMPLETELY BLANK. If budget revisions ARE made, the entire "REVISED" budget columns for the affected quarter(s) must be completed on tabs 2, 3 and 4. \*NOTE: Each quarter, the actual FTE should be input.

\*NOTE: State the assumptions that are being made for personnel FTE levels.

**Description of Assumptions** 

ADMINISTRATIVE PERSONNEL FTE	PRIOR YEAR
	2020-21
	ACTUAL
Executive Management	1.0
Instructional Management	3.0
Deans, Directors & Coordinators	2.0
CFO / Director of Finance	0.0
Operation / Business Manager	
Administrative Staff	18.0
TOTAL ADMINISTRATIVE STAFF	24.0

			ANNUAL BU	DGETED FTE			
Q	1	C	<b>)</b> 2	C	<b>Q3</b>	C	<b>)</b> 4
Original	Revised	Original	Revised	Original	Revised	Original	Revised
1.0		1.0		1.0		1.0	
3.0		3.0		3.0		3.0	
2.0		2.0		2.0		2.0	
0.0		0.0		0.0		0.0	
18.0		18.0		18.0		18.0	
24.0	0.0	24.0	0.0	24.0	0.0	24.0	0.0

	ACTUAL QUARTERLY FTE								
Q1	Q2	Q3	Q4						
Actual	Actual	Actual	Actual						
0.0	0.0	0.0	0.0						

INSTRUCTIONAL PERSONNEL FTE	PRIOR YEAR
	2020-21
	ACTUAL
Teachers - Regular	38.0
Teachers - SPED	1.0
Substitute Teachers	1.0
Teaching Assistants	34.0
Specialty Teachers	9.0
Aides	
Therapists & Counselors	5.0
Other	6.0
TOTAL INSTRUCTIONAL	94.0

			ANNUAL BU	DGETED FTE				
C	(1	Q	(2	Q	(3	Q4		
Original	Revised	Original	Revised	Original	Revised	Original	Revised	
38.0		38.0		38.0		38.0		
1.0		1.0		1.0		1.0		
1.0		1.0		1.0		1.0		
34.0		34.0		34.0		34.0		
9.0		9.0		9.0		9.0		
5.0		5.0		5.0		5.0		
6.0		6.0		6.0		6.0		
94.0	0.0	94.0	0.0	94.0	0.0	94.0	0.0	

ACTUAL QUARTERLY FTE									
Q1	Q2	Q3	Q4						
Actual	Actual	Actual	Actual						
0.0	0.0	0.0	0.0						

5.0
6.0
94.0
PRIOR YEAR
2020-21
ACTUAL
2.0
1.0
9.0
2.0

	ANNUAL BUDGETED FTE												
C	<b>Q1</b>	C	(2	Q	3	C	Q4						
Original	Revised	Original	Revised	Original	Revised	Original	Revised						
2.0		2.0		2.0		2.0							
1.0		1.0		1.0		1.0							
9.0		9.0		9.0		9.0							
2.0		2.0		2.0		2.0							
14.0	0.0	14.0	0.0	14.0	0.0	14.0	0.0						
132.0	0.0	132.0	0.0	132.0	0.0	132.0	0.0						

_				
		ACTUAL QUA	ARTERLY FTE	
	Q1	Q2	Q3	Q4
	Actual	Actual	Actual	Actual
	0.0	0.0	0.0	0.0
	0.0	0.0	0.0	0.0
			·	

Description of Assumptions

Description of Assumptions

						ROOSEVEL		'S ACADEM\ / Operating 2021-22		CHOOL				
Total Revenue		15,511,187	3,258,669	-	-	3,258,669		i.e.	3,258,669	I.E.		3,258,669		-
Total Expenses		14,350,269	3,258,669	¥	-	3,258,669	-	6-	3,258,669	-	-	3,258,669	-	-
Net Income		1,160,918	(0)	-	*	(0)	:=	-	(0)	-	-	(0)	-	-
Actual Student Enrollment		708	635	=	-	635	55		635	150	i=	635	154	-
		Prior Year Actual	1st C	uarter - 7/1 - 9	9/30	2nd Quarter - 10/1 - 12/31			3rd C	Quarter - 1/1 -	3/31	4th (	Quarter - 4/1 -	6/30
		2020-21 Revenue Per Pupil	Original Budget	Revised Budget	Variance	Original Budget	Revised Budget	Variance	Original Budget	Revised Budget	Variance	Original Budget	Revised Budget	Variance
DEVENUE		Allocate Per Pupil		*NO	TE: If there ar	e NO budget re	visions at the t	ime of quarterly	submittal leav	ve the 'REVISEI	D' Column(s) CO	OMPLETELY BLA	NK.	
REVENUE REVENUES FROM STATE SOURCES	2021-22	Revenue by Quarter			17 th and 1 th and 1	name of the Control o					The Title Control of the Control of	ted on tabs 2, 3		
Section 1999 1999 1999			25.00/	25.00/		25.00/	25.00/		25.004	25.00/	1	2F 00/	2F 00/	
Per Pupil Revenue  ROOSEVELT UFSD	Per Pupil Rate	PPR %/Qtr->	25.0% 1,129,509	25.0%		25.0%	25.0%		25.0%	25.0%		25.0%	25.0%	
HEMPSTEAD UFSD	18,366 21,120	4,905,806 4,187,252	992,640	-	-	1,129,509 992,640		-	1,129,509 992,640		-	1,129,509 992,640	-	
UNIONDALE UFSD	22,330	1,748,221	340,533		<u>.</u>	340,533			340,533	<u> </u>		340,533		-
WESTBURY UFSD	21,161	795,508	206,320	-	-	206,320	-	-	206,320	-	-	206,320	-	
FREEPORT UFSD	17,321	575,458	142,898		_	142,898		-	142,898		-	142,898	-	
AMITYVILLE UFSD	18,697	209,442	46,743	5 <b>-</b>	2	46,743	-	12	46,743	-	-	46,743	-	-
BALDWIN UFSD	16,626	179,146	41,565	-	-	41,565	-	-	41,565	-	-	41,565	-	-
BRENTWOOD UFSD	15,827	60,820	15,827	18	-	15,827	-	-	15,827	-	-	15,827	-	-
CENTRAL ISLIP UFSD	22,398	22,124	5,600	1-	=	5,600	-	1-	5,600		0=	5,600	-	-
COPIAGUE UFSD	17,014	49,284	12,761	:-	-	12,761	-	1-	12,761	==	( <del>-</del>	12,761	-	-
EAST MEADOW UFSD	16,940	48,779	12,705	-	=	12,705	-		12,705	=1	12	12,705	-	-
FRANKLIN SQUARE UFSD	14,514	14,082	3,629	:-	-	3,629	-		3,629	-	-	3,629	-	-
HARBORFIELDS CSD	15,168	11,870	3,792	-	-	3,792	170	1.5	3,792	-		3,792	-	-
HICKSVILLE UFSD	16,328	15,866	4,082	-	-	4,082	-	-	4,082	-	-	4,082	-	-
LONG BEACH CITY SD	23,143	45,796	11,572	2 <b>-</b>	-	11,572	-	-	11,572	-1	1=	11,572	- 1	-
ALL OTHER School Districts: ( Weighted Avg )	18,593	589,908	148,741	18	Ε.	148,741	-		148,741	100	-	148,741	= 1	-
TOTAL Per Pupil Revenue (Weighted Average Per	19,647	13,459,362	3,118,914		_	3,118,914	_	_	3,118,914	_	_	3,118,914	_	_
Pupil Funding)	25,617	20,100,002	3,110,311			3,210,311			3,223,321			3,220,321		
Special Education Revenue					-			-			12			-
Grants														
Stimulus					-			1.50			15.			-
DYCD (Department of Youth and Community Develo	opment)							-			-			-
Other					-			-			-			-
NYC DoE Rental Assistance		2 245	200			200			200			200		
Other		3,245	398			398		-	398			398		
TOTAL REVENUE FROM STATE SOURCES		13,462,607	3,119,312	-		3,119,312	-	-	3,119,312		2	3,119,312	- ]	
REVENUE FROM FEDERAL FUNDING														
IDEA Special Needs					=			12			(2)			~
Title I		140,719	34,589		-	34,589			34,589		t <del>=</del> .	34,589		-
Title Funding - Other		16,680	3,924		-	3,924		-	3,924		-	3,924		-
School Food Service (Free Lunch)		103,814	55,500		-	55,500		-	55,500		-	55,500		-
Grants (COR) Plus is 0.1 - 1														
Charter School Program (CSP) Planning & Implemen	ntation				-			1-			-			-
Other		35,573	21,344		-	21,344		-	21,344		-	21,344		-
Other		1,633,286	-		-			1.5						
TOTAL REVENUE FROM FEDERAL SOURCES		1,930,072	115,357	-	-	115,357	-		115,357	-	(=)	115,357	-	
LOCAL and OTHER REVENUE														
Contributions and Donations			1,250		_	1,250		-	1,250			1,250		
Fundraising		18,991	3,750		<u> </u>	3,750		1.5	3,750		150c) 15 <u>0</u> c)	3,750		-
Erate Reimbursement		24,000	6,000		-	6,000		-	6,000			6,000		-
Earnings on Investments		24,000	0,000			0,000		-	0,000		-	0,000		
Interest Income		65,825	12,000		-	12,000		15.	12,000			12,000		-
Food Service (Income from meals)		3,277	750			750			750		-	750		
Text Book		2,2,7				,55		12			12			-
OTHER		6,415	250		-	250		-	250		-	250		-
TOTAL REVENUE FROM LOCAL and OTHER SOURCES		118,508	24,000	-	-	24,000	-	1-	24,000	-	-	24,000	-	1-
TOTAL DEVENUE		15 511 107	3 258 660			3 358 660			3 258 660			3 358 660		
TOTAL REVENUE		15,511,18/	3,258,669	:5.		3,258,669		1.5.	3,258,669		1.50	3,258,669		

						ROOSEVEL		N'S ACADEMY : / Operating 2021-22		CHOOL				
Total Revenue		15,511,187	3,258,669	-	-	3,258,669	:=		3,258,669		( <del>-</del> 1	3,258,669	( <del>=</del> )	_
Total Expenses		14,350,269	3,258,669	_	-	3,258,669	-	-	3,258,669	-	-	3,258,669	-	i <del>.</del>
Net Income		1,160,918	(0)		-1	(0)	:=	-	(0)	1-	-	(0)	1-1	
Actual Student Enrollment		708	635	=	-	635	65		635	150	-	635	51	
		Prior Year Actual	1st Q	uarter - 7/1 -	9/30	2nd Q	uarter - 10/1	- 12/31	3rd C	Quarter - 1/1 -	3/31	4th (	Quarter - 4/1 -	6/30
		2020-21		Landa Bellina e										
		Revenue Per	Original	Revised		Original	Revised		Original	Revised		Original	Revised	
_		Pupil	Budget	Budget	Variance	Budget	Budget	Variance	Budget	Budget	Variance	Budget	Budget	Variance
EXPENSES	Avg. No. of													
ADMINISTRATIVE STAFF PERSONNEL COSTS	Positions													
Executive Management	1.00	195,935	45,000		-	45,000		-	45,000		-	45,000		
Instructional Management	3.00	459,979	118,000		-	118,000		-	118,000		-	118,000		-
Deans, Directors & Coordinators	2.00	183,241	43,750			43,750		-	43,750		-	43,750		
CFO / Director of Finance	-				-									-
Operation / Business Manager	-				-			12			120			-
Administrative Staff	18.00	1,148,521	165,000			165,000		-	165,000		-	165,000		
TOTAL ADMINISTRATIVE STAFF	24.00	1,987,676	371,750	-	-	371,750	-	-	371,750	(=)	-	371,750	-	
INSTRUCTIONAL PERSONNEL COSTS														
Teachers - Regular	38.00	2,696,635	542,500		-	542,500		-	542,500		(-)	542,500		-
Teachers - SPED	1.00	71,217	17,750		-	17,750			17,750			17,750		-
Substitute Teachers	1.00	44,768	13,750		-	13,750		14	13,750		-	13,750		-
Teaching Assistants	34.00	852,367	187,500		-	187,500		-	187,500		( <u>-</u> .	187,500		
Specialty Teachers	9.00	620,057	156,250		=	156,250		-	156,250		-	156,250		-
Aides		447.400	00.750		-	00.750		-	00.750		-	00.750		
Therapists & Counselors Other	5.00	447,106 323,124	93,750 181,520		-	93,750 181,520		1.7	93,750 181,520		-	93,750 181,520		
	94.00	5,055,274	1,193,020		-	1,193,020	556		1,193,020			1,193,020		-
TOTAL INSTRUCTIONAL	54.00	3,033,274	1,195,020		-	1,195,020	-	-	1,195,020			1,193,020		
NON-INSTRUCTIONAL PERSONNEL COSTS														
Nurse	2.00	106,476	26,619		-	26,619		12	26,619		12	26,619		-
Librarian	1.00	61,749	15,437		-	15,437			15,437		-	15,437		-
Custodian	9.00	458,976	128,835		-	128,835			128,835		-	128,835		-
Security	2.00	88,549	24,589		-	24,589		r=	24,589		-	24,589		-
Other					-						-			<u> </u>
TOTAL NON-INSTRUCTIONAL	14.00	715,750	195,480	-		195,480		-	195,480	-	-	195,480	-	-
SUBTOTAL PERSONNEL SERVICE COSTS	132.00	7,758,700	1,760,250	72	-	1,760,250	r <u>u</u>	12	1,760,250	21		1,760,250	=	-
PAYROLL TAXES AND BENEFITS														
Payroll Taxes		644,689	153,000		- 1	153,000		12	153,000		~	153,000		-
Fringe / Employee Benefits		1,114,305	410,800		-	410,800		-	410,800		-	410,800		-
Retirement / Pension		782,036	177,250		-	177,250		-	177,250		-	177,250		-
TOTAL PAYROLL TAXES AND BENEFITS		2,541,030	741,050	52	-	741,050		LE.	741,050	-	10)	741,050	-	_
TOTAL PERSONNEL SERVICE COSTS	132.00	10,299,730	2,501,300	-	-	2,501,300	-	-	2,501,300	-	:=:	2,501,300	-	
CONTRACTED SERVICES														
Accounting / Audit		49,600	15,000		_	15,000		-	15,000		1	15,000		-
Legal		53,918	15,000		-	15,000		12	15,000		-	15,000		-
Management Company Fee					-			-			-			,
Nurse Services					-			15			1.5			
Food Service / School Lunch		220,519	105,000		-	105,000		124	105,000		-	105,000		-
Payroll Services		63,389	13,750		-	13,750			13,750		-	13,750		-
Special Ed Services					-			-			-			
Titlement Services (i.e. Title I)		424.242	22.22		-	77.554		-	77.774		-	77.774		
Other Purchased / Professional / Consulting		434,219	77,750		-	77,750		-	77,750			77,750		
TOTAL CONTRACTED SERVICES		821,645	226,500	1.0	-	226,500	-	-	226,500	-1	( <del>-</del> .	226,500	-	

					ROOSEVELT	CHII DREN	I'S ACADEMY	/ CHARTER S	CHOOL				
					KOOSEVEE				CHOOL				
						Budget	/ Operating	Plan					
							2021-22						
Total Revenue	15,511,187	3,258,669	-	-	3,258,669	55	-	3,258,669		·-	3,258,669	( <del>-</del> )	-1
Total Expenses	14,350,269	3,258,669	_	-	3,258,669			3,258,669	-	-	3,258,669	-	-
Net Income	1,160,918	(0)	_	-1	(0)	-	-	(0)	1-		(0)	-	_
Actual Student Enrollment	708	635		-	COF	15		635	150		635	-	-
	Dulan Vara Astrol	1.1.0		0/20	2-40-	10/1	12/21	2-4	D	2/21	441.0		c /20
	Prior Year Actual	1st C	Quarter - 7/1 -	9/30	Zna Qi	ıarter - 10/1 -	12/31	3ra (	Quarter - 1/1 -	3/31	4tn C	(uarter - 4/1 -	6/30
	2020-21												
	Revenue Per	Original	Revised		Original	Revised		Original	Revised		Original	Revised	
	Pupil	Budget	Budget	Variance	Budget	Budget	Variance	Budget	Budget	Variance	Budget	Budget	Variance
SCHOOL OPERATIONS													
Board Expenses	3,058	2,500		- 1	2,500		i. <del>-</del>	2,500		-	2,500		-
Classroom / Teaching Supplies & Materials	11,499	12,500		-	12,500		-	12,500		120	12,500		-
Special Ed Supplies & Materials				-						-			-
Textbooks / Workbooks	24,062	13,750		-	13,750		-	13,750			13,750		-
Supplies & Materials other				-			12			1=			-
Equipment / Furniture	4,623	3,750		-	3,750		-	3,750		(=)	3,750		-
Telephone	67,706	17,500		-	17,500		-	17,500		-	17,500		-
Technology				-			-			1-1			-
Student Testing & Assessment	21,924	12,500		-	12,500		i. <del>-</del>	12,500		1-1	12,500		-
Field Trips	118,088	17,500		-	17,500		12	17,500		12	17,500		-
Transportation (student)	3,369	1,250		-	1,250		(=	1,250			1,250		-
Student Services - other	27,499	5,000		-	5,000			5,000		1.5	5,000		_
Office Expense	95,024	22,500		-	22,500		194	22,500		( <u>**</u> )	22,500		_
Staff Development	39,159	15,000		-	15,000		-	15,000		t <del>=</del> .	15,000		-
Staff Recruitment	278,396	54,500		-	54,500		-	54,500		-	54,500		-
Student Recruitment / Marketing	5,850	2,500		-	2,500		-	2,500		( <b>=</b> )	2,500		_
School Meals / Lunch				-			1.5			1.5			-
Travel (Staff)	2,308	3,750		-	3,750		12	3,750		121	3,750		_
Fundraising	4,714			-			-			-			-
Other	102,888	31,494			31,494		1.5	31,494			31,494		_
TOTAL SCHOOL OPERATIONS	810,167	215,994	-	-	215,994	-	i-	215,994	-	-	215,994		-
FACULTY ODERATION & MANINTENIANCE													
FACILITY OPERATION & MAINTENANCE	142.620	27.500			27.500	)		27.500			27.500		
Insurance	142,628	37,500		-	37,500			37,500			37,500		-
Janitorial	63,216	18,750	<u> </u>	-	18,750		-	18,750		-	18,750		-
Building and Land Rent / Lease / Facility Finance Interest	497,876	122,500.00	<u> </u>	-	122,500		-	122,500		-	122,500		
Repairs & Maintenance	239,145	43,375		-	43,375		-	43,375			43,375		-
Equipment / Furniture	02.046	3E 000		-	35,000		-	3E 000		1-1	25.000		
Security	93,946	25,000		-	25,000		1.7	25,000		(=)	25,000		
Utilities	278,020	67,750			67,750		1-	67,750			67,750		
TOTAL FACILITY OPERATION & MAINTENANCE	1,314,831	314,875	1.5	-	314,875	170)		314,875	-	5,	314,875	=	
DEPRECIATION & AMORTIZATION	556,197						-			-			-
COVID-19 / CONTINGENCY	547,699	9					-			2			
DEFERRED RENT	347,033						-						
TOTAL EXPENSES	14,350,269	3,258,669	14		3,258,669	-	-	3,258,669		-	3,258,669	H	
		· · · · · · · · · · · · · · · · · · ·											
NET INCOME	1,160,918	(0)	82	-	(0)	120	112	(0)	120	12	(0)	=	-

	ROOSEVELT CHILDREN'S ACADEMY CHARTER SCHOOL												
						Budget	/ Operating	Plan					
							2021-22						
Total Revenue	15,511,187	3,258,669	=	-	3,258,669	-		3,258,669	-	( <del>=</del> )	3,258,669	<del>-</del> 0	-
Total Expenses	14,350,269	3,258,669	-	-	3,258,669	1-	-	3,258,669	-	-	3,258,669	-	
Net Income	1,160,918	(0)	-	-	(0)	:-	-	(0)	-	-	(0)	-	
Actual Student Enrollment	708	635	=	-	635	95	10.00	635	15.	-	635	<u>-</u>	
	Prior Year Actual	1st C	Quarter - 7/1 -	9/30	2nd Q	uarter - 10/1 -	12/31	3rd C	Quarter - 1/1 -	3/31	4th C	Quarter - 4/1 -	6/30
	2020-21						-					2 50	-
	Revenue Per	er Original Revised				Revised		Original	Revised		Original	Revised	
	Pupil	Budget	Budget	Variance	Original Budget	Budget	Variance	Budget	Budget	Variance	Budget	Budget	Variance
		24484	2821		200800	2821		Dunger	2821		Dunger	Dunger	
ENROLLMENT - *School Districts Are Linked To Above Entries*													
Number of Districts:	27	27	-	-	27	-	1-	27		-	27	- 1	
ROOSEVELT UFSD	271	246	-	-	246	12	-	246	-	-	246	-	
HEMPSTEAD UFSD	213	188	-	-	188		-	188	-	-	188	-	
UNIONDALE UFSD	81	61	-	-	61			61	:=x	-	61	-	
WESTBURY UFSD	39	39	-	-	39	-	12	39	-	-	39	- 1	
FREEPORT UFSD	34	33	-	-	33	1-	(-)	33	1-1	-	33	- 1	
AMITYVILLE UFSD	11	10	=	-	10	-	1.5	10	_	-	10	-	
BALDWIN UFSD	11	10	-	-	10	-	F=	10	-	-	10	-	
BRENTWOOD UFSD	4	4	-	-	4			4	-		4	- ]	
CENTRAL ISLIP UFSD	1	1	-	-	1	12	-	1	-	-	1	-	
COPIAGUE UFSD	3	3	-	-	3	(-	1-	3	-	0=1	3	-	
EAST MEADOW UFSD	3	3		_	3	1.5	1.5	3	<u>:=</u> 1	-	3	-	
FRANKLIN SQUARE UFSD	1	1	-	-	1	72	12	1	=	-	1	=	
HARBORFIELDS CSD	1	1	-	-	1		(-	1	i=1	-	1	- ]	
HICKSVILLE UFSD	1	1	=	-	1	-	1.5	1		-	1		
LONG BEACH CITY SD	2	2	-	-	2	1=	12	2	-	-	2	-	
ALL OTHER School Districts: ( Weighted Avg )	32	32	=	-	32		1-	32	1.50	1-1	32	:=:	
TOTAL ENROLLMENT	708	635			635			635		<u> </u>	635		
REVENUE PER PUPIL	21,908	5,132	_	_	5,132	-	7-	5,132			5,132	_	
NEVEROL FER POPIL		3,132	<u>-</u>										
EXPENSES PER PUPIL	20,269	5,132	-	_	5,132			5,132		-	5,132	-	

		l		ROOSEVI	LT CHILDRE	N'S ACADEMY	Y CHARTER SCHOOL
			Budget	/ Operatin	g Plan	- 1	
						2021-22	
otal Revenue		13,034,675	13,034,675		(2,476,512)	(2,476,512)	
otal Expenses		13,034,676	13,034,676	-	1,315,593	1,315,593	
let Income		(1)	(1)	*	(1,160,919)	(1,160,919)	
ctual Student Enrollment							
					2/45		
		1	Total Year		I 1	ANCE	
					Original	Revised	DESCRIPTION OF ACCUMENTIONS
		Original	Revised		Budget vs. PY	S. O. L. St. Co.	DESCRIPTION OF ASSUMPTIONS
		Budget	Budget	Variance	Budget	Budget	
EVENUE							
REVENUES FROM STATE SOURCES	2021-22	l					
Per Pupil Revenue	Per Pupil Rate	l					
ROOSEVELT UFSD	18,366	4,518,036	4,518,036	-	(387,770)	(387,770)	
HEMPSTEAD UFSD	21,120	3,970,560	3,970,560		(216,692)	(216,692)	
UNIONDALE UFSD	22,330	1,362,130	1,362,130	-	(386,091)	(386,091)	
WESTBURY UFSD	21,161	825,279	825,279	-	29,771	29,771	
FREEPORT UFSD	17,321	571,593	571,593		(3,865)	(3,865)	
AMITYVILLE UFSD	18,697	186,970	186,970	-	(22,472)	(22,472)	
BALDWIN UFSD	16,626	166,260	166,260	-	(12,886)	(12,886)	
BRENTWOOD UFSD	15,827	63,308	63,308	-	2,488	2,488	
CENTRAL ISLIP UFSD	22,398	22,398	22,398		274	274	
COPIAGUE UFSD	17,014	51,042	51,042	-	1,758	1,758	
EAST MEADOW UFSD	16,940	50,820	50,820	=	2,041	2,041	
FRANKLIN SQUARE UFSD	14,514	14,514	14,514	-	432	432	
HARBORFIELDS CSD	15,168	15,168	15,168	-	3,298	3,298	
HICKSVILLE UFSD	16,328	16,328	16,328	-	462	462	
LONG BEACH CITY SD	23,143	46,286	46,286	-	490	490	
ALL OTHER School Districts: ( Weighted Avg )	18,593	594,963	594,963	-	5,055	5,055	
TOTAL Per Pupil Revenue (Weighted Average Per	19,647	12,475,655	12,475,655	-	(983,707)	(983,707)	
Pupil Funding)		100 (100 100 100 100	South County to County to the		Carrie Visit Carrie		
Special Education Revenue			-	-	-	-	
Grants		<del></del>					
Stimulus  DVCD /Department of Youth and Community Daysle	nmont)		-	-	-		
DYCD (Department of Youth and Community Develo Other	pment)	-	-		_		
NYC DoE Rental Assistance							
Other		1,592	1,592	-	(1,653)	(1,653)	
TOTAL REVENUE FROM STATE SOURCES		12,477,247	12,477,247		(985,360)	(985,360)	
TO THE REVENUE TROW STATE SOURCES		12,477,247	12,477,247		(383,300)	(383,300)	
REVENUE FROM FEDERAL FUNDING							
IDEA Special Needs		-1	- T	=	-		
Title I		138,356	138,356	-	(2,363)	(2,363)	
Title Funding - Other		15,696	15,696	-	(984)	(984)	
School Food Service (Free Lunch)		222,000	222,000	-	118,186	118,186	
Grants							
Charter School Program (CSP) Planning & Implement	tation	=	-	-	-	12	
Other		85,376	85,376		49,803	49,803	
Other			-	-	(1,633,286)	(1,633,286)	
TOTAL REVENUE FROM FEDERAL SOURCES		461,428	461,428	-	(1,468,644)	(1,468,644)	
LOCAL and OTHER REVENUE							
Contributions and Donations		5,000	5,000		5,000	5,000	
Fundraising		15,000	15,000	=	(3,991)	(3,991)	
Erate Reimbursement		24,000	24,000	-	-	-	
Earnings on Investments		-	[2] [3]	-		-	
Interest Income		48,000	48,000	-	(17,825)	(17,825)	
		3,000	3,000	-	(277)	(277)	
Food Service (Income from meals)							
Food Service (Income from meals) Text Book			0.00		/m =	1 m	
Food Service (Income from meals) Text Book OTHER		1,000	1,000	-	(5,415)	(5,415)	
Food Service (Income from meals) Text Book		1,000 96,000	1,000 96,000		(5,415) (22,508)	(5,415) (22,508)	

				ROOSEVI	LT CHILDRE	N'S ACADEM	Y CHARTER SCHOOL
			Budget	/ Operatin	g Plan		
						2021-22	
Total Revenue		12 024 675	12 024 675		/2 A76 F12\	(2 476 512)	
		13,034,675	13,034,675		(2,476,512)	50 May 2000 5000	
Total Expenses		13,034,676	13,034,676	-	1,315,593	1,315,593	
Net Income Actual Student Enrollment		(1)	(1)		(1,160,919)	(1,160,919)	
Actual Student Enrollment							
			Total Year		VARI	ANCE	
		Ī			Original	Revised	
		Original	Revised		Budget vs. PY		DESCRIPTION OF ASSUMPTIONS
		Budget	Budget	Variance	Budget	Budget	
XPENSES	A N						
ADMINISTRATIVE STAFF PERSONNEL COSTS	Avg. No. of						
Evacutiva Managament	Positions 1.00	180,000	180,000		15.025	15,935	
Executive Management Instructional Management	3.00	472,000	472,000	-	15,935 (12,021)	(12,021)	
Deans, Directors & Coordinators	2.00	175,000	175,000		8,241	8,241	
CFO / Director of Finance	-	- 175,500			-		
Operation / Business Manager	-	-	-	-	-	-	
Administrative Staff	18.00	660,000	660,000	-	488,521	488,521	
TOTAL ADMINISTRATIVE STAFF	24.00	1,487,000	1,487,000	-	500,676	500,676	
INSTRUCTIONAL PERSONNEL COSTS							
Teachers - Regular	38.00	2,170,000	2,170,000	-	526,635	526,635	
Teachers - SPED	1.00	71,000	71,000		217	217	
Substitute Teachers	1.00	55,000	55,000	-	(10,232)	(10,232)	
Teaching Assistants	34.00	750,000	750,000	-	102,367	102,367	
Specialty Teachers Aides	9.00	625,000	625,000	-	(4,943)	(4,943)	
Therapists & Counselors	5.00	375,000	375,000		72,106	72,106	
Other	6.00	726,080	726,080	-	(402,956)	(402,956)	
TOTAL INSTRUCTIONAL	94.00	4,772,080	4,772,080		283,194	283,194	
					,		
NON-INSTRUCTIONAL PERSONNEL COSTS							
Nurse	2.00	106,476	106,476	-	-	12	
Librarian	1.00	61,748	61,748	-	1	1	
Custodian	9.00	515,340	515,340	-	(56,364)	(56,364)	
Security	2.00	98,356	98,356	-	(9,807)	(9,807)	
Other TOTAL NON INSTRUCTIONAL	14.00	701 020	701 020	-	/CC 170\	(CC 170)	
TOTAL NON-INSTRUCTIONAL	14.00	781,920	781,920	-	(66,170)	(66,170)	
SUBTOTAL PERSONNEL SERVICE COSTS	132.00	7,041,000	7,041,000	-	717,700	717,700	
		.,,	,,,-		, , , , ,	. 2. ,. 33	
PAYROLL TAXES AND BENEFITS							
Payroll Taxes		612,000	612,000	=	32,689	32,689	
Fringe / Employee Benefits		1,643,200	1,643,200	-	(528,895)	(528,895)	
Retirement / Pension		709,000	709,000	-	73,036	73,036	
TOTAL PAYROLL TAXES AND BENEFITS		2,964,200	2,964,200	-	(423,170)	(423,170)	
TOTAL PERSONNEL SERVICE COSTS	132.00	10,005,200	10,005,200	-	294,530	294,530	
CONTRACTED CERVICES							
CONTRACTED SERVICES		60,000	CO 000		(10.400)	(10.400)	
Accounting / Audit		60,000	60,000 60,000	-	(10,400) (6,082)	(10,400) (6,082)	
Legal Management Company Fee		50,000	- 00,000	-	(6,082)	(0,082)	
Nurse Services		-	-				
Food Service / School Lunch		420,000	420,000		(199,481)	(199,481)	
Payroll Services		55,000	55,000	-	8,389	8,389	
Special Ed Services		•	-	ŀ		-	
Titlement Services (i.e. Title I)		-1	-	-	-	1-	
Other Purchased / Professional / Consulting		311,000	311,000		123,219	123,219	
TOTAL CONTRACTED SERVICES		906,000	906,000	-	(84,355)	(84,355)	

#### ROOSEVELT CHILDREN'S ACADEMY CHARTER SCHOOL **Budget / Operating Plan** 2021-22 Total Revenue (2,476,512)13,034,675 13,034,675 (2,476,512) Total Expenses 13,034,676 13,034,676 1,315,593 1,315,593 Net Income (1) (1,160,919) (1,160,919)(1)**Actual Student Enrollment Total Year** VARIANCE Original Revised Original Revised Budget vs. PY Budget vs. PY **Budget** Budget Variance Budget **Budget** SCHOOL OPERATIONS 10,000 (6,942)10,000 (6,942)**Board Expenses** (38,501)50,000 50,000 (38,501)Classroom / Teaching Supplies & Materials Special Ed Supplies & Materials 55,000 55,000 (30,938)(30,938)Textbooks / Workbooks Supplies & Materials other Equipment / Furniture 15,000 15,000 (10,377)(10,377)Telephone 70,000 70,000 (2,294)(2,294)Technology 50,000 50,000 (28,076)(28,076)Student Testing & Assessment 70,000 70,000 48,088 48,088 Field Trips Transportation (student) 5,000 5,000 (1,631)(1,631)20,000 Student Services - other 20,000 7,499 7,499 Office Expense 90,000 90,000 5,024 5,024 Staff Development (20,841)60,000 60,000 (20,841)Staff Recruitment 218,000 218,000 60,396 60,396 10,000 (4,150)(4,150)Student Recruitment / Marketing 10,000 School Meals / Lunch Travel (Staff) 15,000 15,000 (12,692)(12,692)4,714 4,714 Fundraising 125,976 125,976 (23,088)(23,088)Other **TOTAL SCHOOL OPERATIONS** 863,976 863,976 (53,809)(53,809)**FACILITY OPERATION & MAINTENANCE** 150,000 150,000 (7,372)(7,372)Insurance 75,000 75,000 (11,784)(11,784)**Janitorial** Building and Land Rent / Lease / Facility Finance Interest 490,000 490,000 7,876 7,876 Repairs & Maintenance 173,500 173,500 65,645 65,645 **Equipment / Furniture** 100,000 100,000 (6,054)(6,054)Security 271,000 271,000 7,020 7,020 Utilities TOTAL FACILITY OPERATION & MAINTENANCE 1,259,500 1,259,500 55,331 55,331 **DEPRECIATION & AMORTIZATION** 556,197 556,197 COVID-19 / CONTINGENCY 547,699 547,699 **DEFERRED RENT** TOTAL EXPENSES 13,034,676 13,034,676 1,315,593 1,315,593

## DESCRIPTION OF ASSUMPTIONS

(1)

(1)

NET INCOME

(1,160,919) (1,160,919)

	T		ROOSEV	ELT CHILDRE	N'S ACADEN	1Y CHARTER SCHOOL
		Budget	/ Operatin			
			5		2021-22	ı
Total Revenue	13,034,675	13,034,675		(2,476,512)	(2,476,512)	
Total Expenses	13,034,676	13,034,676	-	1,315,593	1,315,593	
Net Income	(1)	(1)	-	(1,160,919)		
Actual Student Enrollment						
		TILLY			ANICE	
		Total Year		VARI	Ĭ	
				Original	Revised	DESCRIPTION OF ASSUMPTIONS
	Original	Revised		Budget vs. PY		DESCRIPTION OF ASSUMPTIONS
	Budget	Budget	Variance	Budget	Budget	
ENROLLMENT - *School Districts Are Linked To Above Entries*						
Number of Districts:						
ROOSEVELT UFSD						
HEMPSTEAD UFSD						
UNIONDALE UFSD						
WESTBURY UFSD						
FREEPORT UFSD						
AMITYVILLE UFSD						
BALDWIN UFSD						
BRENTWOOD UFSD						
CENTRAL ISLIP UFSD						
COPIAGUE UFSD						
EAST MEADOW UFSD						
FRANKLIN SQUARE UFSD						
HARBORFIELDS CSD						
HICKSVILLE UFSD						
LONG BEACH CITY SD						
ALL OTHER School Districts: ( Weighted Avg )						
TOTAL ENROLLMENT						
REVENUE PER PUPIL						
EXPENSES PER PUPIL						

	T				ROOSEVEL	T CHILDREN	'S ACADEM'	CHARTER S	CHOOL					
							/ Operating							
							2021-22	. idii						
						2021-22								
Total Revenue	15,511,187	3,258,669	-	-	3,258,669	i.e.	-	3,258,669		1-	3,258,669	-	-	13,034,675
Total Expenses	14,350,269	3,258,669	_	-	3,258,669	-	:-	3,258,669	(=)	-	3,258,669	-	-	13,034,676
Net Income	1,160,918	(0)	_	-	(0)		-	(0)		-	(0)	-	-	(1)
Actual Student Enrollment	708	635	=	-	635	1,50	-	635	-	-	635	5-0	-	
	Prior Year Actual	1et O	uarter - 7/1 -	9/30	2nd O	uarter - 10/1 -	12/31	3rd (	Quarter - 1/1 -	3/31	Ath (	Duarter - 4/1 -	6/30	-
	2020-21													
	Revenue Per	Original	Revised		Original	Revised		Original	Revised		Original	Revised		Original
	Pupil	Budget	Budget	Variance	Budget	Budget	Variance	Budget	Budget	Variance	Budget	Budget	Variance	Budget
CASH FLOW ADJUSTMENTS												-1100		
OPERATING ACTIVITIES {enter descriptions below }														1
Example - Add Back Depreciation	-	-	-	-	-	X=	-	1-7	:-	1=1	-	-	-	-
Other	-	:-	2	-	-	1.5	-	-	-	ı.e.	-	-	-	-
Total Operating Activities	-	-	=	:=1	=	(-	-	-	1-1	=		-	-	-
INVESTMENT ACTIVITIES {enter descriptions below }														
Example - Subtract Property and Equipment Expenditures		-		-	-	) <del>-</del>	-	3	-	9			-	-
Other	(4)	-		-	-	3 <del>-</del>	-	-	-	-	-	-	-	-
Total Investment Activities	-		=	:=::	:-	E	-	-	-	=	-	=	2.5	
FINANCING ACTIVITIES {enter descriptions below }														<del></del>
Example - Add Expected Proceeds from a Loan or Line of Credit	-	-	-	-	-	>=	-	-	-	-	-	=(	-	-
Other		35.	泰	-	5.	0.5	-	7.0	<u></u>		-	<b></b>	-	_
Total Financing Activities		-	=	-	-	-	-	-	-	-	-	-	-	
Total Cash Flow Adjustments	-	-		-	-	15	-	-	-	-	5/	-		
NET INCOME	1,160,918	(0)	-	•	(0)		-	(0)	-	-	(0)	<b></b>	(#.	(1)
Beginning Cash Balance	-	1,160,918	-	-	1,160,918	×	-	1,160,918	-		1,160,917	-	-	1,160,918
ENDING CASH BALANCE	1.160.918	1,160,918	=	-	1,160,918	12	-	1,160,917	-	71 <u>2</u>	1,160,917	-	-	1,160,917

		ROOSEVI	IT CHILDRE	N'S ACADEM	IY CHARTER SCHOOL
	Rudget	/ Operatin		V 3 ACADEIV	T CHARTER SCHOOL
	Duuget	/ Operatiii	griaii	2021-22	
				2021-22	
Total Revenue	13,034,675	=	(2,476,512)	(2,476,512)	
Total Expenses	13,034,676	-	1,315,593	1,315,593	
Net Income	(1)	-	(1,160,919)	(1,160,919)	
Actual Student Enrollment			Į, J		
	Total Year		VARIA	NCE	
	Total Teal		Original	Revised	
	Revised		Budget vs. PY		DESCRIPTION OF ASSUMPTIONS
	Budget	Variance	Budget	Budget	
CASH FLOW ADJUSTMENTS					
OPERATING ACTIVITIES {enter descriptions below }					
Example - Add Back Depreciation	-		-	1-	
Other T. L. C	-		1.5	1.5	
Total Operating Activities INVESTMENT ACTIVITIES {enter descriptions below }		-			
Example - Subtract Property and Equipment Expenditures	-	-	-	-	
Other	-	-	-	-	
Total Investment Activities		-	1:-	-	
FINANCING ACTIVITIES {enter descriptions below }					
Example - Add Expected Proceeds from a Loan or Line of Credit	-	-	-	-	
Other	-	.78	-	15	
Total Financing Activities	-	-	-	-	
Total Cash Flow Adjustments	-	-		-	
NET INCOME	(1)	-	(1,160,919)	(1,160,919)	
Seginning Cash Balance	1,160,918	-	1,160,918	1,160,918	
ENDING CASH BALANCE	1,160,917	Test	(1)	(1)	

## ROOSEVELT CHILDREN'S ACADEMY CHARTER SCHOOL BALANCE SHEET 2021-22

		Prior Year	Q1	Q2	Q3	Q4
		2020-21	As of 9/30	As of 12/31	As of 3/31	As of 6/30
	<u>ASSETS</u>					
CURRENT ACCETS						
Current Assets  Cash and cash equivalents		16,035,121	_	_	- 1	-
Grants and contracts receivable		3,999,422	-	-	-	-
Accounts receivables		-	-	-	-	-
Prepaid Expenses		244,166	-	-	-	-
Contributions and other receivables		-	-	-		-
	TOTAL CURRENT ASSETS	20,278,709	-	-	-	-
PROPERTY, BUILDING AND EQUIPMENT,	, net	9,181,940	-	-	-	-
OTHER ASSETS		283,445		-		-
	TOTAL ASSETS	29,744,094		-	-	<u>-</u>
LIABILITIE	S AND NET ASSETS					
CURRENT LIABILITIES						
Accounts payable and accrued expens	ses	2,405	-	-	-	-
Accrued payroll and benefits Deferred Revenue		1,125,883	-	-	-	-
Current maturities of long-term debt			<u> </u>	-	-	-
Short Term Debt - Bonds, Notes Payal		-	-	-	-	-
Other		2,324,937	-	-		-
	TOTAL CURRENT LIABILITIES	3,453,225	-	-	-	-
LONG-TERM DEBT and NOTES PAYABLE,	net current maturities	-				-
	TOTAL LIABILITIES	3,453,225	_	_	_	_
		3,133,223				
NET ASSETS						
Unrestricted		26,206,195	-	-	-	-
Temporarily restricted		84,674	-			-
	TOTAL NET ASSETS	26,290,869				
	TOTAL LIABILITIES AND NET ASSETS	29,744,094				<u>-</u>

					RC				ARTER SCHO	OL			
						1	Budget / Ope	erating Plan	ı .				
		_					2021	-22					
Total Revenue		-	3,258,669	150	-	3,258,669	-	=	3,258,669	-	=	3,258,669	
Total Expenses		-	3,258,669	15.	-	3,258,669	-	·	3,258,669	-	E-2	3,258,669	
Net Income			(0)	: <del>-</del>	-	(0)	:-	-	(0)	-	-	(0)	
Actual Student Enrollment		_	635	<b>(2</b> )	2	635	-		635	-	20	635	
		1et	Quarter - 7/1 - 9	2/30	2nd ()	uarter - 10/1 - 1	12/31	3rd	Quarter - 1/1 - 3	2/31	/lth	Quarter - 4/1 -	6/30
*NOTE: Enrollment, Revenue and Expediture Data IN the 'Total and \	Variance Analysis'	130	quarter - 7/1 - 3	7,50	Zilu Q	(durter - 10/1	12,31	Siu	Quarter - 1/1 - 3	,,51	401	Quarter - 4/1	0,30
Section is Based on LAST ACTUAL Quarter Completed	d		Current			Current			Current			Current	
		Actual	Budget	Variance	Actual	Budget	Variance	Actual	Budget	Variance	Actual	Budget	Variance
REVENUE													
REVENUES FROM STATE SOURCES	2021-22												
Per Pupil Revenue	Per Pupil Rate									-	9-		
ROOSEVELT UFSD	18,366		1,129,509	-		1,129,509	-		1,129,509	-		1,129,509	
HEMPSTEAD UFSD	21,120		992,640	1=		992,640	1-		992,640			992,640	
UNIONDALE UFSD	22,330		340,533	1-		340,533	-		340,533	1-		340,533	
WESTBURY UFSD	21,161		206,320	-		206,320	-		206,320	-		206,320	
FREEPORT UFSD	17,321		142,898	-		142,898	-		142,898	5-		142,898	
AMITYVILLE UFSD	18,697		46,743	-		46,743	-		46,743			46,743	
BALDWIN UFSD	16,626		41,565	-	3	41,565	-		41,565			41,565	
BRENTWOOD UFSD	15,827		15,827			15,827	-		15,827			15,827	
							-				2		
CENTRAL ISLIP UFSD	22,398		5,600	1.5		5,600	-		5,600		8	5,600	
COPIAGUE UFSD	17,014		12,761	-		12,761	-		12,761	-		12,761	
EAST MEADOW UFSD	16,940		12,705	-		12,705	-		12,705	-		12,705	
FRANKLIN SQUARE UFSD	14,514		3,629	55.		3,629	-		3,629	-		3,629	
HARBORFIELDS CSD	15,168		3,792	5=0		3,792	S=		3,792	S=		3,792	
HICKSVILLE UFSD	16,328		4,082	-		4,082	-		4,082	-		4,082	
LONG BEACH CITY SD	23,143		11,572	18		11,572	<b>E</b>		11,572	-		11,572	
ALL OTHER School Districts: ( Count = 12 )	18,593		148,741	1=		148,741	-		148,741	-		148,741	
TOTAL Per Pupil Revenue (Weighted Average Per Pupil Funding)	19,647	-	3,118,914	-	-	3,118,914	-	-	3,118,914	-	-	3,118,914	
Special Education Revenue			-	14		-	-		-	-		-	
Grants													
Stimulus				-		-	-			-		2	
DYCD (Department of Youth and Community Development)			- 1	-		- 1	-		- 1	1=		-	
Other			-	_		_	-		_	_		_	
NYC DoE Rental Assistance			-			-	-					_	
			398			398	-		398			398	
Other TOTAL REVENUE FROM STATE SOURCES		_	3,119,312	-	_	3,119,312	-	_	3,119,312		_	3,119,312	
REVENUE FROM FEDERAL FUNDING			3,113,312			3,113,312			0,113,312			0,113,312	
IDEA Special Needs			- 1	12		- 1	-1			-		_	
Title I			34,589	-		34,589	-		34,589			34,589	
Title Funding - Other			3,924			3,924	-		3,924			3,924	
School Food Service (Free Lunch)			55,500			55,500	-		55,500			55,500	
Grants			33,300			33,300			33,300			33,300	
Charter School Program (CSP) Planning & Implementation				250		= [	100			101		10	
Other			21,344			21,344	-		21,344	-		21,344	
			21,344			21,544	-		21,344	-		21,344	
Other TOTAL REVENUE FROM FEDERAL SOURCES			115,357		_	115,357		_	115,357		_	115,357	
TO THE REVENUE TROWT EBERNE SOURCES			113,337			113,337			113,337			113,337	<u>                                     </u>
LOCAL and OTHER REVENUE													
Contributions and Donations			1,250			1,250	-		1,250	-		1,250	
Fundraising			3,750	15		3,750	-		3,750			3,750	
Erate Reimbursement			6,000	1=		6,000	1-		6,000	1-		6,000	
Earnings on Investments			-			-	-		-	-		-	
Interest Income			12,000			12,000			12,000			12,000	
Food Service (Income from meals)			750	:-		750	-		750	-		750	
Text Book			730			730	-		730			750	
			250	2.5		250	-		250	-		250	
OTHER TOTAL REVENUE FROM LOCAL and OTHER SOURCES		_	24,000	12	<u>-</u>	24,000	-	-	24,000		-	24,000	
			2.,500	A2.5				200	2.,300		200	2.,500	
OTAL REVENUE			3,258,669		_	3,258,669	-	-	3,258,669	-	-1	3,258,669	

					RC	OSEVELT CH	ILDREN'S AC	ADEMY CH	ARTER SCHO	OL			
							Budget / Op	erating Plan	E				
							2021	L-22					
Total Revenue			3,258,669		=	3,258,669	-	=	3,258,669	-	=	3,258,669	1.5
Total Expenses		-	3,258,669		-	3,258,669	-	-	3,258,669		-	3,258,669	=
Net Income		-	(0)	:=:	-	(0)	-	-	(0)	-	_	(0)	Q.E.
Actual Student Enrollment		-	635	120	<u>12</u> 4	635	62"	20	635	NEW YEAR		635	12
		1st	Quarter - 7/1 - 9	9/30	2nd Q	uarter - 10/1 - :	12/31	3rd	Quarter - 1/1 - 3	3/31	4th C	Quarter - 4/1 -	6/30
*NOTE: Enrollment, Revenue and Expediture Data IN the 'Total an	SALE DESCRIPTION OF THE PROPERTY OF THE PROPER												
Section is Based on LAST ACTUAL Quarter Comple	ted		C						C				
		Actual	Current Budget	Variance	Actual	Current Budget	Variance	Actual	Current Budget	Variance	Actual	Current Budget	Variance
		Actual	buuget	Variance	Actual	Buuget	Variance	Actual	Buuget	Variance	Actual	Buuget	Variance
EXPENSES	Quarter 0												
ADMINISTRATIVE STAFF PERSONNEL COSTS	No. of Positions		45.000			45.000			45.000			45.000	
Executive Management Instructional Management			45,000 118,000	-		45,000 118,000	-		45,000 118,000	-		45,000 118,000	-
Deans, Directors & Coordinators			43,750			43,750	-		43,750	-		43,750	-
CFO / Director of Finance			-13,730	-			-		-13,730	-			
Operation / Business Manager	-		-	-		-	-		- 1	-		-	-
Administrative Staff	-		165,000	-		165,000	-		165,000			165,000	
TOTAL ADMINISTRATIVE STAFF	-	-	371,750			371,750	-	-	371,750	-	-	371,750	
INSTRUCTIONAL PERSONNEL COSTS													
Teachers - Regular	_		542,500	-		542,500	-1		542,500	-		542,500	
Teachers - SPED	-		17,750	-		17,750	-		17,750	-		17,750	-
Substitute Teachers	-		13,750	-		13,750	-		13,750	-		13,750	9-
Teaching Assistants	-		187,500	-		187,500	2.5		187,500	-		187,500	8-
Specialty Teachers	-		156,250	-		156,250	-		156,250			156,250	N-
Aides	-		-	-		-	1-		-	-		-	-
Therapists & Counselors			93,750	-		93,750	-		93,750			93,750	
Other			181,520			181,520	S=		181,520	-		181,520	
TOTAL INSTRUCTIONAL	-		1,193,020	-	-	1,193,020	-		1,193,020	-	-	1,193,020	-
NON-INSTRUCTIONAL PERSONNEL COSTS		2-					-	,-					
Nurse	-		26,619	14		26,619	-		26,619	-		26,619	-
Librarian	-		15,437	-		15,437	-		15,437	-		15,437	-
Custodian	-		128,835	i =		128,835	2.		128,835	-		128,835	8-
Security	-		24,589	-		24,589	-		24,589	-		24,589	112
Other			405 400			405.400			405 400			405 400	
TOTAL NON-INSTRUCTIONAL	-	-	195,480	-	-	195,480	-	-	195,480	-	-	195,480	-
SUBTOTAL PERSONNEL SERVICE COSTS	1.5	-	1,760,250	-	-	1,760,250	-	-	1,760,250	15	-	1,760,250	115
PAYROLL TAXES AND BENEFITS													
Payroll Taxes			153,000	15		153,000			153,000			153,000	1.5
Fringe / Employee Benefits			410,800	14		410,800	1-		410,800	-		410,800	1-
Retirement / Pension			177,250			177,250	-		177,250	-		177,250	
TOTAL PAYROLL TAXES AND BENEFITS		-	741,050	-	-	741,050	-	-	741,050		-	741,050	- II-
TOTAL PERSONNEL SERVICE COSTS	E	-	2,501,300	-	-	2,501,300	-	-	2,501,300	-	-	2,501,300	-
CONTRACTED SERVICES													
Accounting / Audit			15,000	15		15,000	-		15,000	-		15,000	
Legal			15,000	-		15,000			15,000			15,000	9
Management Company Fee			-	1.0		-			-	8.		<b>5</b> 71	8-
Nurse Services			-	-		-	-			-			
Food Service / School Lunch			105,000	-		105,000	-		105,000	-		105,000	
Payroll Services			13,750			13,750			13,750	1.5		13,750	10.5
Special Ed Services Titlement Services (i.e. Title I)			-	-		-	-		-	-		-	-
Titlement Services (i.e. Title I)			77,750			77,750	-		77,750	-		77,750	
Other Purchased / Professional / Consulting TOTAL CONTRACTED SERVICES			226,500			226,500			226,500			226,500	

Page 2 of 8

#### ROOSEVELT CHILDREN'S ACADEMY CHARTER SCHOOL **Budget / Operating Plan** 2021-22 **Total Revenue** 3,258,669 3,258,669 3,258,669 3,258,669 3,258,669 **Total Expenses** 3,258,669 3,258,669 3,258,669 Net Income (0)(0) (0)(0)**Actual Student Enrollment** 635 635 635 635 1st Quarter - 7/1 - 9/30 2nd Quarter - 10/1 - 12/31 4th Quarter - 4/1 - 6/30 3rd Quarter - 1/1 - 3/31 \*NOTE: Enrollment, Revenue and Expediture Data IN the 'Total and Variance Analysis' Section is Based on LAST ACTUAL Quarter Completed Current Current Current Current Actual Budget Variance Actual Budget Variance Actual Budget Variance Actual Budget Variance **SCHOOL OPERATIONS** 2,500 **Board Expenses** 2,500 2,500 2,500 Classroom / Teaching Supplies & Materials 12,500 12,500 12,500 12,500 Special Ed Supplies & Materials Textbooks / Workbooks 13,750 13,750 13,750 13,750 Supplies & Materials other Equipment / Furniture 3,750 3,750 3,750 3,750 17,500 17,500 17,500 Telephone 17,500 Technology 12,500 12,500 12,500 12,500 **Student Testing & Assessment** Field Trips 17,500 17,500 17,500 17,500 Transportation (student) 1,250 1,250 1,250 1,250 5,000 5,000 5,000 Student Services - other 5,000 Office Expense 22,500 22,500 22,500 22,500 Staff Development 15,000 15,000 15,000 15,000 Staff Recruitment 54,500 54,500 54,500 54,500 Student Recruitment / Marketing 2,500 2,500 2,500 2,500 School Meals / Lunch Travel (Staff) 3,750 3,750 3,750 3,750 **Fundraising** 31,494 31,494 31,494 31,494 Other 215,994 215,994 215,994 **TOTAL SCHOOL OPERATIONS** 215,994 **FACILITY OPERATION & MAINTENANCE** 37,500 37,500 37,500 37,500 Insurance Janitorial 18,750 18,750 18,750 18,750 Building and Land Rent / Lease / Facility Finance Interest 122,500 122,500 122,500 122,500 Repairs & Maintenance 43,375 43,375 43,375 43,375 Equipment / Furniture 25,000 25,000 25,000 25,000 Security 67,750 67,750 67,750 67,750 **Utilities** 314,875 314,875 314,875 TOTAL FACILITY OPERATION & MAINTENANCE 314,875 **DEPRECIATION & AMORTIZATION** COVID-19 / CONTINGENCY **DEFERRED RENT**

3,258,669

(0)

TOTAL EXPENSES

NET INCOME

Page 3 of 8

3,258,669

(0)

3,258,669

(0)

3,258,669

(0)

#### ROOSEVELT CHILDREN'S ACADEMY CHARTER SCHOOL **Budget / Operating Plan** 2021-22 **Total Revenue** 3,258,669 3,258,669 3,258,669 3,258,669 3,258,669 **Total Expenses** 3,258,669 3,258,669 3,258,669 Net Income (0)(0)(0) Actual Student Enrollment 635 635 635 635 1st Quarter - 7/1 - 9/30 2nd Quarter - 10/1 - 12/31 3rd Quarter - 1/1 - 3/31 4th Quarter - 4/1 - 6/30 \*NOTE: Enrollment, Revenue and Expediture Data IN the 'Total and Variance Analysis' Section is Based on LAST ACTUAL Quarter Completed Current Current Current Current Actual Budget Variance Actual Budget Variance Actual Budget Variance Actual Budget Variance ENROLLMENT - \*School Districts Are Linked To Above Entries\* ROOSEVELT UFSD 246 246 246 246 **HEMPSTEAD UFSD** 188 188 188 188 UNIONDALE UFSD 61 61 61 61 WESTBURY UFSD 39 39 39 39 FREEPORT UFSD 33 33 33 33 AMITYVILLE UFSD 10 10 10 10 10 10 10 10 BALDWIN UFSD **BRENTWOOD UFSD** 4 4 4 4 CENTRAL ISLIP UFSD 1 1 1 1 COPIAGUE UFSD 3 3 3 3 EAST MEADOW UFSD 3 3 3 3 1 1 FRANKLIN SQUARE UFSD 1 1 HARBORFIELDS CSD 1 1 1 1 HICKSVILLE UFSD 1 1 1 LONG BEACH CITY SD 2 2 2 2 ALL OTHER School Districts: (Count = 12) 32 32 32 32 TOTAL ENROLLMENT 635 635 635 635 5,132 5,132 5,132 5,132 REVENUE PER PUPIL 5,132 5,132 5,132 5,132

**EXPENSES PER PUPIL** 

#### ROOSEVELT CHILDREN'S ACADEMY CHARTER SCHOOL **Budget / Operating Plan** 2021-22 13,034,675 (13,034,675) **Total Revenue** 13,034,675 (13,034,675) Total Expenses 13,034,676 13,034,676 13,034,676 13,034,676 (1) (1) Net Income 1 Actual Student Enrollment TOTALS AND VARIANCE ANALYSIS Current Actual Original Actual Actual Actual \*NOTE: Enrollment, Revenue and Expediture Data IN the 'Total and Variance Analysis' PY Actual (PY TY / Budget Budget **Actual CY** VS. VS. VS. VS. Section is Based on LAST ACTUAL Quarter Completed (Current Current Current Current (Current Original Original Original No. of COMPLETED VS. Budget Budget - TY Budget TY Actual CY Quarters) Actual PY Actual Quarter) Budget Budget - TY Budget TY Quarter) REVENUE **REVENUES FROM STATE SOURCES** 2021-22 Per Pupil Rate Per Pupil Revenue 18,366 4,518,036 (4,518,036)4,518,036 (4,518,036)ROOSEVELT UFSD 3,970,560 (3,970,560)3,970,560 (3,970,560)**HEMPSTEAD UFSD** 21,120 UNIONDALE UFSD 22,330 1,362,130 1,362,130 (1,362,130)(1,362,130)21,161 WESTBURY UFSD 825,279 (825, 279)825,279 (825,279) 17,321 571,593 (571,593 571,593 (571,593) FREEPORT UFSD 18,697 AMITYVILLE UFSD 186,970 (186,970 186,970 (186,970)166,260 **BALDWIN UFSD** 16,626 166,260 (166, 260)(166,260 15,827 63,308 63,308 (63,308) (63,308)BRENTWOOD UFSD 22,398 22,398 (22,398)22,398 (22,398)CENTRAL ISLIP UFSD 17,014 **COPIAGUE UFSD** 51,042 (51,042 51,042 (51,042)**EAST MEADOW UFSD** 16,940 50,820 (50,820 (50,820)50,820 FRANKLIN SQUARE UFSD 14,514 14,514 (14,514)14,514 (14,514)15,168 15,168 (15, 168)15,168 (15, 168)HARBORFIELDS CSD 16,328 16,328 HICKSVILLE UFSD (16,328)16,328 (16,328)23,143 46,286 (46,286) (46,286)46,286 LONG BEACH CITY SD 18,593 594,963 (594,963)594,963 (594,963) ALL OTHER School Districts: (Count = 12) TOTAL Per Pupil Revenue (Weighted Average Per Pupil Funding) 19,647 12,475,655 (12,475,655)12,475,655 (12,475,655)Special Education Revenue Grants Stimulus DYCD (Department of Youth and Community Development) Other NYC DoE Rental Assistance 1,592 (1,592)1,592 (1,592)Other TOTAL REVENUE FROM STATE SOURCES 12,477,247 (12,477,247) 12,477,247 (12,477,247) **REVENUE FROM FEDERAL FUNDING IDEA Special Needs** 138,356 (138, 356)138,356 (138, 356)Title I 15,696 Title Funding - Other (15,696)15,696 (15,696)School Food Service (Free Lunch) 222,000 (222,000)222,000 (222,000)Charter School Program (CSP) Planning & Implementation 85,376 (85,376)85,376 (85,376)Other Other TOTAL REVENUE FROM FEDERAL SOURCES 461,428 (461,428)461,428 (461,428)**LOCAL and OTHER REVENUE** 5,000 (5,000)5,000 (5,000)Contributions and Donations 15,000 15,000 (15,000)(15,000)Fundraising 24,000 (24,000)24,000 (24,000)**Erate Reimbursement** Earnings on Investments 48,000 (48,000)48,000 (48,000)Interest Income Food Service (Income from meals) 3,000 (3,000)3,000 (3,000)**Text Book** 1,000 (1,000)1,000 (1,000)OTHER TOTAL REVENUE FROM LOCAL and OTHER SOURCES 96,000 (96,000)96,000 (96,000)

TOTAL REVENUE

13,034,675 (13,034,675)

- 13,034,675 (13,034,675)

#### ROOSEVELT CHILDREN'S ACADEMY CHARTER SCHOOL **Budget / Operating Plan** 2021-22 13,034,675 (13,034,675) **Total Revenue** 13,034,675 (13,034,675) Total Expenses 13,034,676 13,034,676 13,034,676 13,034,676 Net Income (1) (1) 1 Actual Student Enrollment **TOTALS AND VARIANCE ANALYSIS** Current Actual Actual Original Actual Actual \*NOTE: Enrollment, Revenue and Expediture Data IN the 'Total and Variance Analysis' **Budget Budget** PY Actual (PY TY / **Actual CY** VS. VS. VS. VS. Section is Based on LAST ACTUAL Quarter Completed No. of COMPLETED (Current Current Current Current (Current Original Original Original VS. Actual Budget Budget - TY Budget TY Quarter) Budget Budget - TY Budget TY Actual CY Quarters) Actual PY Quarter) **EXPENSES** Quarter 0 No. of Positions ADMINISTRATIVE STAFF PERSONNEL COSTS 180,000 180,000 180,000 180,000 **Executive Management** 472,000 472,000 472,000 Instructional Management 472,000 175,000 175,000 175,000 175,000 Deans, Directors & Coordinators CFO / Director of Finance Operation / Business Manager Administrative Staff 660,000 660,000 660,000 660,000 1,487,000 1,487,000 1,487,000 1,487,000 TOTAL ADMINISTRATIVE STAFF INSTRUCTIONAL PERSONNEL COSTS 2,170,000 2,170,000 2,170,000 2,170,000 Teachers - Regular Teachers - SPED 71,000 71,000 71,000 71,000 55,000 55,000 **Substitute Teachers** 55,000 55,000 750,000 750,000 750,000 750,000 Teaching Assistants 625,000 625,000 625,000 625,000 **Specialty Teachers Aides** 375,000 375,000 375,000 Therapists & Counselors 375,000 726,080 726,080 726,080 726,080 Other 4,772,080 4,772,080 4,772,080 4,772,080 TOTAL INSTRUCTIONAL NON-INSTRUCTIONAL PERSONNEL COSTS 106,476 106,476 106,476 106,476 Nurse 61,748 61,748 61,748 61,748 Librarian Custodian 515,340 515,340 515,340 515,340 Security 98,356 98,356 98,356 98,356 Other 781,920 781,920 781,920 781,920 TOTAL NON-INSTRUCTIONAL SUBTOTAL PERSONNEL SERVICE COSTS 7,041,000 7,041,000 7,041,000 7,041,000 **PAYROLL TAXES AND BENEFITS** 612,000 612,000 612,000 612,000 Payroll Taxes 1,643,200 1,643,200 1,643,200 1,643,200 Fringe / Employee Benefits 709,000 709,000 Retirement / Pension 709,000 709,000 2,964,200 TOTAL PAYROLL TAXES AND BENEFITS 2,964,200 2,964,200 2,964,200 TOTAL PERSONNEL SERVICE COSTS 10,005,200 10,005,200 - 10,005,200 10,005,200 CONTRACTED SERVICES 60,000 Accounting / Audit 60,000 60,000 60,000 60,000 60,000 60,000 60,000 Legal Management Company Fee **Nurse Services** 420,000 420,000 420,000 420,000 Food Service / School Lunch 55,000 55,000 55,000 55,000 Payroll Services Special Ed Services Titlement Services (i.e. Title I) 311,000 311,000 311,000 311,000

906,000

906,000

906,000

906,000

Other Purchased / Professional / Consulting

TOTAL CONTRACTED SERVICES

#### ROOSEVELT CHILDREN'S ACADEMY CHARTER SCHOOL **Budget / Operating Plan** 2021-22 13,034,675 (13,034,675) **Total Revenue** 13,034,675 (13,034,675) **Total Expenses** 13,034,676 13,034,676 13,034,676 13,034,676 Net Income (1) 1 (1) 1 **Actual Student Enrollment** TOTALS AND VARIANCE ANALYSIS \*NOTE: Enrollment, Revenue and Expediture Data IN the 'Total and Variance Analysis' Current Actual Actual Original Actual Actual **Budget** VS. Budget VS. PY Actual (PY TY / **Actual CY** VS. VS. Section is Based on LAST ACTUAL Quarter Completed No. of COMPLETED (Current Current Current Current (Current Original Original Original VS. Budget TY Actual CY Quarters) Actual PY Actual Quarter) Budget Budget - TY Budget TY Quarter) Budget Budget - TY **SCHOOL OPERATIONS** 10,000 10,000 10,000 10,000 **Board Expenses** 50,000 Classroom / Teaching Supplies & Materials 50,000 50,000 50,000 Special Ed Supplies & Materials Textbooks / Workbooks 55,000 55,000 55,000 55,000 Supplies & Materials other **Equipment / Furniture** 15,000 15,000 15,000 15,000 70,000 70,000 Telephone 70,000 70,000 Technology 50,000 50,000 50,000 50,000 **Student Testing & Assessment** Field Trips 70,000 70,000 70,000 70,000 5,000 5,000 Transportation (student) 5,000 5,000 20,000 20,000 Student Services - other 20,000 20,000 Office Expense 90,000 90,000 90,000 90,000 Staff Development 60,000 60,000 60,000 60,000 Staff Recruitment 218,000 218,000 218,000 218,000 Student Recruitment / Marketing 10,000 10,000 10,000 10,000 School Meals / Lunch 15,000 15,000 15,000 Travel (Staff) 15,000 **Fundraising** 125,976 125,976 125,976 125,976 Other TOTAL SCHOOL OPERATIONS 863,976 863,976 863,976 863,976 **FACILITY OPERATION & MAINTENANCE** 150,000 150,000 150,000 150,000 Insurance 75,000 75,000 **Janitorial** 75,000 75,000 Building and Land Rent / Lease / Facility Finance Interest 490,000 490,000 490,000 490,000 173,500 173,500 Repairs & Maintenance 173,500 173,500 Equipment / Furniture 100,000 100,000 100,000 100,000 Security 271,000 271,000 271,000 271,000 **Utilities** 1,259,500 1,259,500 1,259,500 1,259,500 TOTAL FACILITY OPERATION & MAINTENANCE **DEPRECIATION & AMORTIZATION** COVID-19 / CONTINGENCY

13,034,676

(1)

13,034,676

1

**DEFERRED RENT** 

TOTAL EXPENSES

NET INCOME

13,034,676 13,034,676

1

(1)

#### ROOSEVELT CHILDREN'S ACADEMY CHARTER SCHOOL **Budget / Operating Plan** 2021-22 **Total Revenue** 13,034,675 (13,034,675) 13,034,675 (13,034,675) 13,034,676 13,034,676 13,034,676 13,034,676 **Total Expenses** Net Income (1) 1 (1) 1 Actual Student Enrollment TOTALS AND VARIANCE ANALYSIS \*NOTE: Enrollment, Revenue and Expediture Data IN the 'Total and Variance Analysis' Current Actual Actual Original **Actual** Actual PY Actual (PY TY / **Actual CY Budget** VS. VS. Budget VS. VS. Section is Based on LAST ACTUAL Quarter Completed (Current Original Original No. of COMPLETED (Current Current Current Current Original VS. Actual Quarter) Budget Budget - TY **Budget TY** Quarter) Budget Budget - TY Budget TY Actual CY Quarters) Actual PY ENROLLMENT - \*School Districts Are Linked To Above Entries\* \* Enrollment Data Based on Last Actual Quarter Completed ROOSEVELT UFSD **HEMPSTEAD UFSD** UNIONDALE UFSD WESTBURY UFSD FREEPORT UFSD AMITYVILLE UFSD **BALDWIN UFSD BRENTWOOD UFSD** CENTRAL ISLIP UFSD **COPIAGUE UFSD** EAST MEADOW UFSD FRANKLIN SQUARE UFSD HARBORFIELDS CSD HICKSVILLE UFSD LONG BEACH CITY SD ALL OTHER School Districts: ( Count = 12 ) TOTAL ENROLLMENT REVENUE PER PUPIL

**EXPENSES PER PUPIL** 



## **Annual Report Requirement**

for SUNY Authorized Charter Schools

ROOSEVELT CHILDREN'S ACADEMY CHARTER SCHOOL

2021-22

Administrative

\$0.00

expenditures per pupil:

Per NYS Statute

Administrative expenditures per pupil: the sum of all general administration salaries and other general administration expenditures divided by the total number of enrolled students. Employee benefit costs or expenditures should not be reported here.

\*NOTE: THIS TAB ONLY NEEDS TO BE COMPLETED FOR Q4



# Roosevelt Children's Academy Charter School

## 2020-21 ACCOUNTABILITY PLAN PROGRESS REPORT

Submitted to the SUNY Charter Schools Institute on:

September 3, 2021

By: The RCACS Board,

Catherine Jackvony, Chief Academic Officer
& Philip Leconte, Chief Operating and Financial Officer

105 Pleasant Avenue & 200 W. Centennial Avenue

Roosevelt NY 11575

(516) 867 6202

Together our team prepared this 2020-21 Accountability Progress Report on behalf of the school's board of trustees:

Roosevelt Children's Academy Charter School 2020-21 Accountability Plan Progress Report Page 1 of 22

The board of trustees has full confidence that together with our leadership, staff and families the exemplary culture of accountability for academic achievement in place at RCA will continue for a successful academic year.

	Board Po	sition
Trustee's Name	Office (e.g., chair, treasurer,	committees (e.g., finance,
	secretary)	executive)
Rev. Reginald Tuggle	Chairman	Academic Committee
		Chair
John SH Chien	Treasurer	Budget and Finance
		Committee
Toni Burden	Secretary	Academic Committee
King Cheek	Trustee	Academic Committee
Darrell Garner	Trustee	Finance Committee
Tyra Washington	Trustee	Academic Committee
Wanda I. Arroyo Coronel	Trustee	Personnel Committee

Catherine Jackvony has served as Chief Academic Officer since October of 2019.

### SCHOOL OVERVIEW

Roosevelt Children's Academy Charter School (RCACS) began operating in September 2000, and was subsequently renewed in 2005, 2010, and 2015, and 2020. Currently, RCACS serves students in grades K-8, in our 20th year of operation.

Mission Statement: The mission of the Roosevelt Children's Academy is to prepare students to fulfill their potential and become productive members of society. RCA will provide a rigorous academic program that expands students' horizons and maximizes their abilities and learning community that sets high expectations for our students, builds their confidence and self-esteem, celebrates their differences, encourages critical thinking, and fosters a love of learning.

Slogan: Where Eagles Fly High

Vision Statement: Changing Expectations to Change Achievement.

We see quality education as the best path for our children to grow and mature into responsible adults with heart, soul, judgment, and wisdom. Each member of our educational family fosters respect, support, and encouragement. We promote increased parent involvement and participation. As a result, we anticipate that parents will join with staff and students to share in the responsibility of their child's education this will ensure that students meet or exceed New York State performance standards. As each member of our educational community sets high expectations for our students, we must also build each child's confidence and self-esteem, support individualized thinking, encourage critical thinking, and foster a love of learning. We believe that children learn best when they have this broad base of support and accountability. RCA will, with the parents and community involvement, mold successful leaders for our global society as we strive to empower students, parents, and staff to reach their potential and become active participants in the life-long process of learning.

Core Values: To meet the educational needs of our families, RCA has a very strong set of core values governing all areas of the school. Supported by instructional staff members and parents, our students will be competitive with other educational institutions and meet or exceed NYS educational standards. Our Core Values are:

Respect Collaboration Academic Excellence

Our Key Design Elements are:

A rigorous K-8 curriculum rooted in research-based programs

The use of student assessment data to inform teaching and intervention

An extended day model

A safe, nurturing environment where students and staff have a respect for learning and each other and the uniqueness of each student and family is celebrated

A focus on engaging parents and community members as partners in education

In 2020-21, the school operated on a fully remote schedule in the beginning of the year and then we moved to a hybrid model of instruction.

Roosevelt Children's Academy Charter School 2020-21 Accountability Plan Progress Report Page 3 of 22

## SOCIAL-EMOTIONAL WELL-BEING (SEL)

At Roosevelt Children's Academy we understand that this pandemic is wreaking havoc and causing a collective trauma as well as shaken the American Education system to its core. Schools across our nation have been closed since as early as March and some districts are already making plans to remain closed well into the fall. This is a collective adverse childhood experience that has directly or indirectly impacted everyone. We believe that as a school community it is important to understand these experiences because they can affect a student's attention, decision-making ability, how they learn, and even how they respond to stress. Children who experience traumatic events may even have difficulty forming healthy and stable relationships. This means that we cannot afford to passively sit back and ignore the social emotional (SEL) needs of our students. We had a sense of urgency, to adequately respond and be proactive, in addressing the needs of our students, their families, as well as our teachers, administrators, and other school-based staff.

Therefore, Roosevelt Children's Academy supported the social and emotional needs of students and families as perhaps one of the most urgent concerns facing school systems right now and we understand that it was our responsibility to respond to address this important aspect.

Roosevelt Children's Academy began the implementation of a school wide SEL curriculum using the CASEL School Guidebook. Counselors led the SEL Team that consists of staff, students, school families, community members and a representative of the school board. The SEL team organized and created designated roles and responsibilities for all stakeholders, as well as collaborated on goals for the SEL Team. The SEL meets at least monthly to reflect on data, plan for improvements, and lead SEL initiatives.

To support a collaborative school community, Roosevelt Children's Academy continues to implement the RCA Shared Decision Making Team, previously organized by the Chief Academic Officer. This "advisory council" is comprised of all facets of the academic community (teacher, teacher assistant, counselor) as well as additional organizational staff members. We built a team to inform the comprehensive developmental school counseling program plan.

In addition, RCA built our SEL Implementation Plan, by creating teams to address needs of the staff, students and families currently as well as in the future. As we process the current pandemic and racial injustices, this team is critical to creating a pathway for all stakeholders in our school to identify and process our complex emotions when things are uncertain and socially turbulent, reflecting on our strengths; understanding our cultural, racial, and social identities; and examining our implicit biases. The next steps focused on Implementation of SEL Curriculum which builds on strengthening adult interactions and promoting student SEL. Finally, we reflect on ways to improve our school's SEL model with the support of the SEL Team and other stakeholders.

Roosevelt Children's Academy work diligently to provide resources and referrals to address mental health, behavioral, and emotional support services and programs. It is imperative that all students have dedicated time during the school day to learn about, reflect on, and discuss SEL competencies through developmentally appropriate and culturally responsive instruction. SEL instruction is provided by teachers; is sequenced with connected and coordinated activities; uses active forms of learning; focuses on developing social and emotional skills; and explicitly targets specific SEL goals. SEL instruction is connected to other opportunities for practicing and reflecting on SEL competencies throughout the day. Our school has created a tiered approach to referring students, families or staff that need mental health or emotional support which includes our faculty, counselors, administrative team and community partners.

Roosevelt Children's Academy Charter School 2020-21 Accountability Plan Progress Report Page 4 of 22

Furthermore, RCA addresses professional development opportunities for faculty and staff on how to talk with and support students during and after the ongoing COVID-19 public health emergency, as well as provide supports for developing coping and resilience skills for students, faculty, and staff. We provided foundational SEL learning opportunities for all school staff in the first year of implementation and then at least annually for new school staff, families, community partners, and as part of the onboarding process. Almost all members of the school community can discuss SEL's importance and its impact on student outcomes and understand their own role in helping students develop social and emotional competencies. "Master Teacher" Online Workshops, as well as in-person workshops (under health and safety guidelines) were provided to staff to provide resources to address situations of trauma and SEL in our school.

## **ENROLLMENT SUMMARY**

	Schoo	ol Enro	llment	t by Gr	ade Le	evel an	id Scho	ool Yea	ar	
School Year	K	1	2	3	4	5	6	7	8	Total
2016-17	68	93	78	79	79	67	62	51	41	618
2017-18	76	76	96	74	69	72	62	65	51	641
2018-19	88	88	68	93	71	63	69	58	64	662
2019-20	85	81	79	64	82	58	67	66	50	632
2020-21	90	98	82	68	74	81	74	72	64	704

## **GOAL 1: ENGLISH LANGUAGE ARTS**

#### ELEMENTARY AND MIDDLE ENGLISH LANGUAGE ARTS

### Goal 1: English Language Arts

All students at the Roosevelt Children's Academy Charter School (RCACS) will become proficient in reading and writing of the English Language.

#### **BACKGROUND**

#### 2020-2021 RCA Reopening Plan for Educational Instruction

#### **Grades K-2**

During the 2020-2021 school year, each grade level (K-2) was divided into 8 classes, rather than 4 classes to create in-person small individual classes of about 12 students that followed the CDC guidelines of 6 feet between teachers and students. On each grade level, we had the following all-remote classrooms, tending to the parent requests that asked for virtual learning for their child:

Kindergarten – 1 class

First Grade – 2 classes

Second Grade – 2 classes


All in-person classes met at the school each day and followed a daily schedule much like a regular school day, with social distancing as required by the Department of Health guidelines such as limiting large group gatherings—students ate both breakfast and lunch in their classrooms.


During the 2020-2021 school year, we had 3 situations that prompted all the students in K-2 to change to remote, to follow all quarantine and isolation guidelines for COVID-19, as determined by the Nassau Department of Health.


## **ELA ACADEMIC PROGRESS**

For all grades K-2, RCA administered the Fountas and Pinnell Literacy Assessment as a method of determining academic progress in ELA. Fountas and Pinnell was administered three times during the school year, providing a one-on-one reading assessment for each student in grades K-2, even our remote students.

The following Fountas and Pinnell data highlights the K-2 ELA Academic Progress:







The RCA ELA data determines that during the 2020-2021 school year, the number of Kindergarten students performing on or above grade level rose from 25% to 45%. In addition, 47% of our Kindergarten students exceeded the expectations of leveled movement as determined by Fountas and Pinnell guidelines. Our first grade students performing on or above grade level rose from 7% to 11% and 19% of the first grade students exceeded the expectations of leveled movement. Finally, our second grade students performing on or above grade level increased by 20% and 51% of the second grade students exceeded the expectations of leveled movement.

#### GRADES 3-4


In an effort to provide continuity to learning, our third through fifth grade students were placed into a hybrid learning environment. Instead of providing in-person learning each day, as in the K-2 model—grades 3-5 had an A Day and a B Day. Therefore, on an A Day—group 1 attended an in-school learning day, while group 2 remained at home for a remote learning "Google Classroom" and/or livestream school experience—sharing in the educational process virtually. On B Day, group 2 attended an in-school learning day, while group 1 remained at home for a remote learning "Google Classroom" and/or livestream school experience. This was a gradual step from the K-2 plan, moving forward into a hybrid model of remote learning—giving students the opportunity to learn both directly from the teacher in a classroom setting and from the technology that some of our students did seem to find helpful and supportive as a different method of learning.


In addition, on each grade level we had numerous parent requests for virtual instruction rather than the hybrid model for their child. Therefore, we had one all-remote class on both third and fourth grade.

#### **ELA ACADEMIC PROGRESS**

In grades three and four, RCA administered the Fountas and Pinnell Literacy Assessment as a method of determining academic progress in ELA. Fountas and Pinnell was administered three times during the school year, providing a one-on-one reading assessment for each student, even our remote students.

The following Fountas and Pinnell data highlights the 3-4 ELA Academic Progress:





Upon review of our hybrid model, we determined that students did not perform as well as our K-2 students who had the benefit of both in-person and smaller than normal class sizes. It is very clear from the data that our third grade students did not make any significant gains and even suffered a 5% learning loss in ELA. Our fourth grade students, also struggled to make any significant academic gains in ELA. We

believe that the combination of remote and in-person did not provide for a consistent level of academic instruction.

#### GRADES 5-8

As we moved to build our remote learning program, our educational plan provided for all sixth through eighth grade students to be instructed within a distance learning model, similar to what we had created in the Spring of 2020. It combined a schedule of Zoom video meetings with Google Classroom communications and assignments/assessments.

Since Fountas and Pinnell does not have a virtual or remote component of assessment, we researched and finally chose the on-line assessment program, Literably, to use in the 5<sup>th</sup> through 8<sup>th</sup> grades for ELA Assessment in the 2020-2021 school year.

#### LITERABLY: INSTRUCTIONAL READING LEVELS


#### ASSESSMENT DATA ANALYSIS REPORT EOY 2021

The Literably Assessment tool was utilized at RCA during the 20- 21 school year to assess scholars reading levels in Grades 5-8. The assessment is online based, and scholars logged into their Literably accounts with their school email andpassword to complete assessment. The assessment included a reading passage, comprehension questions and a retell portion. Literably measures scholars reading rate, accuracy, fluency and comprehension skills.

This report focuses on the scholars' Instructional Reading Levels. According to Literably Standards, Instructional Reading Levels are determined based upon a reading accuracy rate of 90-94% and comprehension score of at least 60% at the highest level of the scholar's ability. Another way of understanding a student's instructional level is to think of it as the level where they can still read successfullybut may need some assistance from a teacher and may, at times, feel "stretched" or challenged in their thinking.

#### 5<sup>TH</sup> GRADE INSTRUCTIONAL READING LEVELS


The expectancy for 5<sup>th</sup> Grade Scholars EOY is Level "V-W," which has leveled up from Fall 2020, during which the expectation was level "T." Therefore, scholars that assess at a Level "X," or above are categorized as Exceeding. Scholars assessing at Level "V, W" are categorized as Meeting the expectancy. Scholars that assess at Level "U" are categorized as Approaching; and scholars assessing at "T" or below are categorized as not meeting expectation or Below expectation.



According to the Literably Reading Assessment Data for EOY 2021: 41% (28) of the scholars assessed are below the Instructional Reading Level (V-U); 12% (8) are approaching grade level expectation; 25% (16) meet the grade level expectation and 22%

(15) exceed the 5th Grade Level Expectancy. A total of 47% (31) of scholars assessed are at or above grade level for 5th EOY instructional reading level.

## 5<sup>TH</sup> GRADE INSTRUCTIONAL READING LEVELS- FALL 20/SPRING 21/EOY 21: TOTALS



## Chart: 1A

5 <sup>th</sup> Grade	Below	Approaching	Meets	Exceeds
Fall 2020	33%	17%	22%	28%
Spring 2021	32%	24%	20%	24%
EOY 2021	41%	12%	25%	22%

Table: 1 (References 5th Grade totals comparing the Fall 2020 /Spring 2021/EOY 2021)

Fall 2020/ Spring 2021/ EOY Comparison: The percentage of scholars assessed below or approaching grade level expectancy increased from 50% during the Fall to 56% in the Spring, then decreased to 53% at EOY. The percentage of scholars assessed as meeting or exceeding decreased from 50% in the Fall to 44% in the Spring, then increased to 47% at EOY. Note: Since the expectancy levels increase throughout the year, the decrease in meeting the standard may be attributed to scholars stagnation or slow progress rather than a decline.

#### 6<sup>™</sup> Grade Instructional Reading Levels

The expectancy for EOY 6<sup>th</sup> Grade Scholars is Level "Y" which has leveled upfrom Fall 2020, during which the expectation was level "W." Therefore, scholars that assess at a Level "Z," are categorized as Exceeding. Scholars assessing at Level "Y" are categorized as Meeting the expectancy. Scholars that assess at Level "X" are categorized as approaching; and scholars assessing at "W" or below are categorized as not yet meeting or below expectation.




Chart 2

According to the Literably Reading Assessment Data for EOY 2021: 33% (23) of the scholars assessed are below the Instructional Reading Level (Y); 20% (14) are approaching grade level expectation; 16% (11) meet the grade level expectation and 31% (21) exceed the 6th Grade Level Expectancy. A total of 47% (32) of scholars assessed are at or above grade level for instructional reading level. (See Chart: 2)

Note: Since the expectancy levels increase throughout the year, the decrease in meeting the standard may be attributed to scholars stagnation or slow progressrather than a decline.




Chart: 2A

**Fall 2020/ Spring 2021 / EOY Comparison:** The percentage of scholars assessed below or approaching grade level expectancy increased from 43% during the Fall to 53% at the End of Year. The percentage of scholars assessed as meeting or exceeding decreased from 57% in the Fall to 47% at the End of Year.

#### 7th Grade Instructional Reading Levels

The expectancy for 7th Grade Scholars at the EOY 2021 is Level "Z." Therefore, scholars that assess at a Level "Z" are categorized as Meeting the expectancy. Scholars that assess at Level "Y" are categorized as approaching; and scholars assessing at "X" or below are categorized as not yet meeting or below expectation.




Chart: 3

According to the **Literably** Reading Assessment Data for EOY 2021: 9% (6) scholars assessed below the Instructional Reading Level (Y); 7% (5) are approaching grade level expectation; 84% (56) of scholars meet the 7<sup>th</sup> Grade LevelExpectancy. A total of 84% (56) of scholars assessed are at or above grade level for instructional reading level. (See Chart: 3)




Chart: 3A

**Fall 2020/ Spring 2021/ EOY Comparison:** The percentage of scholars assessed below or approaching grade level expectancy decreased from 18% during the Spring to 16% at the End of Year. The percentage of scholars assessed as meeting or exceeding increased from 82% in the Spring to 84% at the End of Year.

Note: Since the expectancy levels increase throughout the year, the decrease in meeting the standard may be attributed to scholars stagnation or slow progressrather than a decline.

#### **8**<sup>TH</sup> GRADE INSTRUCTIONAL READING LEVELS

The expectancy for 8<sup>th</sup> Grade Scholars EOY 2021 is Level "Z." Therefore, scholars assessing at Level "Z" are categorized as Meeting the expectancy.

Scholars that assess at Level "Y" are categorized as approaching; and scholars assessing at "X" or below are categorized as not yet meeting or below expectation.





Chart: 4

According to the **Literably** Reading Assessment Data for EOY 2021: 3% (2) of the scholars assessed are below the Instructional Reading Level (Z); 16% (10) of scholars are approaching grade level expectation; 81% (50) meet the  $8^{th}$  Grade Level Expectancy. A total of 81% (50) of scholars assessed on grade level for instructional reading. (See Chart: 4)



Roosevelt Children's Academy Charter School 2020-21 Accountability Plan Progress Report Page 17 of 22

Chart: 4A

Fall 2020/ Spring 2021 / EOY Comparison: The percentage of scholars assessed below or approaching grade level expectancy decreased from 48% during the Fall to 22% in the Spring and to 19% at The End of Year. The percentage of scholars assessed as meeting or exceeding increased from 52% in the Fall to 78% in the Spring and to 81% at the End of Year.

#### SUMMARY OF THE ELEMENTARY AND MIDDLE ENGLISH LANGUAGE ARTS GOAL

At RCA we place great emphasis on understanding reading levels to ensure our students are utilizing appropriate texts for both comprehension and progress. 2020-21 was a difficult year for many reasons, but we did see a lot of growth in ELA as well as some students who did not make as much progress.

#### **ACTION PLAN**

In 2021-22, we are re-opening in person fulltime, but will always be ready to pivot to a remote or hybrid setting. While we have learned to teach in a fully virtual space, we look forward to utilizing our classrooms and materials in a more traditional sense, while also leaning on the things that did work well for some students while we were virtual.

## **GOAL 2: MATHEMATICS**

#### **ELEMENTARY AND MIDDLE MATHEMATICS**

#### Goal 2: Mathematics

All students at the Roosevelt Children's Academy Charter School will demonstrate competency in the understanding and application of mathematics computation and problem solving.

#### **BACKGROUND**

RCACS Math Curricular Resources						
Subject	Elementary	Middle				
Math	GoMath and IXL	GoMath, IXL, and EngageNY Modules, LLI (intervention)				

#### **M**ETHOD

#### **Math Academic Progress**

For grades K-4, RCA administered the **Go Math** Benchmark Assessments three times a year to determine academic growth in Mathematics. All grades experienced an increased number of students that performed on or above grade level between September 2020 and June 2021.

During 2020-21, the school(s) primarily used the following exam to assess student growth and achievement in mathematics: Other.

#### **RESULTS AND EVALUATION**

Grade Level	Fall 2020	Spring 2021
Kindergarten		
Below/Approaching	59%	14%
Kindergarten		
On/Above	41%	86%
First Grade		
Below/Approaching	78%	45%
First Grade		
On/Above	22%	55%
Second Grade		
Below/Approaching	84%	16%
Second Grade		
On/Above	16%	84%
Third Grade		
Below/Approaching	97%	48%
Third Grade		
On/Above	3%	52%
Fourth Grade		
Below/Approaching	100%	81%
Fourth Grade		
On/Above	0%	9%

In grades 5<sup>th</sup> through 8<sup>th</sup>, RCA administred the My Math Benchmark Assessments three times per year to determine the academic growth of each student in Mathematics. Although each grade made academic gains during the school year 2020-2021, the gains were modest and most grade levels in 5<sup>th</sup>-8<sup>th</sup> grade struggled to have at least 50% of the students on or above grade level.

Grade Level	Fall 2020	Spring 2021
Fifth Grade		
Below/Approaching	97%	86%
Fifth Grade		
On/Above	3%	14%
Sixth Grade		
Below/Approaching	98%	81%
Sixth Grade		
On/Above	2%	19%
Seventh Grade		
Below/Approaching	100%	51%
Seventh Grade		
On/Above	0%	49%
Eighth Grade		
Below/Approaching	90%	87%
Eighth Grade		
On/Above	10%	13%

#### SUMMARY OF THE ELEMENTARY AND MIDDLE MATHEMATICS GOAL

RCA students in all grades demonstrated an increase in students testing at On/Above grade level in math with second and third grades seeing the most.

#### **ACTION PLAN**

We look forward to learning together on our campuses and returning to our traditional modes of instruction. We plan to re-assess learning loss in math at the beginning of the year so we can differentiate instruction to align students to building the math skills to perform concepts comfortably at grade level.

## **GOAL 3: SCIENCE**

#### **ELEMENTARY AND MIDDLE SCIENCE**

#### Goal 3: Science

All students at Roosevelt Children's Academy Charter School will demonstrate competency in the understanding and application of scientific reasoning.

#### **BACKGROUND**

Roosevelt Children's Academy uses commercial curriculum materials for daily instruction in science. We continue to utilize the Science Fusion program from Houghton Mifflin Harcourt. Each program was paced out by skill, with time for teaching, student labs and reteaching for each discipline area.

The framework for instruction is the student-centered approach of inquiry through experimentation. Hands-on experimentation and computer simulated modeling and labs were used during instruction.

Students were assessed using the weekly program lesson and unit tests. The assessment cycle consists of assessment, experimentation, analysis, teaching and reteaching when necessary.

#### **ACTION PLAN**

Our educational plan will incorporate the academic programs that were implemented in our school before the pandemic, such as Science Fusion. All instructional models are aligned with the outcomes presented in the New York State Learning Standards.

## GOAL 4: ESSA

Due to COVID-19 and the subsequent changes to the state's testing, accountability, and federal reporting requirements, the 2020-21 school accountability statuses are the same as those assigned for the 2019-20 school year. The 2019-20 accountability statuses were based on 2018-19 exam results. Assigned accountability designations and further context can be found <a href="https://example.com/html/english statuses">https://english.com/html/english statuses</a> were based on 2018-19 exam results.

#### **Goal 7: Absolute Measure**

Under the state's ESSA accountability system, the school is in good standing: the state has not identified the school for comprehensive or targeted improvement.

#### **M**ETHOD

Because *all* students are expected to meet the state's performance standards, the federal statute stipulates that various sub-populations and demographic categories of students among all tested students must meet the state standard in and of themselves aside from the overall school results. As New York State, like all states, is required to establish a specific system for making these determinations for its public schools, charter schools do not have latitude in establishing their own performance levels or criteria of success for meeting the ESSA accountability requirements. Each year, the state issues School Report Cards that indicate a school's status under the state accountability system.

#### **RESULTS AND EVALUATION**

RCACS continues to be in Good Standing and achieved this measure.

#### Accountability Status by Year

Year	Status
2018-19	Good Standing
2019-20	Good Standing
2020-21	Good Standing

## ROOSEVELT CHILDREN'S ACADEMY CHARTER SCHOOL, INC.

FINANCIAL STATEMENTS AND INDEPENDENT AUDITORS' REPORT

FOR THE YEARS ENDED JUNE 30, 2021 AND 2020

## TABLE OF CONTENTS

	Page
INDEPENDENT AUDITORS' REPORT	1-2
FINANCIAL STATEMENTS	
Statements of Financial Position Statements of Activities and Changes in Net Assets Statement of Functional Expenses for the year ended June 30, 2021 Statement of Functional Expenses for the year ended June 30, 2020 Statements of Cash Flows Notes to Financial Statements	3 4 5 6 7 8-23
SUPPLEMENTAL INFORMATION	
Independent Auditors' Report on Internal Control Over Financial Reporting and on Compliance and Other Matters Based on an Audit of Financial Statements Performed in Accordance with Government Auditing Standards	24-25



#### INDEPENDENT AUDITORS' REPORT

To the Board of Trustees of Roosevelt Children's Academy Charter School, Inc.

#### **Report on the Financial Statements**

We have audited the accompanying financial statements of Roosevelt Children's Academy Charter School, Inc. (a nonprofit organization) (the "School"), which comprise the statements of financial position as of June 30, 2021 and 2020 and the related statements of activities, functional expenses and cash flows for the years then ended, and the related notes to the financial statements.

#### Management's Responsibility for the Financial Statements

Management is responsible for the preparation and fair presentation of these financial statements in accordance with accounting principles generally accepted in the United States of America; this includes the design, implementation, and maintenance of internal control relevant to the preparation and fair presentation of financial statements that are free from material misstatement, whether due to fraud or error.

#### **Auditor's Responsibility**

Our responsibility is to express an opinion on these financial statements based on our audits. We conducted our audits in accordance with auditing standards generally accepted in the United States of America and the standards applicable to financial audits contained in *Government Auditing Standards*, issued by the Comptroller General of the United States. Those standards require that we plan and perform the audit to obtain reasonable assurance about whether the financial statements are free from material misstatement.

An audit involves performing procedures to obtain audit evidence about the amounts and disclosures in the financial statements. The procedures selected depend on the auditor's judgment, including the assessment of the risks of material misstatement of the financial statements, whether due to fraud or error. In making those risk assessments, the auditor considers internal control relevant to the entity's preparation and fair presentation of the financial statements in order to design audit procedures that are appropriate in the circumstances, but not for the purpose of expressing an opinion on the effectiveness of the School's internal control. Accordingly, we express no such opinion. An audit also includes evaluating the appropriateness of accounting policies used and the reasonableness of significant accounting estimates made by management, as well as evaluating the overall presentation of the financial statements.

We believe that the audit evidence we have obtained is sufficient and appropriate to provide a basis for our audit opinion.

#### **Opinion**

In our opinion, the 2021 and 2020 financial statements referred to above present fairly, in all material respects, the financial position of Roosevelt Children's Academy Charter School, Inc. as of June 30, 2021 and 2020 and the changes in its net assets and its cash flows for the years then ended in accordance with accounting principles generally accepted in the United States of America.

#### Other Reporting Required by Government Auditing Standards

In accordance with *Government Auditing Standards*, we have also issued our report dated October 29, 2021, on our consideration of the School's internal control over financial reporting and on our tests of its compliance with certain provisions of laws, regulation, contracts, and grant agreements and other matters. The purpose of that report is solely to describe the scope of our testing of internal control over financial reporting and compliance and the results of that testing, and not to provide an opinion on the effectiveness of the School's internal control over financial reporting or on compliance. That report is an integral part of an audit performed in accordance with *Government Auditing Standards* in considering the School's internal control over financial reporting and compliance.

Woodbury, New York October 29, 2021

Reid CPAS, LIP

#### ROOSEVELT CHILDREN'S ACADEMY CHARTER SCHOOL, INC. STATEMENT OF FINANCIAL POSITION JUNE 30,

	2021	2020
ASSETS		
CURRENT ASSETS	•	•
Cash and cash equivalents Grants and contracts receivable	\$ 12,177,569 4,067,249	\$ 17,054,605 2,920,049
Prepaid expenses	244,166	268,051
TOTAL CURRENT ASSETS	16,488,984	20,242,705
PROPERTY AND EQUIPMENT		
At cost, less accumulated depreciation and amortization of	10,308,780	8,986,102
\$3,780,647 in 2021 and \$4,230,379 in 2020		
NON CURRENT ASSETS	000 044	050 074
Excess pension plan contribution Restricted cash	208,044 3,078,007	253,074 75,225
Grants and contracts receivable	28,460	-
Security deposits	30,371	30,371
TOTAL NONCURRENT ASSETS	3,344,882	358,670
TOTAL ASSETS	\$ 30,142,646	\$ 29,587,477
LIABILITIES AND NET ASSETS		
CURRENT LIABILITIES		
Accounts payable and accrued expenses	\$ 966,700	\$ 844,026
Advance billing Deferred revenue	2,315,326 -	1,993,553 5,231
TOTAL CURRENT LIABILITIES	3,282,026	2 9/2 910
TOTAL CORRENT LIABILITIES	3,282,020	2,842,810
PPP - SBA Guaranteed Loan	-	1,630,885
TOTAL LIABILITIES	3,282,026	4,473,695
COMMITMENTS AND CONTINGENCIES		
NET ASSETS		
Without donor restrictions	26,752,240	25,029,108
With donor restrictions	108,380	84,674
TOTAL NET ASSETS	26,860,620	25,113,782
TOTAL LIABILITIES AND NET ASSETS	\$ 30,142,646	\$ 29,587,477

## ROOSEVELT CHILDREN'S ACADEMY CHARTER SCHOOL, INC. STATEMENTS OF ACTIVITIES AND CHANGES IN NET ASSETS YEARS ENDED JUNE 30,

				2021						2020		
	Wi	thout Donor	V	/ith Donor			Wi	thout Donor	Wit	h Donor		
	F	Restrictions	F	Restrictions		Total	F	Restrictions	Re	strictions		Total
Revenue, gains and other support		<u> </u>										
Public School District												
Resident student enrollment	\$	13,459,362	\$	-	\$	13,459,362	\$	12,041,508	\$	-	\$	12,041,508
Federal grants and contracts		403,506		-		403,506		374,407		-		374,407
State grants and contracts		3,245		-		3,245		8,395		-		8,395
Investment return, net		-		-		-		57,536		-		57,536
Other		102,895		18,992		121,887		218,520		27,303		245,823
Forgiveness of PPP Loan		1,633,286		-		1,633,286		-		-		-
Net assets released from restrictions		(4,714)	_	4,714	_		_	(20,133)		20,133	_	<u>-</u>
Total revenues and other support	_	15,597,580	_	23,706	_	15,621,286	_	12,680,233		47,436	_	12,727,669
Expenses and losses												
Regular education		10,531,590		-		10,531,590		10,984,646		-		10,984,646
Special education		1,747,758		-		1,747,758		1,872,103		-		1,872,103
Management and general		1,590,386		-		1,590,386		1,598,530		-		1,598,530
Fundraising and special events		4,714			_	4,714		20,133		<u> </u>	_	20,133
Total Expenses	_	13,874,448	_	-	_	13,874,448	_	14,475,412	_			14,475,412
Loss on disposal of fixed assets		<u> </u>	_		_			13,078				13,078
Total expenses and losses		13,874,448	_	<u>-</u>	_	13,874,448		14,488,490			_	14,488,490
Increase (Decrease) in net assets from Opera ing Activities		1,723,132		23,706		1,746,838		(1,808,257)		47,436		(1,760,821)
Net Assets at beginning of year		25,029,108	_	84,674	_	25,113,782	_	26,837,365	_	37,238	_	26 874,603
Net Assets at end of year	\$	26,752,240	\$	108,380	\$	26,860,620	\$	25,029,108	\$	84,674	\$	25,113,782

#### ROOSEVELT CHILDREN'S ACADMEY CHARTER SCHOOL, INC. STATEMENT OF FUNCTIONAL EXPENSES YEAR ENDED JUNE 30, 2021

	Program Services					Support Services			 Total
		Regular	Special			Ma	anagement	_	_
	<u>E</u>	ducation	<b>Education</b>		<u>Total</u>	<u>ar</u>	<u>nd General</u>	Fundraising	
EXPENSES									
Salaries and wages	\$	6,007,827	\$ 869,554	\$	6,877,381	\$	1,027,655	\$ -	\$ 7,905,036
Payroll tax expenses and fringe benefits		1,965,624	284,498		2,250,122		336,225		 2,586,347
Total Personnel Service Costs		7,973,451	1,154,052		9,127,503		1,363,880		 10,491,383
Consultants - education		498,785	124,696		623,481		-	-	623,481
Food purchases		186,262	46,565		232,827		-	-	232,827
Insurance expense		98,413	5,705		104,118		38,510	-	142,628
Supplies and materials		243,661	64,976		308,637		16,244	-	324,881
Textbooks		19,250	4,812		24,062		-	-	24,062
Telephone		46,930	2,721		49,651		18,364	-	68,014
Occupancy		376,610	100,429		477,039		25,107	-	502,146
Field trips		94,470	23,618		118,088		-	-	118,088
Fundraising expenses		-	-		-		-	4,714	4,714
Staff development		42,123	10,531		52,654		-	-	52,654
Equipment - rentals		35,033	2,031		37,064		13,709	-	50,773
Professional fees		72,485	4,202		76,687		28,364	-	105,051
Repairs and maintenance		255,641	68,171		323,812		17,043	-	340,855
Travel		3,917	227		4,144		1,533	-	5,677
Board of Trustees		2,110	122		2,232		826	-	3,058
Utilities		145,355	38,761		184,116		9,690	-	193,806
Depreciation		301,626	80,434		382,060		20,108	-	402,168
Postage		12,115	702		12,817		4,741	-	17,558
Advertising		4,554	264		4,818		1,782	-	6,600
Administrative fees		72,794	4,220		77,014		28,484	-	105,498
Student testing and incentives		40,892	10,223		51,115		-		51,115
Other		5,114	296		5,410		2,001		 7,411
TOTAL EXPENSES	\$	10,531,590	\$ 1,747,758	\$	12,279,348	\$	1,590,386	\$ 4,714	\$ 13,874,448

#### ROOSEVELT CHILDREN'S ACADMEY CHARTER SCHOOL, INC. STATEMENT OF FUNCTIONAL EXPENSES YEAR ENDED JUNE 30, 2020

		Program Services				Support Services				Total		
		Regular		Special			Ma	anagement				
		Education Public Property Technology	<u>E</u>	<u>ducation</u>		<u>Total</u>	aı	nd General	Fund	draising		
EXPENSES												
Salaries and wages	\$	6,007,095	\$	869,448	\$	6,876,543	\$	1,027,529	\$	-	\$	7,904,072
Payroll tax expenses and fringe benefits		1,828,255		264,616		2,092,871		312,728		-		2,405,599
Total Personnel Service Costs		7,835,350		1,134,064		8,969,414		1,340,257				10,309,671
Consultants - education		564,935		141,234		706,169		_		_		706,169
Food purchases		289,230		72,308		361,538		_		_		361,538
Insurance expense		96,613		5,601		102,214		37,805		_		140,019
Supplies and materials		246,150		65,640		311,790		16,410		_		328,200
Textbooks		77,461		19,365		96,826		-		_		96,826
Telephone		46,368		2,688		49,056		18,144		_		67,200
Occupancy		363,099		96,826		459,925		24,207		_		484,132
Field trips		15,445		3,861		19,306				_		19,306
Fundraising expenses		-		-		-		_		20,133		20,133
Staff development		187,194		46,799		233,993		_				233,993
Equipment - rentals		34,522		2,001		36,523		13,509		_		50,032
Professional fees - legal		93,396		5,414		98,810		36,546		_		135,356
Repairs and maintenance		228,317		60,885		289,202		15,221		_		304,423
Travel		6,754		392		7,146		2,643		_		9,789
Board of Trustees		3,820		221		4,041		1,495		-		5,536
Utilities		157,577		42,020		199,597		10,505		_		210,102
Depreciation		573,428		152,914		726,342		38,229		-		764,572
Postage		12,057		699		12,756		4,718		-		17,474
Advertising		10,821		627		11,448		4,234		-		15,682
Administrative fees		66,431		3,851		70,282		25,995		-		96,277
Student testing and incentives		53,668		13,417		67,085		-				67,085
Other		22,009		1,276		23,285		8,612				31,897
TOTAL EXPENSES	\$	10,984,646	\$	1,872,103	\$	12,856,749	\$	1,598,530	\$	20,133	\$	14,475,412
101712 2711 211020	Ψ	. 5,55 1,540	Ψ	.,572,100	Ψ	12,000,1 40	Ψ	.,000,000	Ψ	20,100	Ψ	. 1, 170, 112

#### ROOSEVELT CHILDREN'S ACADEMY CHARTER SCHOOL, INC. STATEMENTS OF CASH FLOWS YEARS ENDED JUNE 30,

	2021	2020
CASH FLOWS FROM OPERATING ACTIVITIES		
Change in net assets	\$ 1,746,838	\$ (1,760,821)
Adjustments to reconcile change in net assets to		
net cash provided (used) by operating activities:		
Depreciation and amortization	402,168	764,572
Loss on disposal of fixed assets	-	13,078
Forgiveness of PPP Loan	(1,630,885)	-
Changes in assets and liabilities:		
Grants and contracts receivable	(1,175,660)	(248,369)
Prepaid expenses	23,884	156,710
Accounts payable and accrued expenses	122,675	59,225
Advance billing	321,773	(47,464)
Deferred revenue	(5,231)	(1,606,620)
Total adjustments	(1,941,276)	(908,868)
Net cash used by operating activities	(194,438)	(2,669,689)
CASH FLOWS FROM INVESTING ACTIVITIES		
Purchase of property and equipment	(1,724,846)	(782,506)
	(1,724,040)	, ,
Proceeds from sale (purchase) of short-term investments	<del>-</del>	5,061,464
Net cash provided (used) by investing activities	(1,724,846)	4,278,958
CASH FLOWS FROM FINANCING ACTIVITIES		
Proceeds from loan	_	1,630,885
Excess pension plan contribution	45,030	(89,672)
Excess pension plan contribution	45,030	(09,072)
Net cash provided by financing activities	45,030	1,541,213
NET INCREASE (DECREASE) IN CASH	(1,874,254)	3,150,482
CASH, CASH EQUIVALENTS AND RESTRICTED CASH- beginning	17,129,830	13,979,348
CASH, CASH EQUIVALENTS AND RESTRICTED CASH- end	\$ 15,255,576	<u>\$ 17,129,830</u>

#### 1. ORGANIZATION SUMMARY

Roosevelt Children's Academy Charter School, Inc. (the "School"), a 501(c)(3) tax-exempt organization, is a public elementary charter school located in Roosevelt, New York. The School was chartered during July 2000, and the first classes were offered during the 2000-2001 school year. The School is incorporated under a charter granted by the Board of Regents on behalf of the New York State ("State") Education Department (the "NYSED"). The School charter was renewed in June 2020 for an additional five years through June 2025. The School educates children on a completely nondiscriminatory and secular basis. The founders and supporters of the School believe that access to a public education of high quality for all children is the foremost issue. The focus of the School is on the core skills of reading, language, writing and mathematics, with an extended day, a high degree of individualized instruction, and an innovative research based academic curriculum. Enrollment is open to all potential student candidates, with a preference for those residing in the immediate area. In fiscal years 2021 and 2020, the Charter School operated classes for students in kindergarten through 8<sup>th</sup> grade.

The School has initiated plans to expand its capacity to enroll additional students. The plans include the purchase of land adjacent to the existing school building and the issuance of Nassau County bonds to finance the construction of the facility. (See subsequent event note # 16 for additional information).

#### LIQUIDITY

The School has approximately \$7.3M of financial assets available within one year of the statement of financial position to meet cash needs for general expenditures consisting of \$3.3M in cash and \$4M in grants and contributions receivable.

The School is substantially supported by revenues from the Federal and New York State government. As part of its liquidity management, it has a policy to structure its financial assets to be available as its general expenditures, liabilities and other obligations become due. The School invests some of its cash in excess of daily requirements in short-term investments. In addition, the School has a line of credit available for \$4.5 million.

#### 2. SUMMARY OF SIGNIFICANT ACCOUNTING POLICIES

#### BASIS OF ACCOUNTING

The financial statements of the School have been prepared on the accrual basis of accounting in conformity with accounting principles generally accepted in the United States of America (U.S. GAAP).

#### 2. SUMMARY OF SIGNIFICANT ACCOUNTING POLICIES (CONTINUED)

#### **INVESTMENTS**

Investments are reported in the statement of financial position at fair value, which is determined using quoted market prices. Unrealized gains and losses are included in the change in net assets.

#### **NET ASSET PRESENTATION**

The classification of the School's net assets and its support, revenue and expenses is based on the existence or absence of donor-imposed restrictions or time restrictions. It requires that the amounts for each of the two classes of net assets: with donor restrictions and without donor restrictions be displayed in a statement of financial position and that the amounts of change in each of those classes of net assets be displayed in a statement of activities.

Net assets with donor imposed restrictions result from (a) contributions and other inflows of assets whose use by the School is limited by donor-imposed stipulations that neither expire by passage of time nor can be fulfilled or otherwise removed by actions of the School and (b) contributions and other inflows of assets whose use by the School is limited by donor-imposed stipulations that either expire by passage of time or can be fulfilled and removed by actions of the School pursuant to those stipulations.

When such stipulations end or are fulfilled, such net assets with donor restrictions are reclassified to net assets without donor restrictions and reported in the statement of activities.

#### CASH AND CASH EQUIVALENTS

For purposes of the Statements of Cash Flows, the School considers all short-term, highly liquid investments with an initial maturity of three months or less to be cash equivalents.

#### FINANCIAL INSTRUMENTS

The School's financial instruments include cash, due from government agencies, marketable securities, accounts payable, advance billing and deferred revenue for which carrying values approximate fair values due to the short maturities of those instruments.

#### LAND, BUILDING AND EQUIPMENT

Property and equipment are recorded at cost. Additions and improvements or betterments in excess of \$5,000 with an estimated useful life of greater than one year are capitalized. Depreciation and amortization are computed using the straight-line method over the estimated useful lives of the assets. Normal replacement and maintenance costs are

#### 2. SUMMARY OF SIGNIFICANT ACCOUNTING POLICIES (CONTINUED)

#### LAND, BUILDING AND EQUIPMENT (CONTINUED)

charged to earnings as incurred and major renewals and significant improvements are capitalized. When assets are retired or otherwise disposed of, the cost and related accumulated depreciation and amortization are removed from the accounts and the resulting gain or loss for the year is included in income.

The estimated useful lives of the fixed assets are as follows:	(Years)
School buildings	20
Building Improvements	20
Leasehold Improvements	10
Furniture and fixtures	7
Office equipment	7
Computer equipment	3
Automobiles	5
Software	3

Depreciation for construction-in-progress will commence over the estimated useful lives of the respective assets when the assets are placed in service.

#### ASSET IMPAIRMENT

The School reviews long-lived assets, including equipment, for impairment whenever events or changes in business circumstances indicate that the carrying amount of an asset may not be fully recoverable. An impairment loss would be recognized when the estimated future cash flows from the use of the asset are less than the carrying amount of that asset. As of June 30, 2021 and 2020, respectively, there were no such losses.

#### RESTRICTED CASH

Restricted cash relates to a reserve accounts that are required to be maintained by the School in accordance with the charter requirements as well as \$3,000,000 in restricted cash as required by the line of credit arrangement with a bank providing the school with a \$4,500,000 line.

#### ADVANCE BILLING

Advance billing represents tuition and fees received for the next school term.

#### DONATED SERVICES

Donated services are recognized as contributions if the services (a) create or enhance nonfinancial assets or (b) require specialized skills, are performed by people with those skills, and would otherwise be purchased by the School. A number of volunteers have made contributions of their time to the School to develop its academic programs or serve on the School's board of trustees.

#### 2. SUMMARY OF SIGNIFICANT ACCOUNTING POLICIES (CONTINUED)

#### DONATED SERVICES (CONTINUED)

Teachers also provided fund-raising services throughout the fiscal year. None of these services are recognized as contributions in the accompanying financial statements since the specialized skill criteria for recognition under U.S. GAAP have not been met.

#### REVENUE RECOGNITION

Revenue from state and local governments resulting from the School's charter status is based on the number of students enrolled, and is recorded when services are performed in accordance with the charter agreement. The New York State Department of Education mandates the rate per pupil. Such revenue is recognized ratably over the related school year in which it is earned.

Revenue from federal and state government grants and contracts is recognized by the School when qualifying expenditures are incurred and billable to the government or when required services have been provided during the applicable school year. Funds received in advance are recorded as unearned revenue.

#### GRANTS AND CONTRACTS RECEIVABLE

Grants and contracts receivable represent funds under charter school contracts that have been billed but not collected as of the date of the financial statements. Grants and contracts receivable are recorded at net realizable value. As of June 30, 2021 and 2020, the School's management has determined that there are no potentially uncollectible receivables and thus, an allowance for doubtful accounts is not necessary. Such estimate is based on management's experience, the aging of receivables, subsequent receipts and current economic conditions.

#### STUDENT ENROLLMENT

Enrollment of available class slots is open to all potential student candidates with those residing in the immediate area given first preference. A lottery is held to award these available slots.

#### FUNCTIONAL EXPENSE ALLOCATION

The costs of providing programs and other activities have been summarized on a functional basis in the accompanying statement of activities. The expenses allocated include: Occupancy based on square footage, travel, repairs and maintenance, professional fees and staff development based on time and effort. Accordingly, certain costs have been allocated among the respective programs and supporting services benefited using methodologies developed by management as follows:

#### 2. SUMMARY OF SIGNIFICANT ACCOUNTING POLICIES (CONTINUED)

#### FUNCTIONAL EXPENSE ALLOCATION (CONTINUED)

- Program services represents expenses directly associated with general education and special education for certain students requiring additional attention and guidance.
- Management and general represents expenses related to the overall administration and operation of the School that are not associated with any program services or development.

#### **INCOME TAXES**

The School is exempt from Federal, state and local income taxes under Section 501 (c)(3) of the Internal Revenue Code ("IRC") and therefore has made no provision for income taxes in the accompanying financial statements. In addition, the School has been determined by the Internal Revenue Service not to be a private foundation within the meaning of Section 509(a)(2) and 170 (B)(1)(A)(II) of the IRC. There was no unrelated business income for the years ended June 30, 2021 and 2020, respectively.

The accounting standards on accounting for uncertainty in income taxes address the determination of whether tax benefits claimed or expected to be claimed on a tax return should be recorded in the financial statements. Under that guidance, the School may recognize the tax benefit from an uncertain tax position only if it is more likely than not that the tax position win be sustained on examination by taxing authorities based on the technical merits of the position. Examples of tax positions include the tax-exempt status of the School and various positions related to the potential sources of unrelated business income taxable ("UBIT"). The tax benefits recognized in the financial statements from a tax position are measured based on the largest benefit that has a greater than 50% likelihood of being realized upon ultimate settlement. There were no unrecognized tax benefits identified or recorded as liabilities for fiscal years 2021 and 2020.

The School has filed federal information returns, as required, and all other applicable returns in jurisdictions where required. For the years ended June 30, 2021 and 2020 respectively, there was no interest or penalties recorded or included in the statement of activities. The School is subject to routine audits by a taxing authority. As of June 30, 2021, the School was not subject to any examination by a taxing authority. Management believes it is no longer subject to income tax examination by taxing authorities for the years prior to June 30, 2018.

#### 2. SUMMARY OF SIGNIFICANT ACCOUNTING POLICIES (CONTINUED)

#### USE OF ESTIMATES

The preparation of financial statements in conformity with accounting principles generally accepted in the United States of America requires management to make estimates and assumptions that affect the reported amounts of assets and liabilities and disclosures of contingent assets and liabilities at the date of the financial statements and the reported amounts of revenues and expenses during the reporting period. On an ongoing basis, management evaluates the estimates and assumptions based on new information. Management believes that the estimates and assumptions are reasonable in the circumstances; however, actual results could differ from those estimates.

#### NEW ACCOUNTING STANDARDS ADOPTED AND TO BE ADOPTED

#### Revenue from Contracts with Customers

In May 2014, the FASB issued ASU 2014-09, "Revenue from Contracts with Customers," which is a comprehensive new revenue recognition standard that will supersede existing revenue recognition guidance. The core principle of the guidance is that an entity should recognize revenue to depict the transfer of promised goods and services to customers in an amount that reflects the consideration to which the entity expects to be entitled in exchange for those goods or services. The amendments in this update are required to be applied retrospectively to each prior reporting period presented or with the cumulative effect being recognized at the date of initial application. The School has adopted ASU 2014-09 with no material effect on its financial statements.

#### Leases

On February 25, 2016, the FASB issued ASU 2016-02, "Leases," which will require lessees to recognize a lease liability, which is the lessee's obligation to make lease payments arising from a lease, measured on a discounted basis; and a right-of-use asset, which is an asset that represents the lessee's right to use, or control the use of, a specified asset for the lease term. The standard is effective for non-public business and private not for profit entities for fiscal year beginning after December 15, 2021 and the School is currently evaluating the impact of the pending adoption of ASU 2016-02.

#### 2. SUMMARY OF SIGNIFICANT ACCOUNTING POLICIES (CONTINUED)

#### NEW ACCOUNTING STANDARDS ADOPTED AND TO BE ADOPTED (CONTINUED)

Through June 2021, the Financial Accounting Standards Board ("FASB") issued various updates ("ASUs") to the FASB Accounting Standards Codification ("ASC"). No ASU's were adopted during the year ended June 30, 2021 that had a material effect on its financial statements. In addition, management believes that ASUs that have a prospective effective date will not have a material impact on its financial statements. ASU 2017-07 related to Improving the Presentation of Net Periodic Pension Cost and Net Periodic Postretirement Benefit Cost was implemented in the current fiscal year with no material effect on the financial statements.

#### 3. CONCENTRATION OF CREDIT RISK

The School maintains its cash balances at financial institutions located in New York and are insured by the Federal Deposit Insurance Corporation ("FDIC") up to \$250,000 at each institution. At June 30, 2021 and 2020, the School's uninsured cash balances totaled approximately \$14,700,000 and \$16,630,000 respectively. The School's management monitors the balances in excess of the FDIC coverage to limit any exposure to loss due to credit risk on cash and cash equivalents. However, the School has not experienced any losses in such accounts and does not believe it is exposed to significant risk on its cash and cash equivalent accounts.

#### 4. PUPIL ENROLLMENT AND OTHER REVENUES FROM GOVERNMENT AGENCIES

Under the School's charter school agreement and the Charter Schools Act, the School is entitled to receive funding from the NYSED through pupil enrollment funds. The calculation of the amounts to be paid to the School under these programs is determined by the NYSED and is based on complex laws and regulations, enrollment levels, and economic information related to the home school districts of the children enrolled in the School. If these regulations were to change, or other factors included in the calculations were to change, the level of funding that the School receives could vary significantly.

Federal food subsidies and Title I, II and IV funds are received through grants approved by the U.S. Department of Agriculture and Education, respectively. The State food subsidies are received through grants approved by the NYSED.

The amount received from government agencies and included as revenue in the Statements of Activities consist of the following as of June 30:

	<u>2021</u>	<u>2020</u>
NYSED (pupil enrollment) Federal Government New York State	\$ 13,459,362 403,506 <u>3,245</u>	\$ 12,041,508 374,407 <u>8,395</u>
	\$ <u>13,866,113</u>	\$ <u>12,424,310</u>

#### 5. INVESTMENTS

Investments are carried at fair value and realized and unrealized gains and losses are reflected within investment return, net, in the statements of activities and changes and in net assets. The School invested its excess cash in short-term investments and investment as of June 30, 2019 was \$5,061,464 which matured on January 30, 2020. During the fiscal year ended June 30 2020 short-term investments earned \$57,536, The School did not renew its investment after January 30, 2020.

Investments at June 30 are summarized as follows:

	<u>2020</u>
Investments at beginning of year Investments during the year	\$ 5,061,464 -
Investment return, net	<u>57,536</u>
Investment – Matured	(5,119,000)
Investments at end of year	<u>\$</u>

#### 6. CASH, CASH EQUIVALENTS AND RESTRICTED CASH

The following table summarizes cash, cash equivalent and restricted cash as reported on The statements of cash flow:

	<u>2021</u>	<u>2020</u>
Cash and cash equivalent Restricted cash	\$ 12,177,569 3,078,007	\$ 17,054,605 <u>75,225</u>
Total cash, cash equivalent and restricted cash reported on statement of cash flow	\$ <u>15,255,576</u>	\$ <u>17,129,829</u>

#### 7. ADVANCE BILLING AND DEFERRED REVENUES

The School invoices the appropriate school districts in June for the first two months of the following fiscal year. Those billings will be recognized during the next fiscal year. At June 30, 2021 and 2020, advance billing totaled \$2,315,326 and \$1,993,553, respectively.

#### 7. ADVANCE BILLING AND DEFERRED REVENUES (CONTINUED)

	2021	2020
Balance at the beginning of year Additions: Advance billing issued Reductions: Advance billing earned	\$1,993,553	\$2,041,017
	2,315,326	1,993,553
	<u>1,993,553</u>	2,041,017
Balance at end of year	<u>\$2,315,326</u>	<u>\$1,993,553</u>

As of June 30, 2021 and 2020, the School received no advance payments from school districts. Other deferred revenues as of June 30, 2021 and 2020 were \$0 and \$5,231 respectively.

#### 8. PROPERTY AND EQUIPMENT

At June 30, property and equipment consisted of the following

	 2021	_	2020
Land School buildings	\$ 1,307,889 5,959,997	\$	1,307,889* 5,959,997*
Modular space and related costs	5,959,991		349,985
Building improvements	1,702,610		1,561,613
Furniture and fixtures	115,282		132,931
Computer equipment	434,696		447,362
Office equipment	181,421		15,454
Software	99,769		31,471
Automobiles	129,559		129,559
Equipment			135,766
Lance Annual date delegantistic and	9,931,223		10,072,027
Less: Accumulated depreciation and	0.700.047		4 000 070
amortization	3,780,647		4,230,379
	6,150,576		5,841,648
Construction in progress	4,158,204		3,144,454*
Total	\$ 10,308,780	\$	8,986,102

Depreciation and amortization expense for the years ended June 30, 2021 and 2020 were \$402,168 and \$764,572, respectively.

<sup>\*</sup>Restated

#### 8. PROPERTY AND EQUIPMENT (CONTINUED)

During the year ended June 30, 2020, the School wrote-off certain old assets that no longer had any use or value and incurred a \$13,078 loss on disposition.

#### 9. CREDIT AGREEMENTS

The School had a \$4,500,000 variable revolving line of credit which was unused at June 30, 2021. The line of credit expires on December 31, 2021 with an interest rate equal to the Wall Street Prime Rate with a minimum floor rate of 3.25% and requires the School to maintain a restricted cash balance of \$3,000,000 as collateral.

#### 10. PAYCHECK PROTECTION PROGRAM - SBA LOAN

The School received \$1,630,885 as an assistance from the COVID-19 Paycheck Protection Program – SBA Loan during May 2020 to assist in covering some of the costs of operations, as defined by the program. The loan was forgiven as it was used in accordance with the provisions of the CARES Act and reported as other income on the June 30, 2021 financial statements.

#### 11. EMPLOYEE BENEFIT PLANS

#### **DEFINED CONTRIBUTION PLAN**

The School sponsors a 401(k) plan (the "Plan") that covers substantially all of its eligible employees. Employees are eligible for the Plan upon employment, and participation in the Plan is voluntary. Under the 401 (k) salary reduction provisions of the Plan, employees may elect to defer a portion of their compensation, subject to statutory limitations, and have the deferred amounts contributed to their retirement accounts which become fully vested immediately. The School matches participants' contributions to the Plan up to 4% of the individual participants' annual compensation. The School's contribution recognized in the Statements of Activities and Changes in Net Assets was \$160,522 and \$168,710 for the years ended June 30, 2021 and 2020, respectively. The Plan's assets are held in a separate trust for the exclusive benefit of the participants and beneficiaries and are not included in the accompanying financial statements.

#### **DEFINED BENEFIT PLAN**

The School sponsors a defined benefit pension plan (the "Cash Balance Plan") covering substantially all of its employees. Pension benefits are based on years of service and the employee's compensation during the last five years of employment. The School's funding policy is to make the minimum annual contribution required by applicable regulations. Contributions are intended to provide not only for benefits attributed to service to date but also for those expected to be earned in the future.

### 11. EMPLOYEE BENEFIT PLANS (CONTINUED) DEFINED BENEFIT PLAN (CONTINUED)

Pension Plan	obligations	and funded status:
--------------	-------------	--------------------

Projected benefit obligation at June 30 Pension Plan assets at fair value at June 30	<u>2021</u> \$(2,478,707) <u>2,686,751</u>	2020 \$(2,106,504) 2,359,578
Funded status	<u>\$ 208,044</u>	<u>\$253,074</u>
Reconciliation of Projected benefit obligation:		
Benefit Obligation, Beginning of the Year Service Cost Interest Cost Actuarial Gain	\$(2,106,504) (642,876) (49,974) 	\$ (1,564,907) (578,293) (53,446) <u>90,142</u>
Current year Benefit Obligation	\$(2,478,707)	\$(2,106,504)
Funded Position:		
Projected benefit obligation Market value of Assets	\$(2,478,707) <u>2,686,751</u>	\$(2,106,504) <u>2,359,578</u>
Funded status	208,044	253,074
Net Gain/(Loss)	23,480	63,694
Prepaid benefit Cost	\$184,564	\$189,380

#### **Actuarial Assumptions**

Based on discount rate of 2.80% at 6/30/2021 and 2.55% at 6/30/2020

Weighted-average rate of compensation increase: 3.0%

Mortality tables used:

For 2021, Pri-2012 Healthy Annuitant Tables with Generational Improvements using Scale MP-2020

For 2020, Pri2012 Health Annuitant Tables with Generational Improvements using Scale MP-2020

### 11. EMPLOYEE BENEFIT PLANS (CONTINUED) DEFINED BENEFIT PLAN (CONTINUED)

Amounts recognized in the Statement of Financial Position:

	<u>2021</u>	<u>2020</u>
Noncurrent Assets Current Liabilities Noncurrent Liabilities	\$ 208,044 - 	\$ 253,074 - -
Pension asset	\$ <u>208,044</u>	\$ <u>253,074</u>
Total Other Comprehensive Income:		
Total Other Comprehensive Income Prior Service Cost at End of Year Net (Gain)/Loss at End of Year Balance at June 30, 2021	\$ - \$ (23,480) \$ (23,480)	
Net Periodic Benefit Cost:		
Actuarial Assumptions		
Discount Rate Expected Return on Plan Assets Salary Scale Average Future Service	2.55% 2.55% 3.00% 20.25	3.50% 3.50% 3.00% 20.07
Components of Net Periodic Benefit Cost		
Service Cost Interest Cost Expected Return on Assets Amortization of ATO Amortization of Prior Service Cost Amortization of Net (Gain)/Loss Preliminary Net Periodic Benefit Cost	642,876 49,974 (65,618) - - - - 627,232	578,293 53,446 (73,578) - - - 558,161
Curtailment (G)/L Recognized Settlement (G)/L Recognized Special Termination (G)/L Recognized Net Periodic Benefit Cost	- - - 627,232	- - - 558,161

### 11. EMPLOYEE BENEFIT PLANS (CONTINUED) DEFINED BENEFIT PLAN (CONTINUED

#### **Expected Benefit Payments:**

Year	Active	Termina	ted Re	tired	7	Γotal
2021 2022 2023 2024 2025 2026 2027 2028	\$200,044 \$ 25,049 \$ 61,940 \$ 35,396 \$ 22,493 \$ 54,474 \$136,770 \$ 62,028	\$\$\$\$\$\$\$\$\$\$\$\$	\$\$\$\$\$\$\$\$\$\$\$\$\$\$\$\$\$\$\$\$\$\$\$\$\$\$\$\$\$\$\$\$\$\$\$\$\$\$	- - - - - -	\$ \$ \$ \$ \$ \$ \$ \$ 1	00,044 25,049 61,940 35,396 22,493 54,474 36,770 62,028
2029 2030	\$ - \$ 16,388	\$ - \$ -	\$	- -	\$ <u>\$</u>	- 16,388
Total	\$614,582	\$ -	\$	-	\$6	14,582

Accounting principles generally accepted in the United States of America establishes a framework for measuring fair value. The framework provides a fair value hierarchy that prioritizes the inputs to valuation techniques to measure fair value. The hierarchy gives the highest priority to unadjusted quoted prices in active markets for identical assets or liabilities (Level 1 measurements) and the lowest priority to unobservable inputs (Level 3) measurements). The three levels of the fair value hierarchy under FASB ASC 820-10 are described below:

Level 1 - Inputs to valuation methodology are unadjusted quoted process for identical assets or

liabilities in active markets.

#### Level 2 – Inputs to the valuation methodology include:

Quoted prices for similar assets or liabilities in active markets; Quoted prices for identical or similar assets or liabilities in inactive markets; Inputs other than quoted prices that are observable for the asset or liability;

Inputs that are derived principally from or corroborated by observable market data By correlation or other means.

If the asset or liability has a specified (contractual) term, the level 2 input must be observable for substantially the full term of the asset or liability

### 11. EMPLOYEE BENEFIT PLANS (CONTINUED) DEFINED BENEFIT PLAN (CONTINUED

Level 3 – Inputs to the valuation methodology are unobservable and significant to the fair value measurements.

The assets or liability's fair value measurement level within the fair value hierarchy is based on the lowest level of any input that is significant to the fair value measurement. Valuation techniques used nee to maximize the use of observable inputs and minimize the use of unobservable inputs.

Following is a description of the valuation methodology used for assets measured at fair value. There have been no changes in the methodology used at June 30, 2021 and 2020:

Cash and cash equivalents and money market funds: Fair value equals cost.

The preceding method described may produce a fair value calculation that may not be indicative of net realizable value or reflective of future fair values. Furthermore, while the School believes its valuation method is appropriate and consistent with other market participants, the use of different methodologies or assumptions to determine fair value of certain financial instruments could result in a different fair value measurement at the reporting date.

The following table sets forth by level, within the fair value hierarchy; the School's Pension Plan assets measured at fair value on a recurring basis as of June 30, 2021 and 2020:

	Assets at Fair Value @ June 30, 2021						
Asset Class	<u>Total</u>	Level 1 Level 2					
Cash Fixed Income Securities	\$ 2,226,775 \$ 459,976 \$ 2,686,751	\$ 2,226,775					
	Assets at F	air Value @ June 30, 2020					
Asset Class	<u>Total</u>	<u>Level 1</u> <u>Level 2</u>					
Cash Certificates of Deposit	\$ 5,033 \$ <u>2,354,545</u> \$ <u>2,359,578</u>	\$ 5,033					

#### 12. LEASES

#### OPERATING LEASES

On June 30, 2016, the School entered into a new four-year non-cancelable lease agreement with its existing landlord and agreed to occupy additional space. The agreement provides for base rent plus utility costs and property insurance costs and expired June 30, 2020. The lease provides for four renewal options of five years each at a two percent increase in rental payments over the prior year.

Minimum future rental payments under non-cancelable operating leases having remaining terms in excess of one year as of June 30, 2021 for each of the next five years and in the aggregate are:

Year ending June 30:	<u>Amount</u>
2022	\$ 441,888
2023	406,454
2024	410,568
2025	418,776
Total minimum future rental payments	\$ 1,677,686

Rental expense was \$502,146 and \$484,132 for the years ended June 30, 2021 and 2020, respectively.

#### 13. CONCENTRATIONS OF CREDIT RISK

The School receives approximately 86% and 95% all of its support and revenue from per pupil funding from the New York State Department of Education during the years ended June 30, 2021 and 2020, respectively. Additionally, the School's grants receivable consists of approximately 99% and 99% from the New York State Department of Education respectively. If the School's charter was modified, reducing or eliminating these revenues, the School's finances could be materially adversely affected and would have a significant impact on the School's ability to carry out its activities at current levels.

#### 14. NONCOMPLIANCE WITH GRANTOR RESTRICTIONS

Certain grants and contracts may be subject to audit by the funding sources. Such audits might result in disallowances of costs submitted for reimbursements. Management is of the opinion that such cost disallowances, if any, will not have a material effect on the School's financial statements. Accordingly, no amounts have been provided in the accompanying financial statements for such potential claims.

#### 15. CONTIGENCIES

#### LITIGATION

The School continues to be a defendant in employment related lawsuits and arbitration matters. The School has defended itself vigorously in these matters. The losses, if any, from the open claims are not expected to have a material effect on the School's financial position or results of operations.

#### 16. SUBSEQUENT EVENTS

The School's management has performed subsequent event procedures through October 29, 2021, which is the date the financial statements were available for issuance.

In October 2021, the School completed the purchase of a parcel of land adjacent to its existing school building and the previously purchased land. Plans include the construction of a school facility on both parcels of land. The Plans will be financed by the issuance of Nassau County backed bonds for approximately \$28 million. The School has engaged an underwriting firm to complete the financing and begin construction.

#### 17. RISK TO OPERATIONS

The United States continues to be in the midst of a national health emergency related to a virus, commonly known as Novel Coronavirus (COVID-19). The overall consequences of COVID-19 on a national, regional and local level remain unknown, but has the potential to result in a significant economic impact. The impact of this situation on the School and its future results and financial position remains undeterminable. The School received a Paycheck Protection Program loan from the SBA in the amount of \$1,630,885 as disclosed in Footnote 10 which assisted the School in going through the economic impact of the pandemic.



# INDEPENDENT AUDITOR'S REPORT ON INTERNAL CONTROL OVER FINANCIAL REPORTING AND ON COMPLIANCE AND OTHER MATTERS BASED ON AN AUDIT OF FINANCIAL STATEMENTS PERFORMED IN ACCORDANCE WITH GOVERNMENT AUDITING STANDARDS

To The Board of Trustees Roosevelt Children's Academy Charter School, Inc.

We have audited, in accordance with the auditing standards generally accepted in the United States of America and the standards applicable to financial audits contained in Government Auditing Standards issued by the Comptroller General of the United States, the financial statements of Roosevelt Children's Academy Charter School, Inc. (the "School") (a nonprofit organization), which comprise the statement of financial position as of June 30, 2021, and the related statements of activities and cash flows for the year then ended, and the related notes to the financial statements, and have issued our report thereon dated October 29, 2021.

#### Internal Control over Financial Reporting

In planning and performing our audit of the financial statements, we considered the School's internal control over financial reporting (internal control) to determine the audit procedures that are appropriate in the circumstances for the purpose of expressing our opinion on the financial statements, but not for the purpose of expressing an opinion on the effectiveness of the School's internal control. Accordingly, we do not express an opinion on the effectiveness of the School's internal control.

A deficiency in internal control exists when the design or operation of a control does not allow management or employees, in the normal course of performing their assigned functions, to prevent, or detect and correct, misstatements on a timely basis. A material weakness is a deficiency, or a combination of deficiencies, in internal control, such that there is a reasonable possibility that a material misstatement of the School's financial statements will not be prevented, or detected and corrected on a timely basis. A significant deficiency is a deficiency, or a combination of deficiencies, in internal control that is less severe than a material weakness, yet important enough to merit attention by those charged with governance.

Our consideration of internal control was for the limited purpose described in the first paragraph of this section and was not designed to identify all deficiencies in internal control that might be material weaknesses or significant deficiencies. Given these limitations, during our audit we did not identify any deficiencies in internal control that we consider to be material weaknesses. However, material weaknesses may exist that have not been identified.

#### **Compliance and Other Matters**

As part of obtaining reasonable assurance about whether the School's financial statements are free from material misstatement, we performed tests of its compliance with certain provisions of law, regulations, contracts, and grant agreements, noncompliance with which could have a direct and material effect on the determination of financial statement amounts. However, providing an opinion on compliance with those provisions was not an objective of our audit, and accordingly, we do not express such an opinion. The results of our tests disclosed no instances of noncompliance or other matters that are required to be reported under Government Auditing Standards.

#### **Purpose of this Report**

The purpose of this report is solely to describe the scope of our testing of internal control and compliance and the results of that testing, and not to provide an opinion on the effectiveness of the School's internal control or on compliance. This report is an integral part of an audit performed in accordance with Government Auditing Standards in considering the School's internal control and compliance. Accordingly, this communication is not suitable for any other purpose.

Woodbury, New York October 29, 2021

Reid CPAS, LIP



### Transmittal Form Annual Financial Statement Audit Report

for SUNY Authorized Charter Schools

Charter School Name:	Roosevelt Children's Academy Charter School				
Audit Period:	2020-21				
Prior Period:	2019-20				
Report Due Date:	Monday, November 1, 2021				
School Fiscal Contact Name:	Philip Leconte	*			
School Fiscal Contact Email:					
School Fiscal Contact Phone:					
School Audit Firm Name:	Reid CPAs IIp				
School Audit Contact Name:	Patrick Yaghdjin				
School Audit Contact Email:					
School Audit Contact Phone:					

#### SUNY CHARTER SCHOOLS INSTITUTE - Reporting Requirements:

Online Portal: <a href="https://my.epicenternow.org/">https://my.epicenternow.org/</a>

#### Required 8 Items:

- 1) The independent auditor's report on financial statements and notes;
- 2) Excel template file with appropriate sheets completed: Financial Position, Statement of Activities, Cash Flow and Functional Expenses worksheets; and
- 3) Reports on internal controls over financial reporting and on compliance.

#### And, if applicable:

The additional items listed below should be included if applicable. Please explain the reason(s) if the items are not included. Examples might include: a written management letter was not issued; the school did not expend federal funds in excess of the Single Audit Threshold of \$750,000; the management letter response will be submitted by the following date (should be no later than 30 days from the submission of the report); etc. If not applicable enter "N/A."

		If not included , state the reason(s) below. Or, if not applicable fill in "N/A"):
4)	Management Letter	N/A
5)	Management Letter Response	N/A
6)	Form 990; or Extension Form 8868	
	Federal Single Audit/ Uniform Guidance in 2 CFR Part 200, Subpart F	N/A
8)	Corrective Action Plan	N/A

## ROOSEVELT CHILDREN'S ACADEMY CHARTER SCHOOL Statement of Financial Position as of June 30, 2021

<u>ASSETS</u>			2020-21		2019-20	
CURRENT ASSETS						
Cash and cash equivalents Grants and contracts receivable		\$	12,177,569 215,549	\$	17,054,605 2,920,049	
Accounts receivables Prepaid expenses			3,851,700 244,166		- 268,051	
Contributions and other receivables	TOTAL CURRENT ASSETS		16,488,984		20,242,705	
PROPERTY, BUILDING AND EQUIPMENT, net			10,308,780		8,986,102	
OTHER ASSETS			3,344,882		358,670	
	TOTAL ASSETS		30,142,646		29,587,477	
LIABILITIES AND NE	T ASSETS					
CURRENT LIABILITIES						
Accounts payable and accrued expenses Accrued payroll and benefits		\$	43,058 923,642	\$	844,026 -	
Deferred Revenue			2,315,326		1,998,784	
Current maturities of long-term debt Short Term Debt - Bonds, Notes Payable			-		-	
Other		·				
	TOTAL CURRENT LIABILITIES		3,282,026		2,842,810	
LONG-TERM LIABILITIES						
Deferred Rent	h accompand an about the		-		1 (20 995	
All other long-term debt and notes payable, ne	TOTAL LONG-TERM LIABILITIES		<u> </u>		1,630,885 1,630,885	
	TOTAL LIABILITIES		3,282,026		4,473,695	
NET ASSETS						
Without Donor Restrictions With Donor Ristrictions			26,752,240 108,380		25,029,108 84,674	
	TOTAL NET ASSETS		26,860,620		25,113,782	
	TOTAL LIABILITIES AND NET					
	ASSETS		30,142,646		29,587,477	

CK - Should be zero

# ROOSEVELT CHILDREN'S ACADEMY CHARTER SCHOOL Statement of Activities as of June 30, 2021

	2020-21					2019-20		
		ithout Donor Restrictions		With Donor Restrictions		Total		Total
DEVENUE CAINS AND OTHER SUPPORT								
REVENUE, GAINS AND OTHER SUPPORT								
Public School District		42.450.262	_			42.450.262		42.044.50
Resident Student Enrollment	\$	13,459,362	\$	-	\$	13,459,362	\$	12,041,508
Students with disabilities		-		-		-		
Grants and Contracts								
State and local		3,245		-		3,245		8,395
Federal - Title and IDEA		299,692		-		299,692		148,169
Federal - Other		1,737,100		-		1,737,100		221,238
Other		-		-		-		281,056
NYC DoE Rental Assistance		-		-		-		
Food Service/Child Nutrition Program		-		-				
TOTAL REVENUE, GAINS AND OTHER SUPPORT		15,499,399		-		15,499,399		12,700,366
EXPENSES								
Program Services								
Regular Education	\$	10,531,590	\$	-	\$	10,531,590	\$	10,984,640
Special Education		1,747,758		-		1,747,758		1,872,103
Other Programs		-		-		-		
Total Program Services		12,279,348		-		12,279,348		12,856,749
Management and general		1,590,386		-		1,590,386		1,598,530
Fundraising		4,714		-		4,714		20,133
TOTAL OPERATING EXPENSES		13,874,448		-		13,874,448		14,475,412
SURPLUS / (DEFICIT) FROM SCHOOL OPERATIONS		1,624,951		-		1,624,951		(1,775,046
SUPPORT AND OTHER REVENUE								
Contributions								
Foundations	\$	-	\$	-	\$	-	\$	-
Individuals		-		-		-		
Corporations		5,000		-		5,000		
Fundraising		(4,714)		4,714		-		27,303
Interest income		69,202		-		69,202		
Miscellaneous income		28,693		18,991		47,684		(13,078
Net assets released from restriction		-		-		_		
TOTAL SUPPORT AND OTHER REVENUE		98,181		23,705		121,886		14,225
CHANGE IN NET ASSETS		1,723,132		23,705		1,746,837		(1,760,821
NET ASSETS BEGINNING OF YEAR		25,029,108		84,675		25,113,783		26,874,603
PRIOR YEAR/PERIOD ADJUSTMENTS		-		-		-		
NET ASSETS END OF YEAR	۲.	26,752,240	<b>,</b>	108,380		26,860,620	\$	25,113,782

## ROOSEVELT CHILDREN'S ACADEMY CHARTER SCHOOL Statement of Cash Flows as of June 30, 2021

	2020-21		2019-20	
		2020-21	2019-20	
CASH FLOWS - OPERATING ACTIVITIES				
Increase (decrease) in net assets	\$	1,746,837	\$ (1,760,821)	
Revenues from School Districts		-	-	
Accounts Receivable		-	-	
Due from School Districts		(1,175,660)	(248,369)	
Depreciation		402,168	764,572	
Grants Receivable		-	-	
Due from NYS		-	-	
Grant revenues		-	-	
Prepaid Expenses		23,884	156,710	
Accounts Payable		122,676	59,225	
Accrued Expenses		-	-	
Accrued Liabilities		-	-	
Contributions and fund-raising activities		-	-	
Miscellaneous sources		-	-	
Deferred Revenue		321,773	(47,464)	
Interest payments		-	-	
Other		(1,630,885)	(76,594)	
Other		(5,231)	(1,606,620)	
NET CASH PROVIDED FROM OPERATING ACTIVITIES	\$	(194,438)	\$ (2,759,361)	
CASH FLOWS - INVESTING ACTIVITIES				
Purchase of equipment		(1,724,846)	(782,506)	
Other		-	 5,061,464	
NET CASH PROVIDED FROM INVESTING ACTIVITIES	\$	(1,724,846)	\$ 4,278,958	
CASH FLOWS - FINANCING ACTIVITIES				
Principal payments on long-term debt		-	-	
Other		45,030	 1,630,885	
NET CASH PROVIDED FROM FINANCING ACTIVITIES	\$	45,030	\$ 1,630,885	
NET (DECREASE) INCREASE IN CASH AND CASH EQUIVALENTS	\$	(1,874,254)	\$ 3,150,482	
Cash at beginning of year		17,129,830	 13,979,348	
CASH AND CASH EQUIVALENTS AT END OF YEAR	\$	15,255,576	\$ 17,129,830	

# ROOSEVELT CHILDREN'S ACADEMY CHARTER SCHOOL Statement of Functional Expenses as of June 30, 2021

	2020-21							2019-20		
			Program	Services		Sı	upporting Services			
	No. of Deathless	Regular					Management and			
	No. of Positions	Education	Special Education	Other Education	Total	Fund-raising	General	Total	Total	
Personnel Services Costs		\$	\$	\$	\$	\$	\$ \$		\$	\$
Administrative Staff Personnel	22.00	-	-	-	-	-	833,623	833,623	833,623	2,049,868
Instructional Personnel	88.00	5,425,732	869,554	-	6,295,286	-	-	-	6,295,286	4,690,094
Non-Instructional Personnel	17.00	582,096	-	-	582,096	-	194,032	194,032	776,128	1,164,110
Total Salaries and Staff	127.00	6,007,828	869,554	-	6,877,382	-	1,027,655	1,027,655	7,905,037	7,904,072
Fringe Benefits & Payroll Taxes		1,336,367	193,422	-	1,529,789	-	228,589	228,589	1,758,378	1,751,561
Retirement		629,257	91,076	-	720,333	-	107,636	107,636	827,969	654,038
Management Company Fees		-	-	-	-	-	-	-	-	-
Legal Service		38,261	2,218	-	40,479	-	14,971	14,971	55,450	62,856
Accounting / Audit Services		34,224	1,984	-	36,208	-	13,392	13,392	49,600	72,500
Other Purchased / Professional / Cons	sulting Services	571,577	128,916	-	700,493	-	28,485	28,485	728,978	706,169
Building and Land Rent / Lease / Facili	ity Finance Interest	376,610	100,429	-	477,039	-	25,107	25,107	502,146	484,132
Repairs & Maintenance		255,641	68,171	-	323,812	-	17,043	17,043	340,855	354,455
Insurance		98,413	5,705	-	104,118	-	38,510	38,510	142,628	140,019
Utilities		192,285	41,482	-	233,767	-	28,054	28,054	261,821	277,302
Supplies / Materials		262,911	69,788	-	332,699	-	16,244	16,244	348,943	425,026
Equipment / Furnishings		-	-	-	-	-	-	-	-	-
Staff Development		42,123	10,531	-	52,654	-	-	-	52,654	233,993
Marketing / Recruitment		-	-	-	-	-	-	-	-	15,682
Technology		-	-	-	-	-	-	-	-	-
Food Service		186,262	46,565	-	232,827	-	-	-	232,827	361,538
Student Services		135,362	33,841	-	169,203	-	-	-	169,203	86,391
Office Expense		12,115	702	-	12,817	-	4,741	4,741	17,558	113,751
Depreciation		301,626	80,434	-	382,060	-	20,108	20,108	402,168	764,572
OTHER		50,728	2,940	_	53,668	4,714	19,851	24,565	78,233	67,355
Total Expenses		\$ 10,531,590	\$ 1,747,758	\$ -	\$ 12,279,348	\$ 4,714	\$ 1,590,386 \$	1,595,100	\$ 13,874,448	\$ 14,475,412



#### 2021 DISCLOSURE OF FINANCIAL INTEREST FORM

Disclosure of financial interest by a not-for-profit charter school education corporation trustee For the school year ended June 30, 2021

Education Co	orporation, Trustee Name and Position(	s)				
Name of education corporation:	Roosevelt Children's Academy					
Name of trustee (print):	King V Cheek					
Position(s) on board, if any (e.g., chair, treasurer, committee chair, etc.):	Trustee					
Email Address:						
Home Address	Busines	s Address				
Please complete with <i>changes</i> on						
Street:	Business Name:	,				
City, State Zip:	Street:					
Phone:	City, State Zip:					
	Phone:					
	Questions					
<ol> <li>Are you, or have you been during the last education corporation? [If you check yes</li> </ol>	s school year (July 1-June 30), an employee of the $a$ , answer $a$ , $a$ , $a$ , $a$ and $a$ .	O Yes				
1a) Description of the position:						
1b) Salary:						
1c) Start date:						
the foregoing being an "interested perse education corporation, or who could oth	egal adoption/guardianship, to, or do you cohab on") who is, or, during the last school year (July 1 terwise benefit from your being a trustee? If yes, nformation) that you ("self") or any interested pe the prior school year.	-June 30), was employed by the please identify each interest/				

Name and Relationship	Nature of Financial Interest/Transaction	Approximate Value of the Business Conducted	Steps Taken to Avoid a Conflict of Interest, (e.g., did not vote, did not participate in discussion)	Date of Transaction(s) or "Ongoing"

3) Identify each individual, business, corporation, union association, firm, partnership, committee, proprietorship, franchise holding company, joint stock company, business or real estate trust, non-profit organization, or other organization or group of people doing business with the education corporation and in which such entity, during the preceding school year (July 1 – June 30), you and/or an interested person had a financial interest or other relationship. If you or an interested person are a member, director, officer, or employee of an organization doing business with the education corporation through a management, shared services, or other services agreement, you need not list every transaction between such entity and the education corporation; rather, please identify only the name of the entity, the applicable position in the entity as well as the relationship between such entity and the education corporation.

■ None

Name and Relationship	Entity Conducting Business with the Education Corporation	Nature of Business Conducted	Approximate Value of the Business Conducted	Steps Taken to Avoid Conflict of Interest	Date of Transaction(s) or "Ongoing"

Trust	 SIG	na	т	70
- I I U S I	 JIE	па	. u	

Signature:

king V Cheek king V Cheek (Aug 4, 2021 08:43 EDT)

By signing this Disclosure of Financial Interest Form, the trustee certifies that the information contained in this disclosure is true and accurate to the best of his or her knowledge.



Education Corporation, Trustee Name and Position(s)

#### 2021 DISCLOSURE OF FINANCIAL INTEREST FORM

Disclosure of financial interest by a not-for-profit charter school education corporation trustee For the school year ended June 30, 2021

Na	me of education corporation:	Roosevelt Children's Academy				
Na	me of trustee (print):	Denise Washington				
	sition(s) on board, if any (e.g., chair, easurer, committee chair, etc.):	Vice Chairperson				
Em	nail Address:					
	Home Address	Business Addre	ess			
	Please complete with <i>changes</i> on	ly: Please complete with <i>cha</i>	nges only:			
Str	eet:	Business Name:				
Cit	y, State Zip:	Street:				
Pho	one:	City, State Zip:				
-	2	Phone:				
		Questions				
1)	Are you, or have you been during the last education corporation? [If you check yes,	school year (July 1-June 30), an employee of the , answer $1a$ ), $1b$ ), and $1c$ )].	O Yes   No			
	1a) Description of the position:					
	1b) Salary:					
	1c) Start date:					
2)	the foregoing being an "interested person education corporation, or who could oth	egal adoption/guardianship, to, or do you cohabitate with on") who is, or, during the last school year (July 1-June 30) erwise benefit from your being a trustee? If yes, please io nformation) that you ("self") or any interested persons hav ne prior school year.	, was employed by the dentify each interest/			

Name and Relationship	Nature of Financial Interest/Transaction	Approximate Value of the Business Conducted	Steps Taken to Avoid a Conflict of Interest, (e.g., did not vote, did not participate in discussion)	Date of Transaction(s) or "Ongoing"

3) Identify each individual, business, corporation, union association, firm, partnership, committee, proprietorship, franchise holding company, joint stock company, business or real estate trust, non-profit organization, or other organization or group of people doing business with the education corporation and in which such entity, during the preceding school year (July 1 – June 30), you and/or an interested person had a financial interest or other relationship. If you or an interested person are a member, director, officer, or employee of an organization doing business with the education corporation through a management, shared services, or other services agreement, you need not list every transaction between such entity and the education corporation; rather, please identify only the name of the entity, the applicable position in the entity as well as the relationship between such entity and the education corporation.

■ None

Name and Relationship	Entity Conducting Business with the Education Corporation	Nature of the Person's Interest in the Entity	Nature of Business Conducted	Approximate Value of the Business Conducted	Steps Taken to Avoid Conflict of Interest	Date of Transaction(s) or "Ongoing"

				10000	
Tru		<b>6</b> 1	10		
		21	ıa	υч	 •

Signature:

Denise Washington
Denise Washington (Aug. 3, 2021 19:06 EDT)

By signing this Disclosure of Financial Interest Form, the trustee certifies that the information contained in this disclosure is true and accurate to the best of his or her knowledge.



#### 2021 DISCLOSURE OF FINANCIAL INTEREST FORM

Disclosure of financial interest by a not-for-profit charter school education corporation trustee For the school year ended June 30, 2021

Education	Corporation, T	rustee Name and Position(s)	
Name of education corporation:	Roosevelt	Children's Academy	
Name of trustee (print):	Rev. Regg	ie Tuggle	
Position(s) on board, if any (e.g., chair, treasurer, committee chair, etc.):	Chairperso	on	
Email Address:			
Home Address		Business Addr	ess
Please complete with <b>changes</b>	only:	Please complete with <i>ch</i> e	anges only:
Street:		Business Name:	
City, State Zip:		Street:	
Phone:		City, State Zip:	
	-	Phone:	
		1000 0 TO 1000 EV	
	Que	estions	ā.
<ol> <li>Are you, or have you been during the l education corporation? [If you check</li> </ol>			O Yes <b>⊚</b> No
1a) Description of the position:			
1b) Salary:			
1c) Start date:			
the foregoing being an "interested pe education corporation, or who could	erson") who is, or, o otherwise benefit ed information) tha	uardianship, to, or do you cohabitate wit during the last school year (July 1-June 30 from your being a trustee? If yes, please at you ("self") or any interested persons ha year.	), was employed by the identify each interest/
□ None			

Name and Relationship	Nature of Financial Interest/Transaction	Approximate Value of the Business Conducted	Steps Taken to Avoid a Conflict of Interest, (e.g., did not vote, did not participate in discussion)	Date of Transaction(s) or "Ongoing"
none	none	none	none	none

3) Identify each individual, business, corporation, union association, firm, partnership, committee, proprietorship, franchise holding company, joint stock company, business or real estate trust, non-profit organization, or other organization or group of people doing business with the education corporation and in which such entity, during the preceding school year (July 1 – June 30), you and/or an interested person had a financial interest or other relationship. If you or an interested person are a member, director, officer, or employee of an organization doing business with the education corporation through a management, shared services, or other services agreement, you need not list every transaction between such entity and the education corporation; rather, please identify only the name of the entity, the applicable position in the entity as well as the relationship between such entity and the education corporation.

■ None

Name and Relationship	Entity Conducting Business with the Education Corporation	Nature of the Person's Interest in the Entity	Nature of Business Conducted	Approximate Value of the Business Conducted	Steps Taken to Avoid Conflict of Interest	Date of Transaction(s) or "Ongoing"

MANAGE			122.0				
Tri	ıet	00	Si	σn	at	III	8

Signature:



By signing this Disclosure of Financial Interest Form, the trustee certifies that the information contained in this disclosure is true and accurate to the best of his or her knowledge.



#### 2021 DISCLOSURE OF FINANCIAL INTEREST FORM

Disclosure of financial interest by a not-for-profit charter school education corporation trustee For the school year ended June 30, 2021

Education C	Corporation, Trustee Name and Position(s)				
Name of education corporation:	Roosevelt Charter Academy	Roosevelt Charter Academy			
Name of trustee (print):	Wanda I. rroyo				
Position(s) on board, if any (e.g., chair, treasurer, committee chair, etc.):	Board of Trustee				
Email Address:					
Home Address	Business Address				
Please complete with <i>changes</i> o	only: Please complete with <i>changes</i> only:				
Street:	Business Name:				
City, State Zip:	Street:				
Phone:	City, State Zip:				
	Phone:				
	Questions				
<ol> <li>Are you, or have you been during the la education corporation? [If you checkyet</li> </ol>	ost school year (July 1-June 30), an employee of the es, answer $1a$ ), $1b$ ), and $1c$ )].	No			
1a) Description of the position:					
1b) Salary:					
1c) Start date:					
the foregoing being an "interested per- education corporation, or who could ot	r legal adoption/guardianship, to, or do you cohabitate with, any person rson") who is, or, during the last school year (July 1-June 30), was employe therwise benefit from your being a trustee? If yes, please identify each identify each information) that you ("self") or any interested persons have held or engithe prior school year.	ed by the interest/			
■ None					

Name and Relationship	Nature of Financial Interest/Transaction	Approximate Value of the Business Conducted	Steps Taken to Avoid a Conflict of Interest, (e.g., did not vote, did not participate in discussion)	Date of Transaction(s) or "Ongoing"

■ None

Name and Relationship	Entity Conducting Business with the Education Corporation	Nature of the Person's Interest in the Entity	Nature of Business Conducted	Approximate Value of the Business Conducted	Steps Taken to Avoid Conflict of Interest	Date of Transaction(s) or "Ongoing"

10000			200	
Tru	CT C	 ıσn	211	
	31.5	 IEII	aıu	

Signature:

Wanda I. Arroyo
Wanda I. Arroyo (Jul 26, 2021 12:47 EDT)



### 2021 DISCLOSURE OF FINANCIAL INTEREST FORM

Disclosure of financial interest by a not-for-profit charter school education corporation trustee For the school year ended June 30, 2021

Education	Corporation, T	rustee Name and Position(s)			
Name of education corporation:	Roosevelt	Children's Academy			
Name of trustee (print):	Toni Burde	Toni Burden			
Position(s) on board, if any (e.g., chair, treasurer, committee chair, etc.):	Trustee				
Email Address:					
Home Address	9.	Business A	Address		
Please complete with <i>change</i> :	sonly:	Please complete wi	th <i>changes</i> only:		
Street:		Business Name:			
City, State Zip:		Street:			
Phone:		City, State Zip:			
		Phone:			
	Qu	estions			
1) Are you, or have you been during the education corporation? [If you check			O Yes <b>⊙</b> No		
1a) Description of the position:					
1b) Salary:					
1c) Start date:					
	·				
2) Are you related, by blood, marriage, the foregoing being an "interested pe education corporation, or who could transaction (and provide the requeste with the education corporation during	erson") who is, or, otherwise benefit ed information) the	during the last school year (July 1-Ju from your being a trustee? If yes, plo at you ("self") or any interested perso	ne 30), was employed by the ease identify each interest/		
□ None					

Nature of Financial Interest/Transaction	Approximate Value of the Business Conducted	Steps Taken to Avoid a Conflict of Interest, (e.g., did not vote, did not participate in discussion)	Date of Transaction(s) or "Ongoing"
part time office clerk	\$20 per hour	did not participate in discussions	ongoing
	Interest/Transaction part time office	Interest/Transaction of the Business Conducted  part time office \$20 per hour	Interest/Transaction of the Business Conducted participate in discussion)  part time office \$20 per hour did not participate in

■ None

Name and Relationship	Entity Conducting Business with the Education Corporation	Nature of Business Conducted	Approximate Value of the Business Conducted	Steps Taken to Avoid Conflict of Interest	Date of Transaction(s) or "Ongoing"

				10000	
Tru		<b>6</b> 1	10		
		21	ıa	Lu	 •

Signature:





### 2021 DISCLOSURE OF FINANCIAL INTEREST FORM

Disclosure of financial interest by a not-for-profit charter school education corporation trustee For the school year ended June 30, 2021

Education Co	rporation, Truste	Name and Position(s	)		
Name of education corporation:	Roosvelt Children's Academy				
Name of trustee (print):	Tyra Cherise W	shington			
Position(s) on board, if any (e.g., chair, treasurer, committee chair, etc.):	Trustee				
Email Address:					
Home Address		Business	Address		
Please complete with <i>changes</i> on	ly:	Please complete v	vith <i>changes</i> only:		
Street:	Bu	iness Name:			
City, State Zip:	Str	eet:			
Phone:	Cit	, State Zip:			
Thore.		•			
	Ph	one:			
	Question	S			
<ol> <li>Are you, or have you been during the last education corporation? [If you check yes,</li> </ol>			O Yes <b>⊚</b> No		
1a) Description of the position:					
1b) Salary:					
1c) Start date:					
2) Are you related, by blood, marriage, or le the foregoing being an "interested perso education corporation, or who could oth transaction (and provide the requested in with the education corporation during the	on") who is, or, during erwise benefit from y nformation) that you (	he last school year (July 1-, our being a trustee? If yes, p	June 30), was employed by the please identify each interest/		

Name and Relationship	Nature of Financial Interest/Transaction	Approximate Value of the Business Conducted	Steps Taken to Avoid a Conflict of Interest, (e.g., did not vote, did not participate in discussion)	Date of Transaction(s) or "Ongoing"

■ None

Name and Relationship	Entity Conducting Business with the Education Corporation	Nature of Business Conducted	Approximate Value of the Business Conducted	Steps Taken to Avoid Conflict of Interest	Date of Transaction(s) or "Ongoing"

10000			200	
Tru	CT C	 ıσn	211	
	31.5	 IEII	aıu	

Signature:

Tyra Washington
Tyra Washington (Jul 19, 2021 14:07 EDT)



### 2021 DISCLOSURE OF FINANCIAL INTEREST FORM

Disclosure of financial interest by a not-for-profit charter school education corporation trustee For the school year ended June 30, 2021

Education Co	rporation, Trustee Name and Position(s)
Name of education corporation:	Roosevelt Children's Academy Charter School
Name of trustee (print):	JOHNSHIHHSIEN CHIEN
Position(s) on board, if any (e.g., chair, treasurer, committee chair, etc.):	Trustee
Email Address:	
Home Address	Business Address
Please complete with <i>changes</i> on	ly: Please complete with <i>changes</i> only:
Street:	Business Name:
City, State Zip:	Street:
Phone:	City, State Zip:
Thone.	
	Phone:
	Questions
1) Are you, or have you been during the last education corporation? [If you check yes	school year (July 1-June 30), an employee of the O Yes O No Answer 1a), 1b), and 1c)].
1a) Description of the position:	
1b) Salary:	
1c) Start date:	
the foregoing being an "interested perso education corporation, or who could oth	egal adoption/guardianship, to, or do you cohabitate with, any person (any of on") who is, or, during the last school year (July 1-June 30), was employed by the erwise benefit from your being a trustee? If yes, please identify each interest/information) that you ("self") or any interested persons have held or engaged in the prior school year.

Name and Relationship	Nature of Financial Interest/Transaction	Approximate Value of the Business Conducted	Steps Taken to Avoid a Conflict of Interest, (e.g., did not vote, did not participate in discussion)	Date of Transaction(s) or "Ongoing"

■ None

Name and Relationship	Entity Conducting Business with the Education Corporation	Nature of Business Conducted	Approximate Value of the Business Conducted	Steps Taken to Avoid Conflict of Interest	Date of Transaction(s) or "Ongoing"

				10000	
Tru		<b>6</b> 1	10		
		21	ıa	Lu	 •

Signature:

John SH Chien
John SH Chien (Jul 13, 2021 10:49 EDT)



### 2021 DISCLOSURE OF FINANCIAL INTEREST FORM

Disclosure of financial interest by a not-for-profit charter school education corporation trustee For the school year ended June 30, 2021

Education Co	orporation, Tru	stee Name and	Position(s)			
Name of education corporation:	Roosevelt Children's Academy					
Name of trustee (print):	Darrell J Gar	Darrell J Garner				
Position(s) on board, if any (e.g., chair, treasurer, committee chair, etc.):	Trustee					
Email Address:						
Home Address			Business Addre	ess		
Please complete with <i>changes</i> or	nly:	Pleas	se complete with <i>cha</i>	<i>inges</i> only:		
Street:		Business Name:				
City, State Zip:		Street:				
Phone:	City, State Zip:					
Thore.						
		Phone:				
	Ques	tions				
<ol> <li>Are you, or have you been during the las education corporation? [If you check yes</li> </ol>			oyee of the	O Yes <b>⊙</b> No		
1a) Description of the position:						
1b) Salary:						
1c) Start date:						
2) Are you related, by blood, marriage, or letter foregoing being an "interested perseducation corporation, or who could off transaction (and provide the requested with the education corporation during to	on") who is, or, du nerwise benefit fro information) that y	ring the last school om your being a tru you ("self") or any ir	year (July 1-June 30) stee? If yes, please i	), was employed by the dentify each interest/		
■ None						

Name and Relationship	Nature of Financial Interest/Transaction	Approximate Value of the Business Conducted	Steps Taken to Avoid a Conflict of Interest, (e.g., did not vote, did not participate in discussion)	Date of Transaction(s) or "Ongoing"

■ None

Name and Relationship	Entity Conducting Business with the Education Corporation	Nature of Business Conducted	Approximate Value of the Business Conducted	Steps Taken to Avoid Conflict of Interest	Date of Transaction(s) or "Ongoing"

#### Trustee Signature

Signature:





# Occupancy Certificate

Printed 05/07/2012

Fee: \$620.00

This certifies that the building hereafter described conforms to the requirements of the Town of Hempstead Building Zone Ordinance and the applicable Building Construction Code:

Section: 55

**Block:** 426

Lot(s): 00640

Bldg\Unit:

Address: 196 W CENTENNIAL AVE ROOSEVELT, NY 11575

Location: N/W/C CENTENNIAL AVE. & LONG BEACH RD.

Project: VARIANCE W/CONDITIONS MAINTAIN 3 CLASSROOM TRAILERS & SITE

IMPROVEMENTS PER BZA GRANT

Building Permit No:

Date: 02/01/2012

Size of Lot:

Zone: B&C

**Declared Cost:** \$75,000.00

Owner: QUEEN OF THE MOST HOLY

Board of Zoning Appeals Case No: 167

Address: 196 W CENTENNIAL AVE

ROOSEVELT, NY 11575

Cert/Occ Number:

Commissioner

TOWN OF HEMPSTEAD BUILDING DEPTMENT CENTLOF OCCU 620.00ITEM CT CHECK 620.00 02 4487E 05-08-12



# Occupancy Certificate

Printed 05/07/2012

Fee: \$620.00

This certifies that the building hereafter described conforms to the requirements of the Town of Hempstead Building Zone Ordinance and the applicable Building Construction Code:

Section: 55

Block: 426

Lot(s): 00640

Bldg\Unit:

Address: 196 W CENTENNIAL AVE ROOSEVELT, NY 11575

Location: N/W/C CENTENNIAL AVE. & LONG BEACH RD.

Project: VARIANCE W/CONDITIONS MAINTAIN 3 CLASSROOM TRAILERS & SITE

IMPROVEMENTS PER BZA GRANT

**Building Permit No:** 

Date: 02/01/2012

Size of Lot:

Zone: B&C

**Declared Cost:** \$75,000.00

Owner: QUEEN OF THE MOST HOLY

Board of Zoning Appeals Case No: 167

Address: 196 W CENTENNIAL AVE

ROOSEVELT, NY 11575

Cert/Occ Number:

July E Batharp

Commissioner

TOWN OF HEMPSTEAD
BUILDING DEPTMENT
CERT OF OCCU
620.00
ITEM CT 1
CHECK
620.00
11:25
02 4487E 05-08-12



July 12, 2021

Town of Hempstead
Department of Buildings
Public Assembly
1 Washington Street
Hempstead, NY 11050-4923

Re: Fire Alarm System
Roosevelt Children's Academy
105 Pleasant Avenue
Roosevelt, NY 11575-1715

## Dear Inspector:

This is to verify that a Fire Alarm test has been performed at the above referenced location on February 18, 2021 in accordance with New York State Fire Code Rules the NFPA Standards and the Nassau County Fire Marshal's requirements.

The Fire Alarm System was found to be in good operating condition.

Sincerely,

## Douglas Walter

Douglas Walter Vice President

# Town of Hempstead

Department of Buildings 1 Washington Street Hempstead, N.Y. 11550-4923



# Occupancy Certificate

Printed 10/5/01

Fee: \$625.00

Certificate Issued: 10/5/01

This certifies that the building hereafter described conforms to the requirements of the Town of Hempstead Building Zone Ordinance and the applicable Building Construction Code:

Section: 55

Block: 334

Lot(s): 06130

NV 11575

Address: 105 PLEASANT AVE.

ROOSEVELT

Location: NE/PLEASANT AVE. & ELLISON AVE.

Project: CONST 1 STY PREFAB SCHOOL BLDG W/ SITE IMPROVEMENTS

**Building Permit No:** 

Date: 7/7/00

Size of Lot:

Zone:

Declared Cost: \$350,000.00

Owner: VICTORY SCHOOL, INC.

Board of Zoning Appeals Case No:

reph Youlla

Address: 712 FIFTH AVE

**NEW YORK** 

NY 10019

Cert/Occ Number:

Commissioner of Bulldings

To	wn o	f He	mpsi	teac	<b>j</b>	
	partm					
	Vashi				_	
	empste				550-4	923

# Occupancy Certificate

TOWN OF HEMPSTEAD BUILDING DEPTHENT CERT. OF OCCU 1,500.00

ITEM CT

CHECK

1,500.00 -

DZ 3152E DZ-13-07

Printed 02/13/2007

Fee: \$1,500.00

This certifies that the building hereafter described conforms to the requirements of the Town of Hempstead Building Zone Ordinance and the applicable Building Construction Code:

Section: 55

Block: 559

Lot(s): 0021

Address: 55 MANSFIELD AVE ROOSEVELT, NY 11575

Location: N/MANSFIELD AVE 436' E/NASSAU RD

Project: INT&EXT ALTS CONV CHURCH ASMBLY TO SCHOOL BZA GRANT W/COND'S(RCA)

**Building Permit No:** 

Date:

09/29/2005

size of Lot:

Zone:

Declared Cost: \$250,000.00

Owner: MT SINAI BAPTIST CHURCH

Board of Zoning Appeals Case No: 1364

Address: 55 MANSFIELD AVE

**ROOSEVELT, NY 11575** 

Cert/Occ Number:

Commissioner of Buildings





# **Occupancy Certificate**

Printed 05/07/2012

Fee: \$620.00

This certifies that the building hereafter described conforms to the requirements of the Town of Hempstead Building Zone Ordinance and the applicable Building Construction Code:

Section: 55

**Block**: 426

Lot(s): 00640

Bldg\Unit:

Address: 196 W CENTENNIAL AVE ROOSEVELT, NY 11575

Location: N/W/C CENTENNIAL AVE. & LONG BEACH RD.

Project: VARIANCE W/CONDITIONS MAINTAIN 3 CLASSROOM TRAILERS & SITE

IMPROVEMENTS PER BZA GRANT

**Building Permit No:** 

Date: 02/01/2012

Size of Lot:

Zone: B&C

**Declared Cost: \$75,000.00** 

Owner: QUEEN OF THE MOST HOLY

Board of Zoning Appeals Case No: 167

Address: 196 W CENTENNIAL AVE

**ROOSEVELT, NY 11575** 

Cert/Occ Number:

Commissioner

TOWN OF HEMPSTEAD
BUILDING DEPTMENT
CENT OF OCCU
620.00
ITEM CT 1
CHECK
6.20.00

11:25
02 4487E 05-08-12

THE OF HEISTER ennigens overex IF OF OTH 375.00

THE CL CHECK

Hempstead ent of Buildings igton Street ad, N.Y. 11550-4923



# बरहा बा Incy Certificate

Printed 06/27/2012

This certifies that the building hereafter described conforms to the requirements of the Town of Hempstead Building Zone Ordinance and the applicable Building Construction Code:

Section: 55

OF GIFFE SEE TO

**Block: 426** 

**Lot(s)**: 00640 65 100 - 116

Address: 196 W.CENTENNIAL AVE ROOSEVELT, NY 11575

Location: N/W/C CENTENNIAL AVE AND LONG BEACH RD

Project: VARIANCE WITH CONDITIONS FOR ALTERATIONS TO MAINTAIN CONVERSION OF

CONVENT TO CHARTER SCHOOL PER BZA

**Building Permit No** 

Date: 05/08/2012

Size of Lot:

Zone: B&C

**Declared Cost: \$25,000.00** 

Owner: QUEEN OF THE MOST HOLY

Board of Zoning Appeals Case No: 36

Address: 196 W CENTENNIAL AVE ROOSEVELT, NY 11575

Cert/Occ Number:

Commissione



# Certificate of Completion

Printed 09/01/2016

Fee: \$0.00

This certifies that Certificate of Completion No. 201610374

has been issued on the following described property.

Dated: 09/01/2016

Section: 55

Block: 426

Lot(s): 00640 -65, 100-116

Bldg\Unit:

Address: 196 W CENTENNIAL AVE ROOSEVELT, NY 11575

Location: N/W/C CENTENNIAL AVE AND LONG BEACH RD

Project: INTERIOR ALTERATIONS TO EXISTING EDUCATIONAL USE

**Building Permit No:** 

Date: 07/12/2016

Size of Lot:

Zone: B&C

Declared Cost: \$125,000.00

Owner: QUEEN OF TJE M HOLY ROS.

**Board of Zoning Appeals Case No:** 

Address: 196 W CENTENNIAL AVE

ROOSEVELT, NY 11575

Certificate Number:





# Certificate of Completion

Printed 09/01/2016

Fee: \$0.00

This certifies that Certificate of Completion No. 201610374

has been issued on the following described property.

Dated: 09/01/2016

Section: 55

Block: 426

Lot(s): 00640 -65, 100-116

Bldg\Unit:

Address: 196 W CENTENNIAL AVE ROOSEVELT, NY 11575

Location: N/W/C CENTENNIAL AVE AND LONG BEACH RD

Project: INTERIOR ALTERATIONS TO EXISTING EDUCATIONAL USE

**Building Permit No:** 

Date: 07/12/2016

Size of Lot:

Zone: B&C

Declared Cost: \$125,000.00

Owner: QUEEN OF TJE M HOLY ROS.

**Board of Zoning Appeals Case No:** 

Address: 196 W CENTENNIAL AVE

ROOSEVELT, NY 11575

Certificate Number:





# Occupancy Certificate

Printed 12/07/2017

Fee: \$1,500.00

This certifies that the building hereafter described conforms to the requirements of the Town of Hempstead Building Zone Ordinance and the applicable Building Construction Code:

Section: 55

**Block:** 558

Lot(s): 00080

Bldg\Unit:

Dated: 12/7/2017

Address: 106 PLEASANT AVE Roosevelt, NY 11575

Location: S/E/C PLEASANT AVE & POWELL ST

Project: VARIANCE W/CONDITIONS CONSTRUCT GYMNASIUM PER BZA GRANT

**Building Permit No:** 

**Date:** 06/27/2016

Size of Lot: IRRG

Zone: B

**Declared Cost:** \$625,000.00


Owner: PHILIP LE CONTE

**Board of Zoning Appeals Case No: 1438** 

Address: 201 DEBEVOISE AVE

ROOSEVELT, NY 11575

Cert/Occ Number:



TOWN OF HEMPSTEAD

CERT.OF OCCU

1,500.00

ITEM CT

CHECK

1,500.00

16:24

01 9720D 12-08-17



# Certification of Occupancy

Printed 07/09/2019

Fee: \$25.00

This certifies that Certificate of Occupancy No. 196204913

Dated: 02/10/1965

has been issued on the following described property.

Section: 55

Block: 426

Lot(s): 00640 -112,115,116&65

Bldg\Unit:

Address: 201 DEBEVOISE AVE ROOSEVELT, NY 11575

Location: S/W/C - DEBEVOISE AVE & N. LONG BEACH AVE

Project: CONVENT

Building Permit No:

Date: 09/01/1962

Size of Lot:

Zone: B

**Declared Cost:** \$273,526.00

Owner: QN MST HOLY RSRY CHURCI

**Board of Zoning Appeals Case No:** 

Address: 22 HARTS AVE

ROOSEVELT,

Cert/Occ Number:



2021-2022 SCHOOL CAI	ENDAR (ROOSEVELT CHILDREN'S ACADEMY CHARTER SCHOOL)
August 18, 2021	Administrators & Coaches Return to Work
August 25 – September 3, 2021	Teachers Return to Work - Staff Development
September 6, 2021	Labor Day (School Closed)
September 7-8, 2021	Rosh Hashana (School Closed)
September 9, 2021	First Day of School
September 10, 2021	Academic Night at Hofstra University (6 p.m.)
September 13, 2021	Open House (K-3) (5 p.m. – 8 p.m.)
September 14, 2021	Open House (4-8) (5 p.m. – 8 p.m.)
September 16, 2021	Yom Kippur (School Closed)
October 11, 2021	Columbus Day (School Closed)
October 15, 2021	Quarter 1 Progress Reports Sent Home
October 25, 2021	After School Begins
November 1, 2021	Parent/Teacher Conferences Noon Dismissal for Students)
, , , , , , , , , , , , , , , , , , , ,	(1 p.m4 p.m. & 5 p.m8 p.m.)
November 2, 2021	Parent/Teacher Conferences (No Students in Attendance) (8 a.m. – 1 p.m.)
November 11, 2021	Veterans Day (School Closed)
November 19, 2021	Quarter 1 Report Cards Sent Home
November 24, 2021	Noon Dismissal
November 25 & 26, 2021	Thanksgiving Recess (School Closed)
November 29, 2021	Students Return To School
December 22, 2021	Noon Dismissal
December 23, 2021- January 2, 2022	Winter Recess (School Closed)
January 3, 2022	Students Return To School
January 7, 2022	Quarter 2 Progress Reports Sent Home
January 17, 2022	Martin Luther King Jr. Day (School Closed)
February 4, 2022	Staff Development (Noon Dismissal for Students)
February 9, 2022	Quarter 2 Report Cards Sent Home
February 21-25, 2022	Mid-Winter Recess (School Closed)
February 28, 2022	Students Return To School
March 16, 2022	Parent/Teacher Conferences (Noon Dismissal for Students) Qrt3 Progress Home
	(1 p.m4 p.m. & 5 p.m8 p.m.)
March 29, 2022 – March 31, 2022	Grades 3-8 NYS ELA Assessment
April 11, 2022 – May 20, 2022	NYSESLAT Assessment (Speaking)
April 15, 2022 – April 22, 2022	Spring Recess (School Closed)
April 25, 2022	Students Return To School
April 26, 2022 – April 28, 2022	Grades 3-8 NYS Math Assessment
April 28, 2022	Quarter 3 Report Cards Sent Home
May 9, 2022 – May 20, 2022	NYSESLAT Assessment (Listening, Reading, Writing)
May 24, 2022 – June 3, 2022	Grades 8 NYS Science Assessment (Performance)
May 27, 2022	Noon Dismissal
May 30, 2022	Memorial Day (School Closed)
May 31, 2022	Students Return To School
June 1, 2022	Quarter 4 Progress Report Cards Home
June 6, 2022	Grade 8 NYS Science Assessment (Written)
June 17, 2022	Juneteenth Celebration
June 18, 2022	Graduation – <b>K, 5</b> <sup>th</sup> & 8 <sup>th</sup> (Hofstra University)
June 23, 2022	Last Day of School Students (Noon Dismissal) & Qrt 4 Report Cards Sent Home