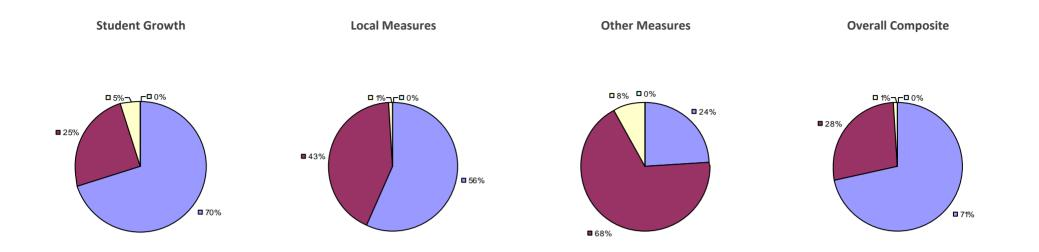
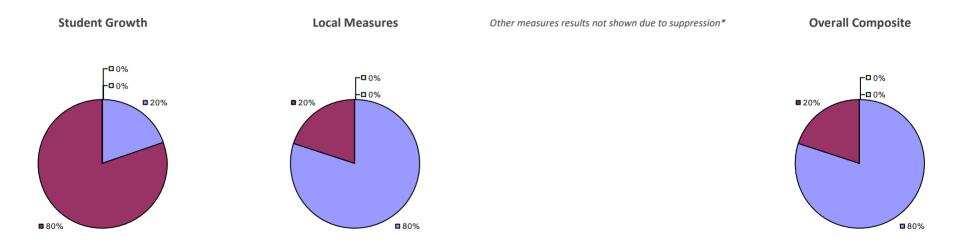
ADDISON CSD Education Law 3012-c

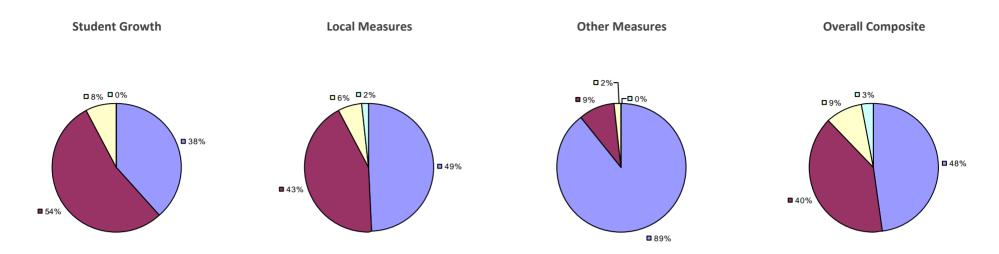


Student Growth Local Measures Other Measures Overall Composite

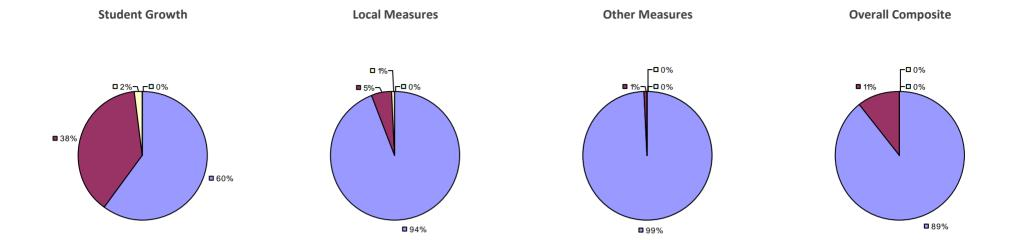
2014-15 PRINCIPAL EVALUATION RESULTS

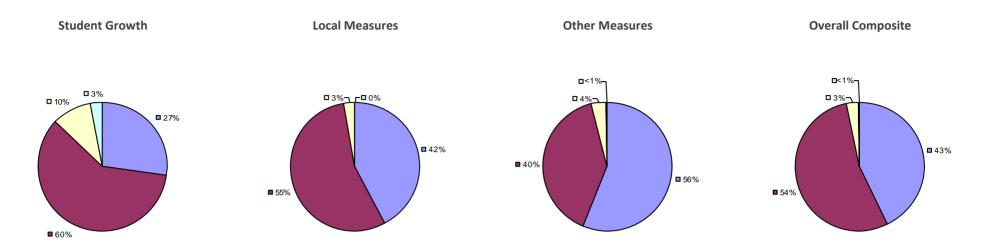


^{*} Data is suppressed if 100% of teachers/principals received the same rating or if the total teachers/principals in an LEA is less than five.

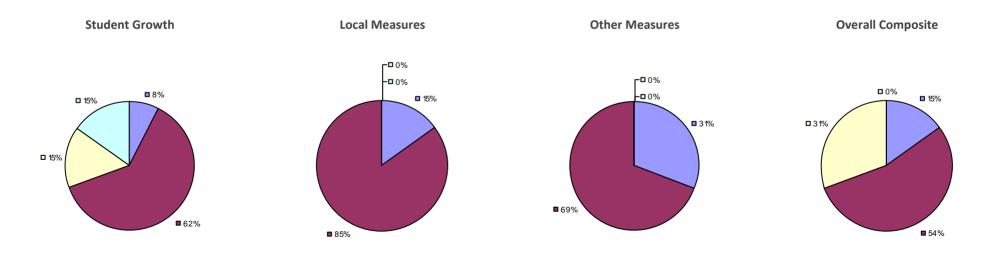


AKRON CSD Education Law 3012-c

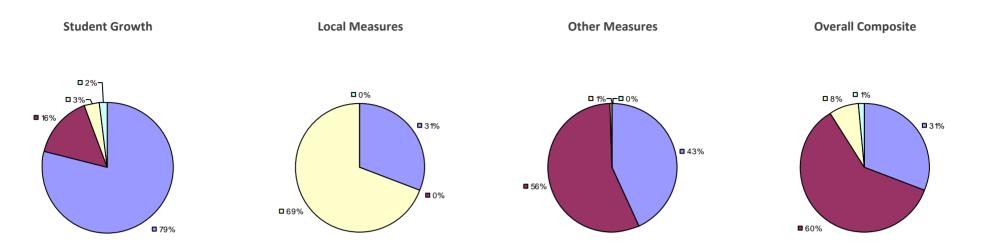


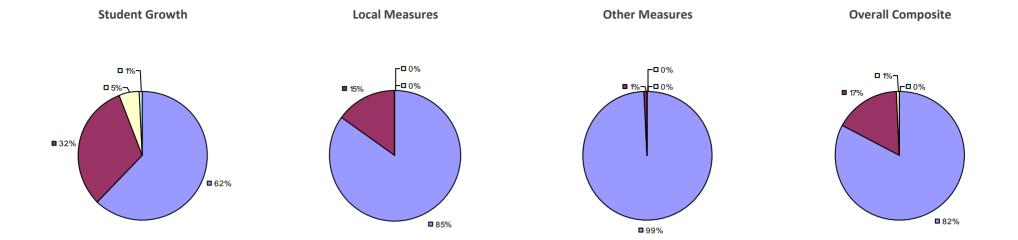


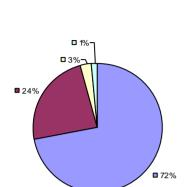
2014-15 PRINCIPAL EVALUATION RESULTS



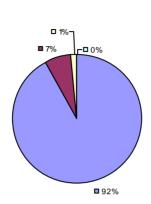
^{*} Data is suppressed if 100% of teachers/principals received the same rating or if the total teachers/principals in an LEA is less than five.



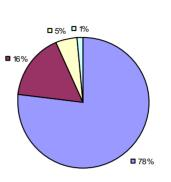




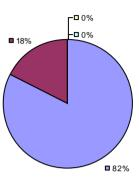
Student Growth



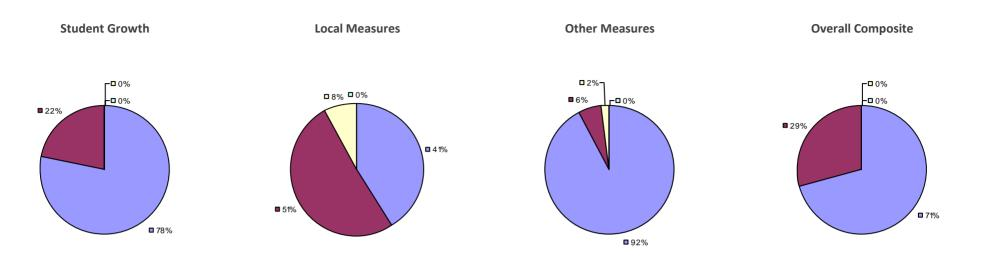
Local Measures

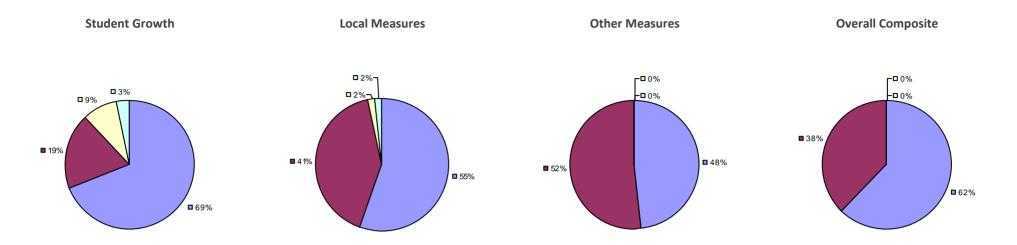


Other Measures

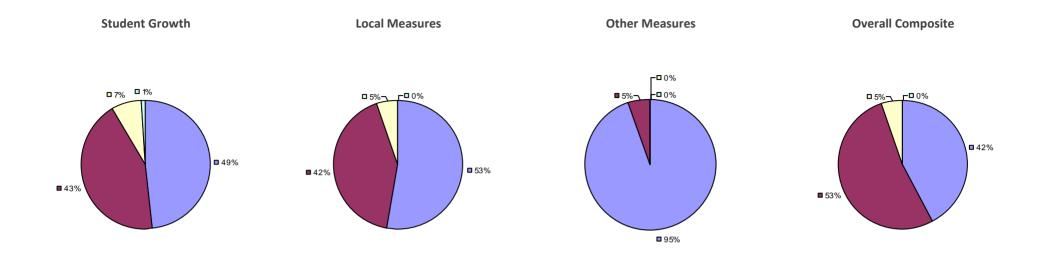


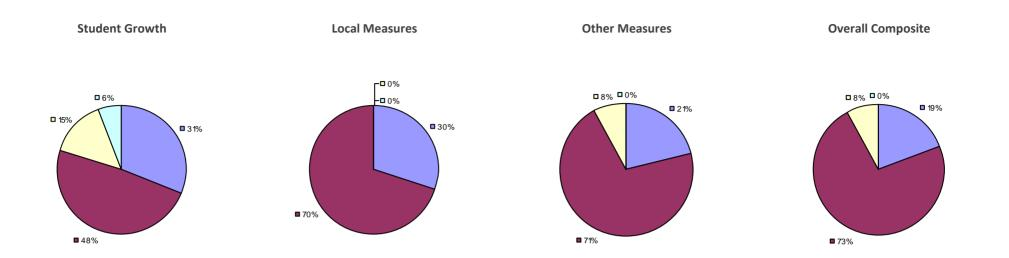
Overall Composite



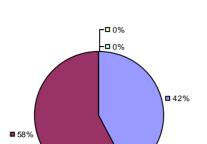


ALLEGANY-LIMESTONE CSD Education Law 3012-c



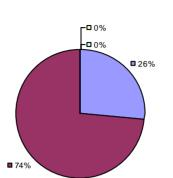


Student growth results not shown due to suppression*

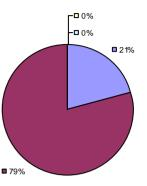


Local Measures

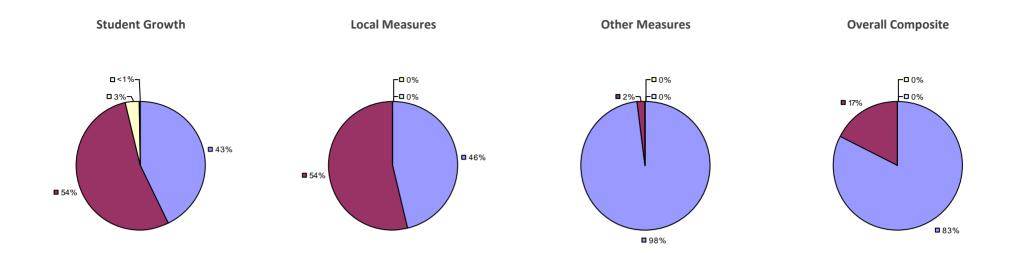


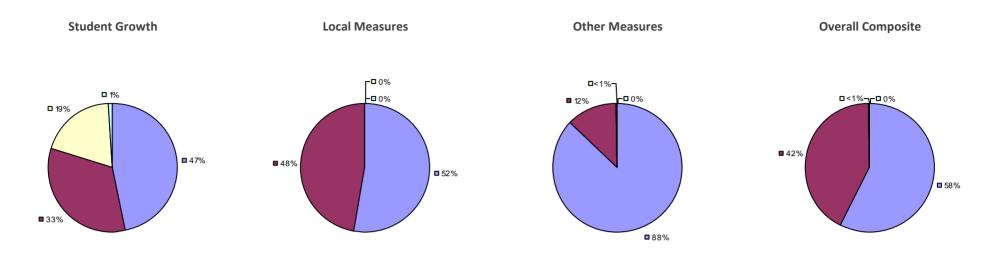


Overall Composite

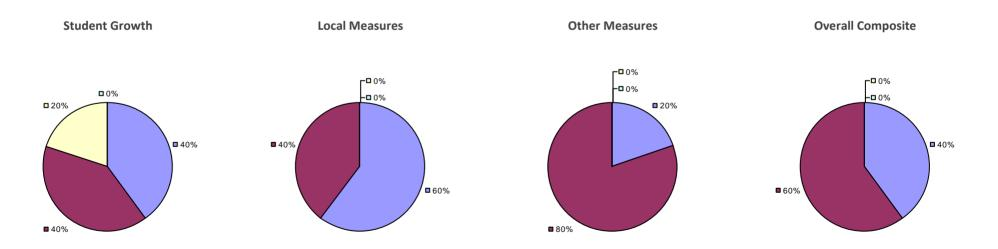


AMHERST CSD Education Law 3012-c





2014-15 PRINCIPAL EVALUATION RESULTS

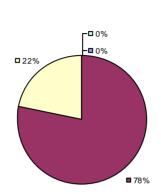


^{*} Data is suppressed if 100% of teachers/principals received the same rating or if the total teachers/principals in an LEA is less than five.

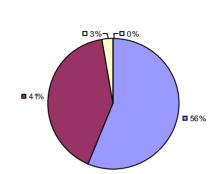
Student Growth

20%

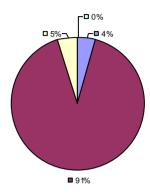
■ 67%



Local Measures



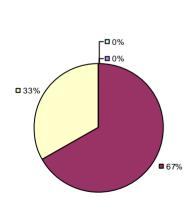
Other Measures

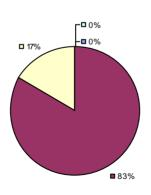


Overall Composite

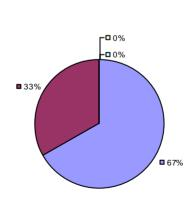
2014-15 PRINCIPAL EVALUATION RESULTS

Student Growth

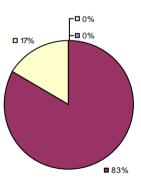




Local Measures



Other Measures



Overall Composite

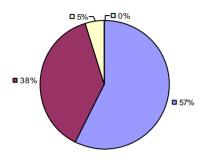
^{*} Data is suppressed if 100% of teachers/principals received the same rating or if the total teachers/principals in an LEA is less than five.

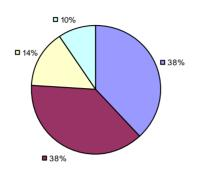
Student Growth

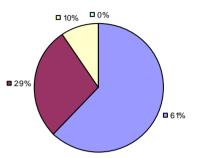
Local Measures

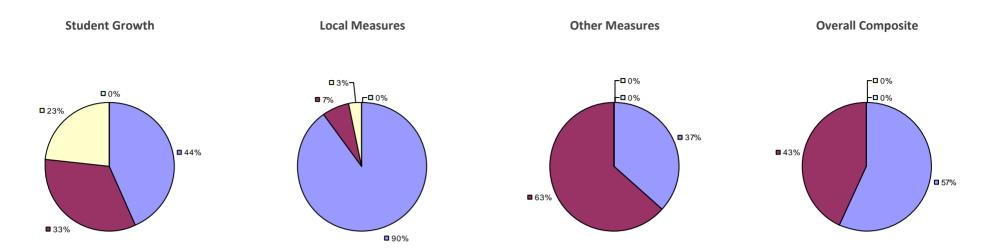
Other measures results not shown due to suppression*

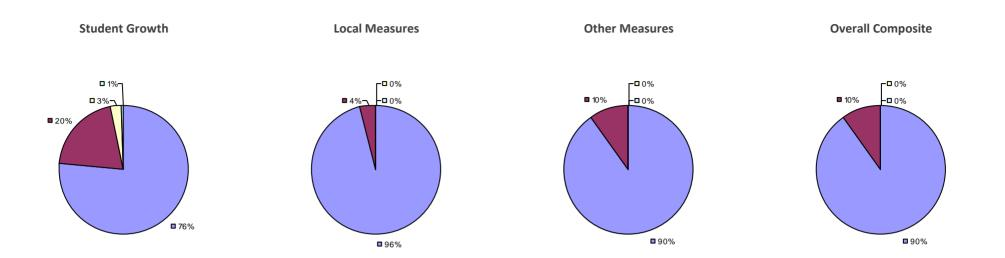
Overall Composite



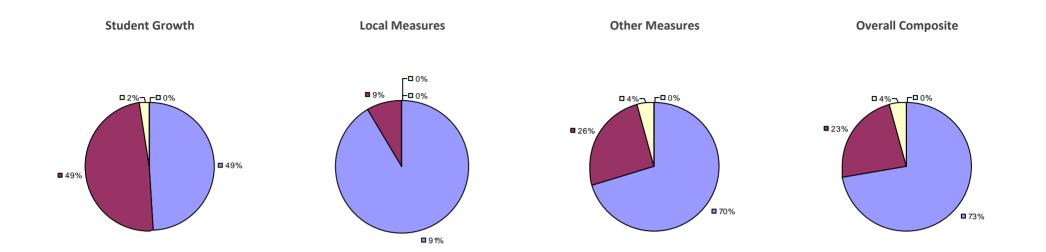


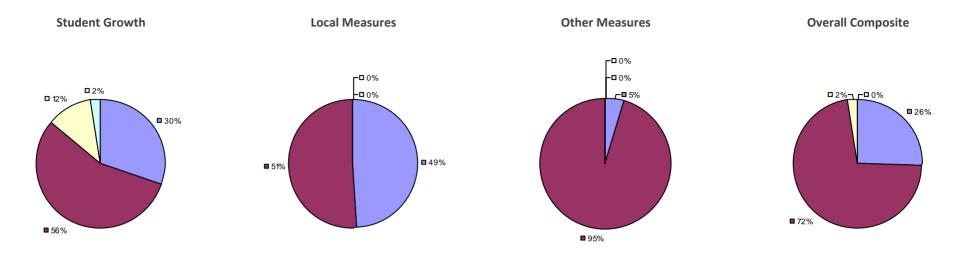






ARGYLE CSD Education Law 3012-c



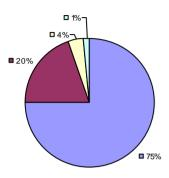


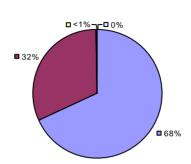
Student Growth

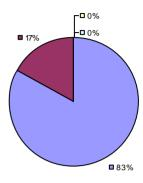
Local measures results not shown due to suppression*

Other Measures

Overall Composite







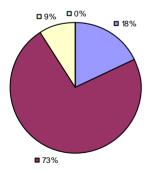
2014-15 PRINCIPAL EVALUATION RESULTS

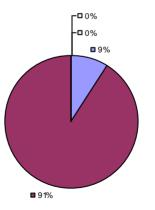
Student Growth

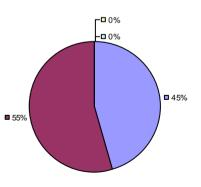
 ${\it Local measures results not shown due to suppression*}$



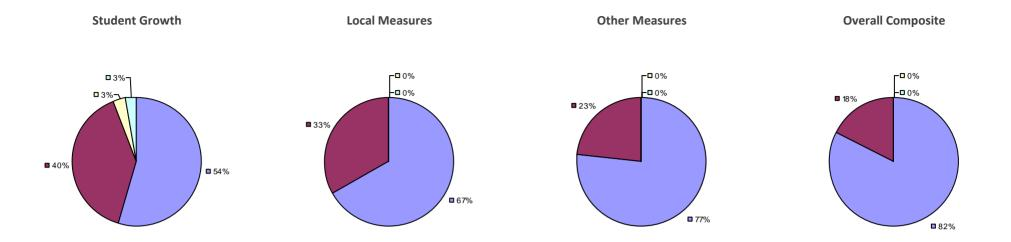
Overall Composite







^{*} Data is suppressed if 100% of teachers/principals received the same rating or if the total teachers/principals in an LEA is less than five.

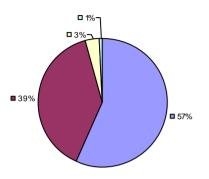


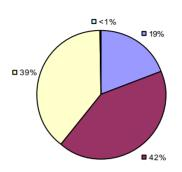
Student Growth

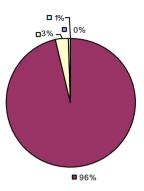
Local measures results not shown due to suppression*

Other Measures

Overall Composite







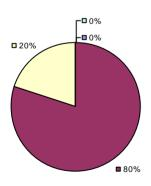
2014-15 PRINCIPAL EVALUATION RESULTS

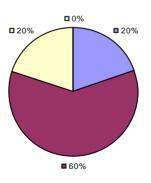
Student Growth

Local measures results not shown due to suppression*

Other Measures

Overall composite not shown due to suppression*





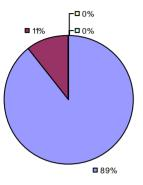
^{*} Data is suppressed if 100% of teachers/principals received the same rating or if the total teachers/principals in an LEA is less than five.

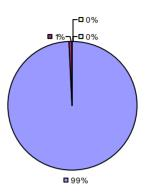
Student Growth

Local measures results not shown due to suppression*

Other Measures

Overall composite not shown due to suppression*



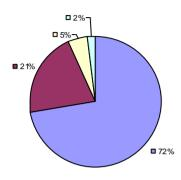


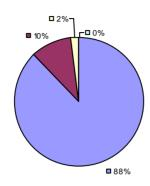
Student Growth

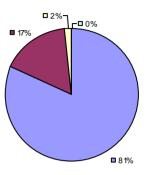
Local Measures

Other measures results not shown due to suppression*

Overall Composite



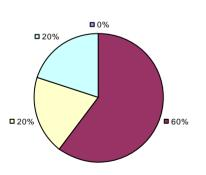


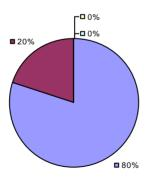


2014-15 PRINCIPAL EVALUATION RESULTS

Student Growth

Other measures results not shown due to suppression* Overall composite not shown due to suppression*

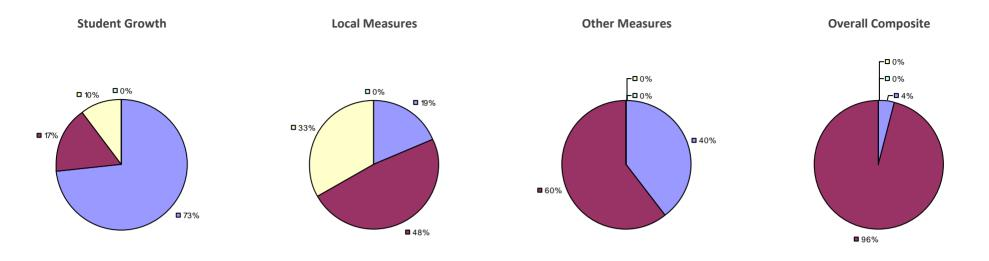




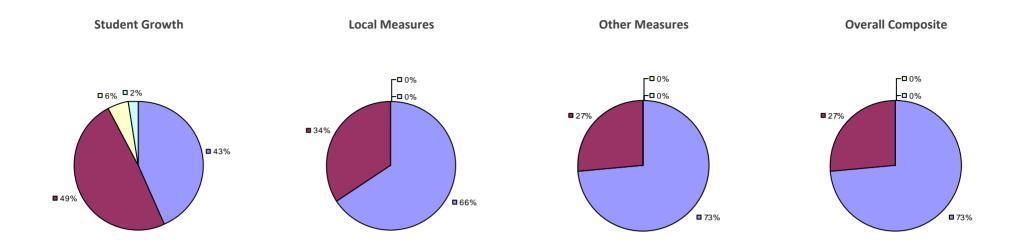
Local Measures

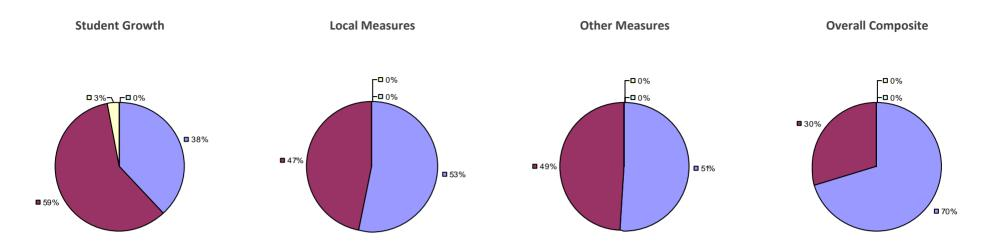
HIGHLY EFFECTIVE EFFECTIVE DEVELOPING INEFFECTIVE

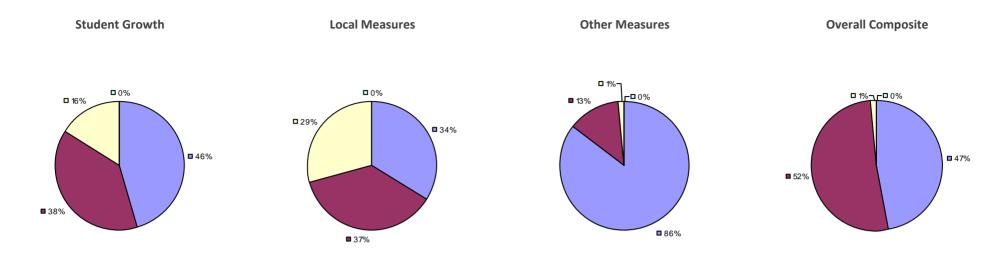
^{*} Data is suppressed if 100% of teachers/principals received the same rating or if the total teachers/principals in an LEA is less than five.

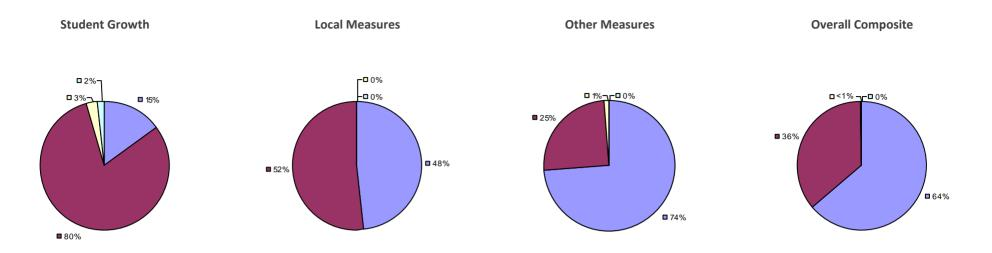


AVON CSD Education Law 3012-c

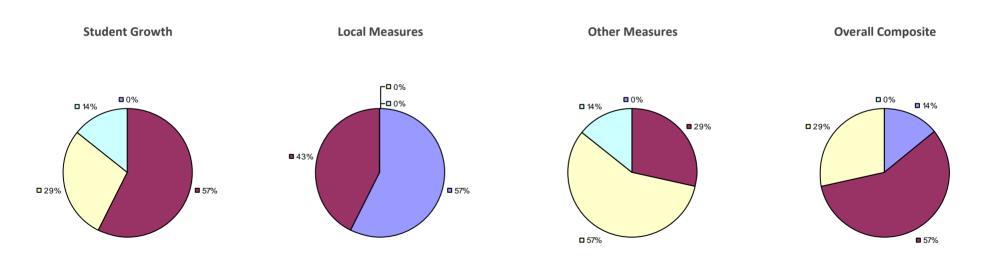








2014-15 PRINCIPAL EVALUATION RESULTS



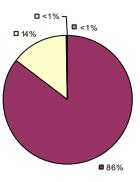
^{*} Data is suppressed if 100% of teachers/principals received the same rating or if the total teachers/principals in an LEA is less than five.

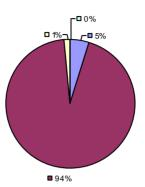
Student Growth

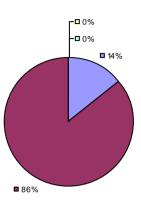
Local measures results not shown due to suppression*

Other Measures

Overall Composite







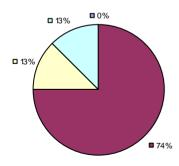
2014-15 PRINCIPAL EVALUATION RESULTS

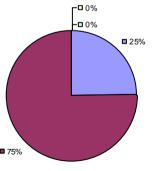
Student Growth

Local measures results not shown due to suppression*

Other measures results not shown due to suppression*

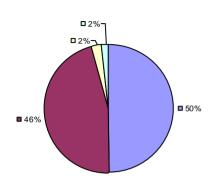
Overall Composite



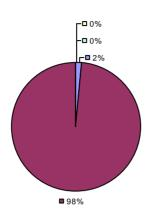


^{*} Data is suppressed if 100% of teachers/principals received the same rating or if the total teachers/principals in an LEA is less than five.

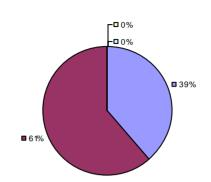
Student Growth



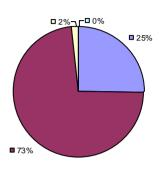
Local Measures



Other Measures



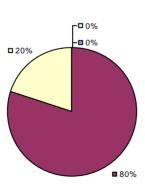
Overall Composite



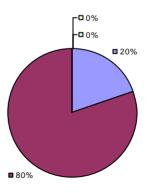
2014-15 PRINCIPAL EVALUATION RESULTS

Student growth results not shown due to suppression*





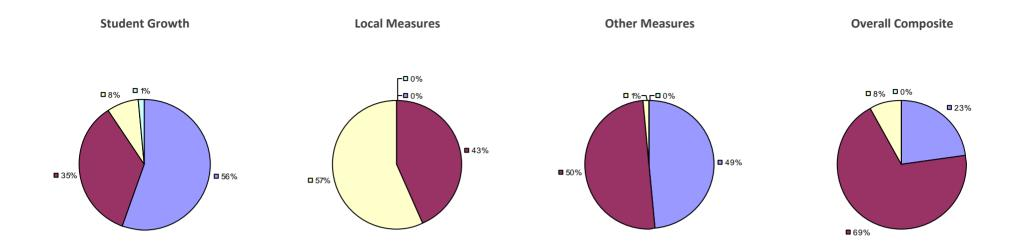
Other Measures

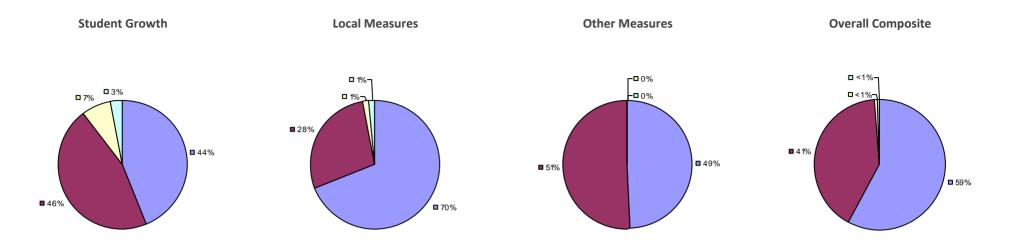


Overall composite not shown due to suppression*

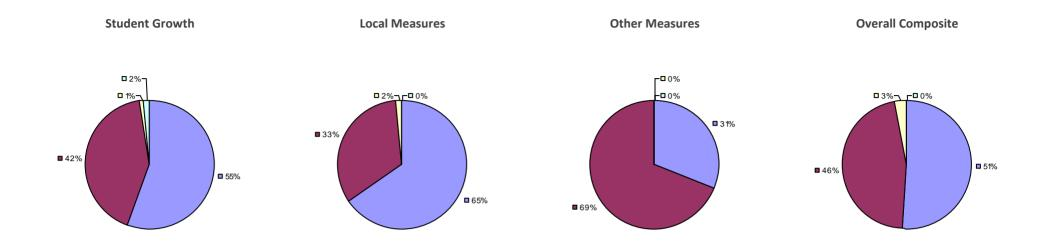
^{*} Data is suppressed if 100% of teachers/principals received the same rating or if the total teachers/principals in an LEA is less than five.

BARKER CSD Education Law 3012-c





BATH CSD Education Law 3012-c

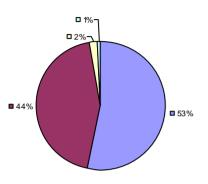


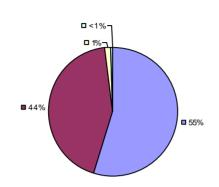
Student Growth

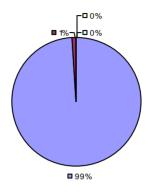
Local Measures

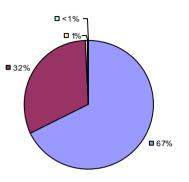
Other Measures

Overall Composite









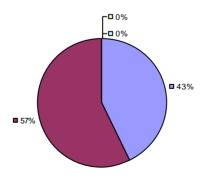
2014-15 PRINCIPAL EVALUATION RESULTS

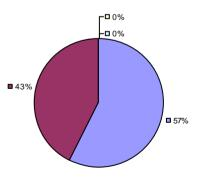
Student growth results not shown due to suppression*

Local Measures

Other measures results not shown due to suppression*

Overall Composite



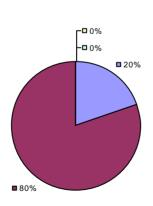


^{*} Data is suppressed if 100% of teachers/principals received the same rating or if the total teachers/principals in an LEA is less than five.

Student Growth Local Measures Other Measures Overall Composite

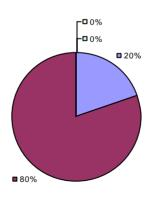
2014-15 PRINCIPAL EVALUATION RESULTS

Student growth results not shown due to suppression*

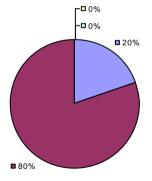


Local Measures





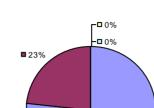
Overall Composite



^{*} Data is suppressed if 100% of teachers/principals received the same rating or if the total teachers/principals in an LEA is less than five.

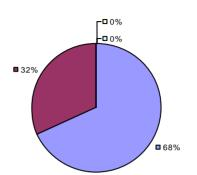
Student Growth

3%-

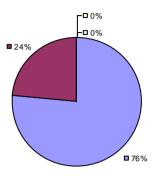


Local Measures

Other Measures



Overall Composite



2014-15 PRINCIPAL EVALUATION RESULTS

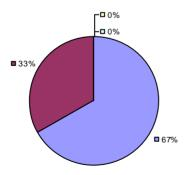
59%

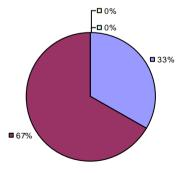
Student growth results not shown due to suppression*



Other measures results not shown due to suppression*

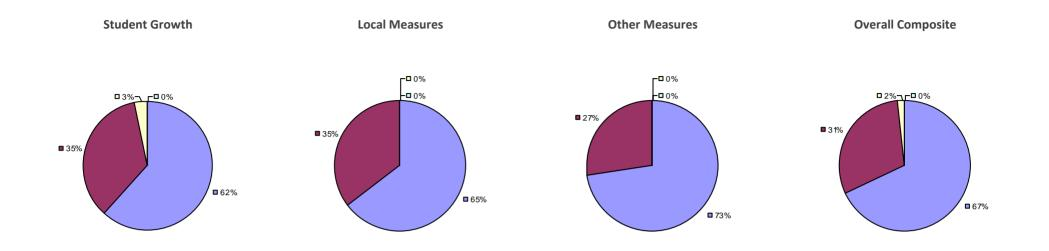
Overall Composite



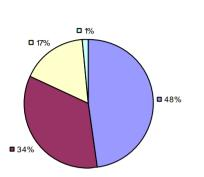


^{*} Data is suppressed if 100% of teachers/principals received the same rating or if the total teachers/principals in an LEA is less than five.

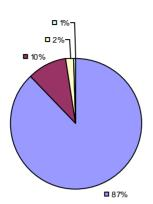
BEAVER RIVER CSD Education Law 3012-c



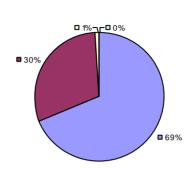
Student Growth



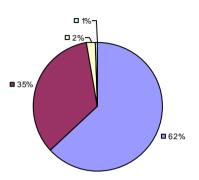
Local Measures



Other Measures



Overall Composite



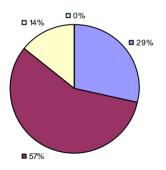
2014-15 PRINCIPAL EVALUATION RESULTS

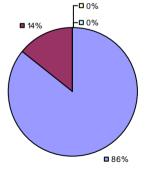
Student Growth

Local measures results not shown due to suppression*

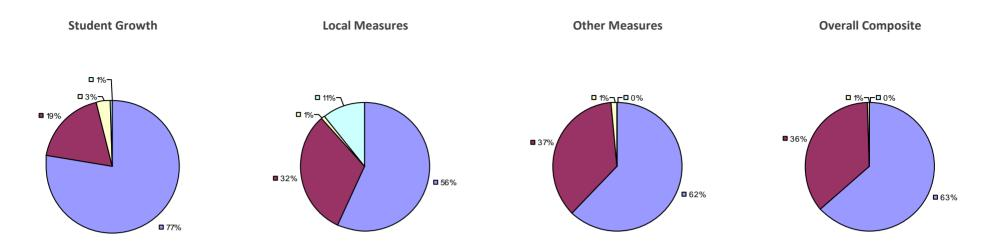
Other measures results not shown due to suppression*

Overall Composite





^{*} Data is suppressed if 100% of teachers/principals received the same rating or if the total teachers/principals in an LEA is less than five.

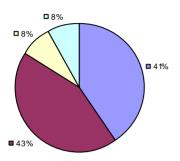


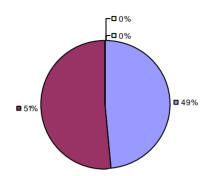


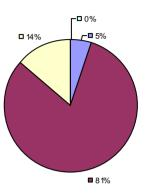
Local measures results not shown due to suppression*

Other Measures

Overall Composite





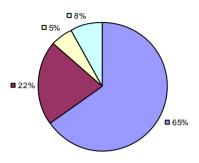


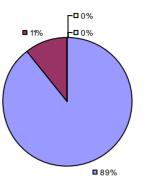
Student Growth

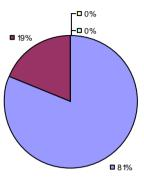
Local measures results not shown due to suppression*

Other Measures

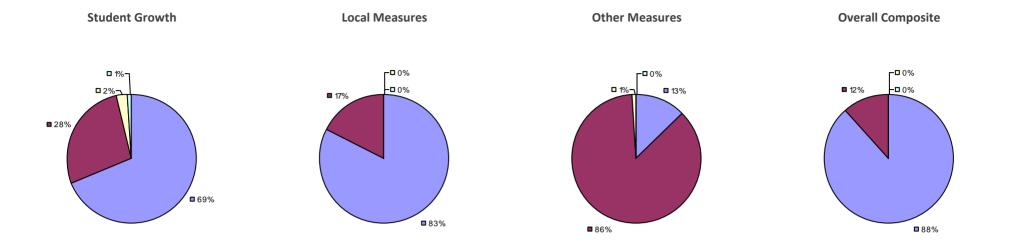
Overall Composite



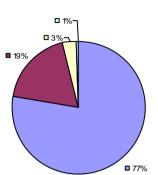




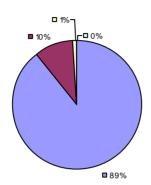
BELLMORE UFSD Education Law 3012-c



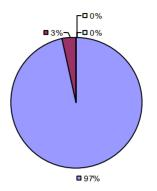
Student Growth



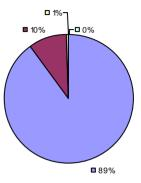
Local Measures



Other Measures



Overall Composite



2014-15 PRINCIPAL EVALUATION RESULTS

Student Growth

0%

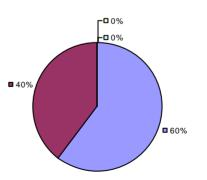
20%



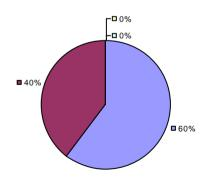
■ 80%

Local measures results not shown due to suppression*

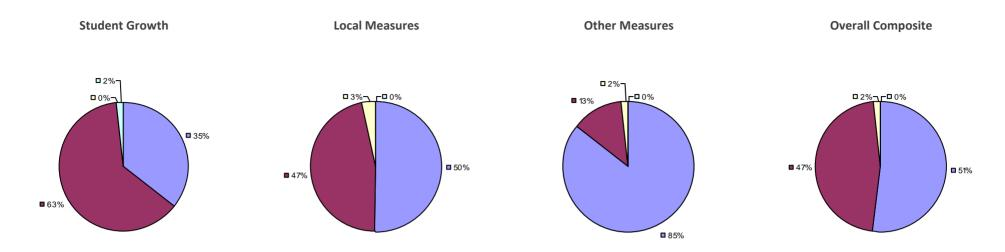
Other Measures

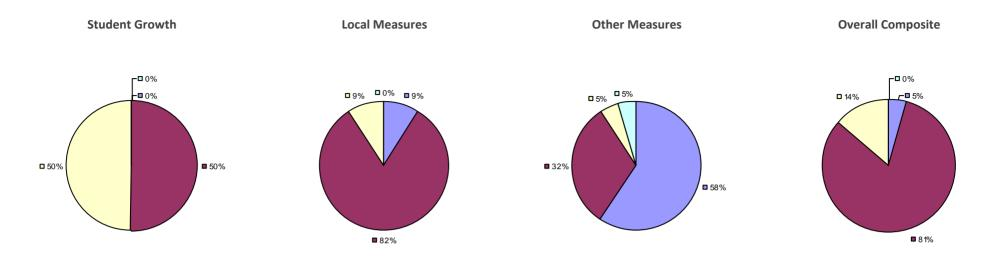


Overall Composite

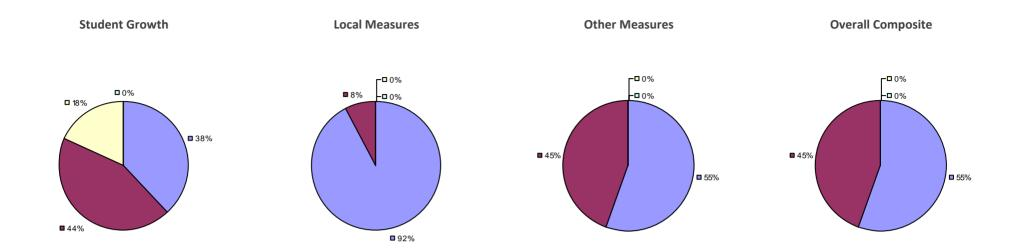


^{*} Data is suppressed if 100% of teachers/principals received the same rating or if the total teachers/principals in an LEA is less than five.

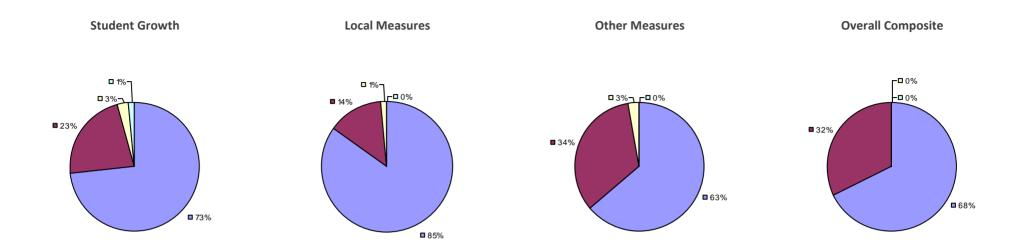


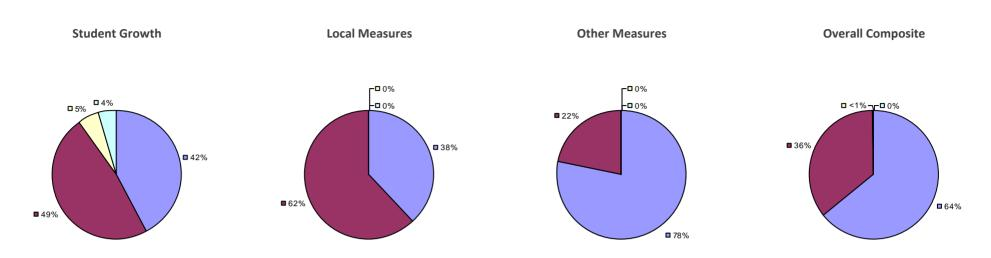


BERLIN CSD Education Law 3012-c

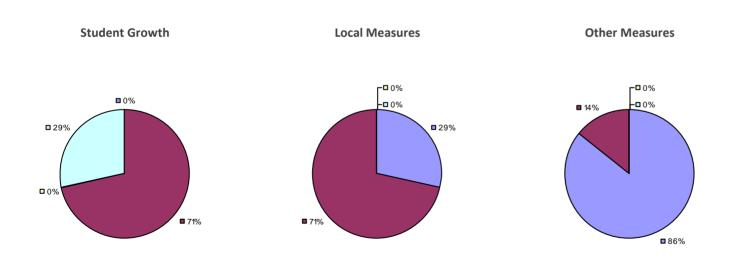


BERNE-KNOX-WESTERLO CSD Education Law 3012-c





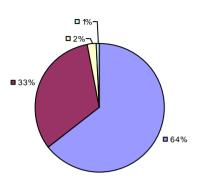
2014-15 PRINCIPAL EVALUATION RESULTS



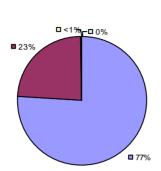
Overall composite not shown due to suppression*

^{*} Data is suppressed if 100% of teachers/principals received the same rating or if the total teachers/principals in an LEA is less than five.

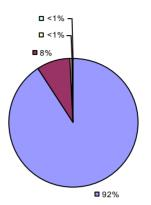
Student Growth



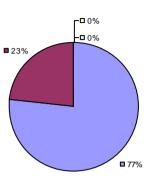
Local Measures



Other Measures



Overall Composite



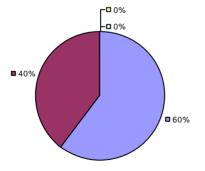
2014-15 PRINCIPAL EVALUATION RESULTS

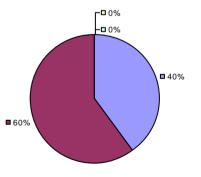
Student growth results not shown due to suppression*



Other measures results not shown due to suppression*

Overall Composite



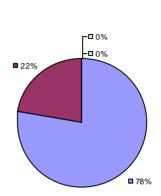


^{*} Data is suppressed if 100% of teachers/principals received the same rating or if the total teachers/principals in an LEA is less than five.

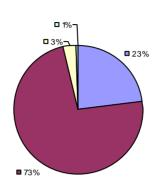
Student Growth

7% 2% 17%

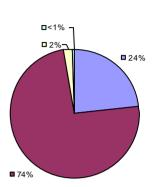
74%



Local Measures



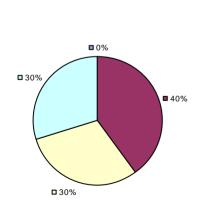
Other Measures

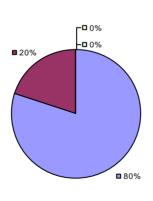


Overall Composite

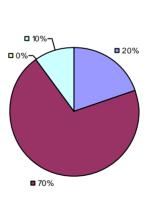
2014-15 PRINCIPAL EVALUATION RESULTS

Student Growth

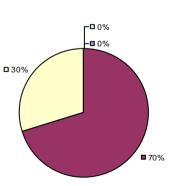




Local Measures

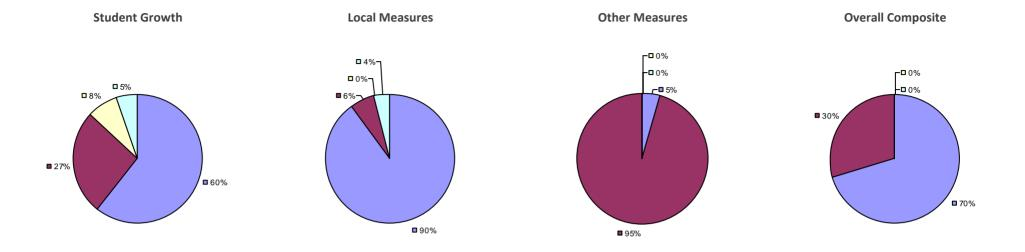


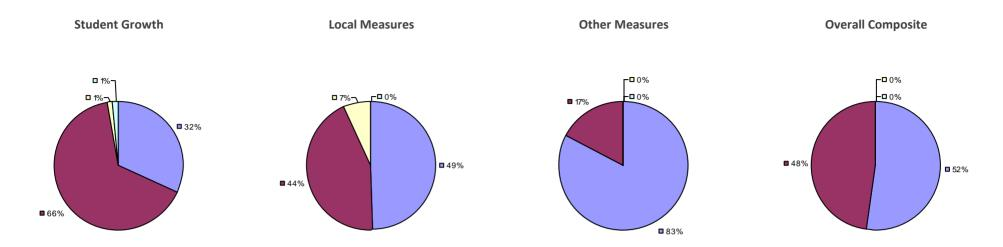
Other Measures

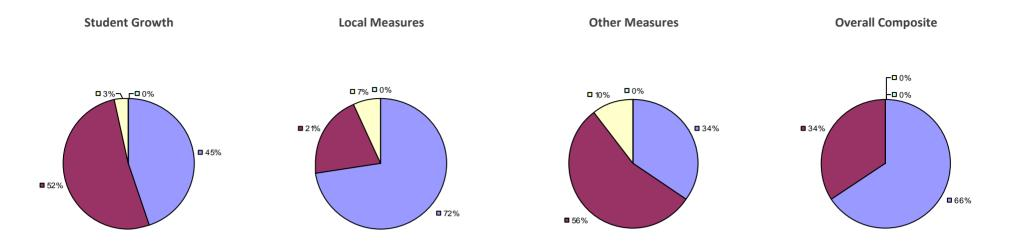


Overall Composite

^{*} Data is suppressed if 100% of teachers/principals received the same rating or if the total teachers/principals in an LEA is less than five.





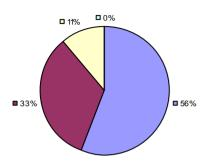


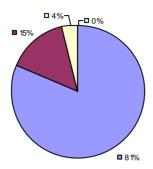


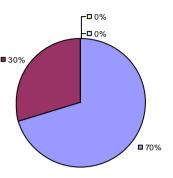
Local Measures

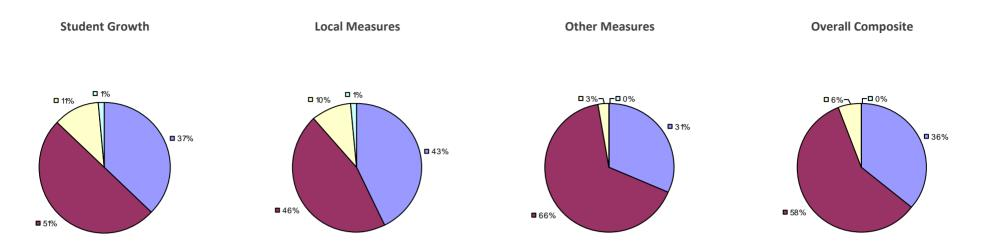
Other measures results not shown due to suppression*

Overall Composite









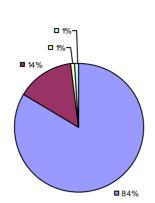
2014-15 PRINCIPAL EVALUATION RESULTS NOT SUBMITTED

Student Growth

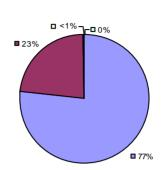
37%

0 2% 0 4%

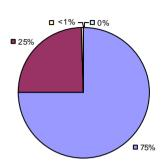
57%



Local Measures



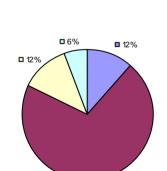
Other Measures



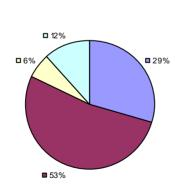
Overall Composite

2014-15 PRINCIPAL EVALUATION RESULTS

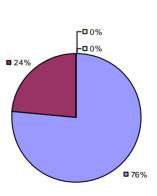
Student Growth



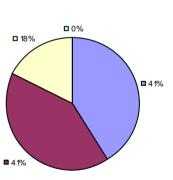
70%



Local Measures



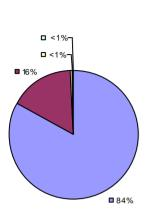
Other Measures

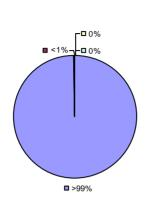


Overall Composite

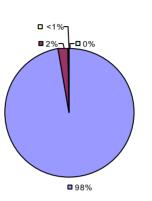
^{*} Data is suppressed if 100% of teachers/principals received the same rating or if the total teachers/principals in an LEA is less than five.

Student Growth

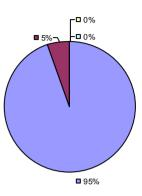




Local Measures

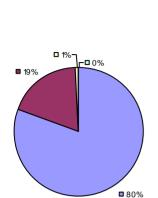


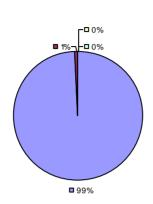
Other Measures



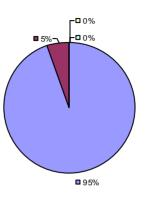
Overall Composite

Student Growth

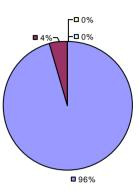




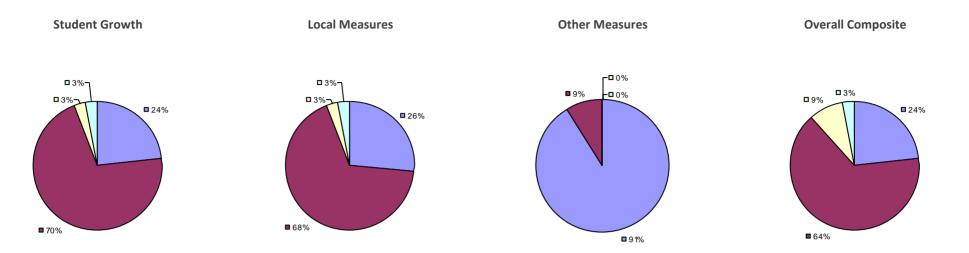
Local Measures



Other Measures



Overall Composite



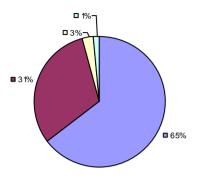
BRIGHTON CSD Education Law 3012-c

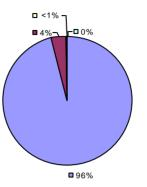


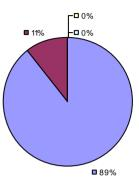
Local measures results not shown due to suppression*

Other Measures

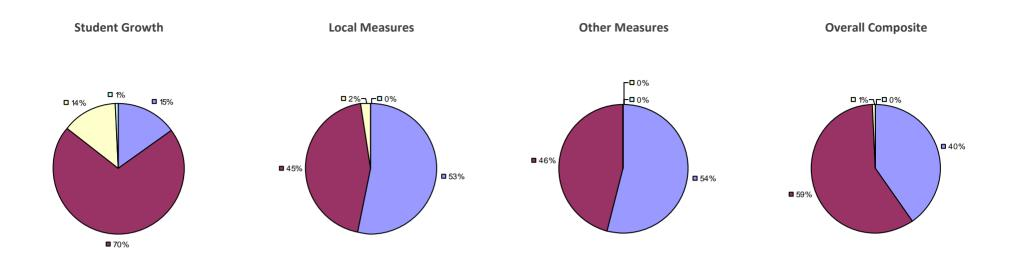
Overall Composite







BROADALBIN-PERTH CSD Education Law 3012-c



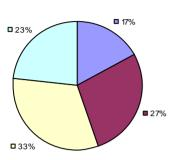
BROCKPORT CSD Education Law 3012-c

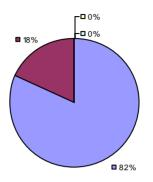


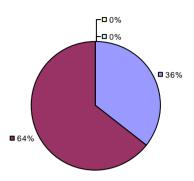
Local measures results not shown due to suppression*

Other Measures

Overall Composite

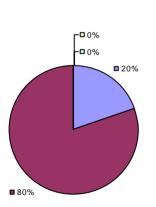


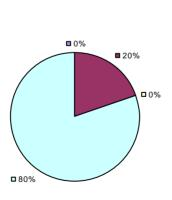




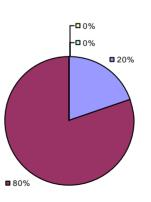
2014-15 PRINCIPAL EVALUATION RESULTS

Student Growth

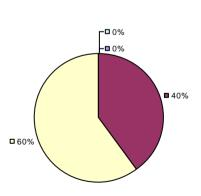




Local Measures



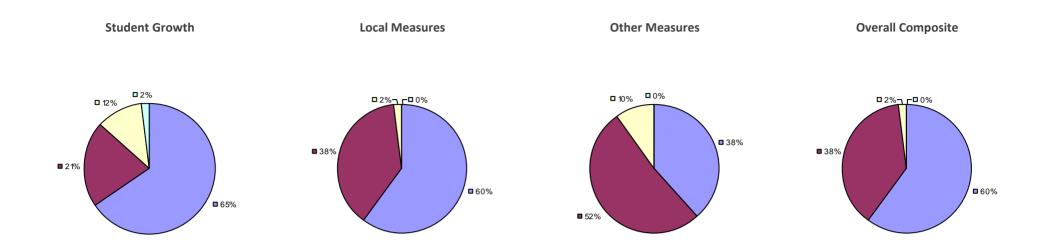
Other Measures



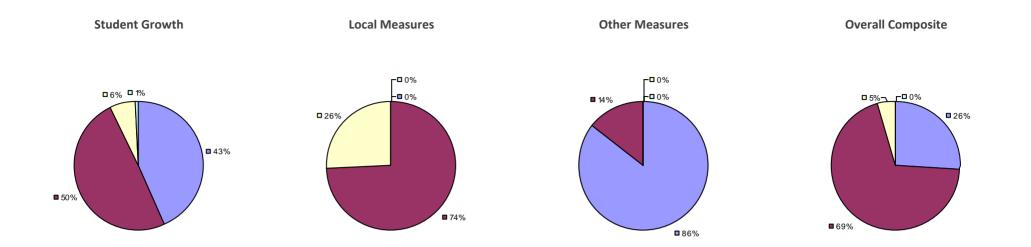
Overall Composite

^{*} Data is suppressed if 100% of teachers/principals received the same rating or if the total teachers/principals in an LEA is less than five.

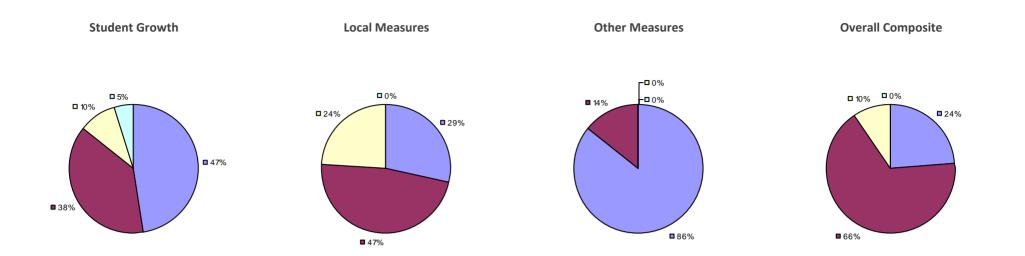
BROCTON CSD Education Law 3012-c



BRONXVILLE UFSD Education Law 3012-c



BROOKFIELD CSD Education Law 3012-c

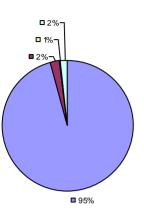


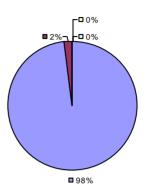
Student Growth

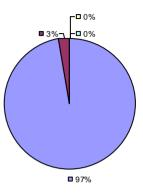
Local measures results not shown due to suppression*

Other Measures

Overall Composite







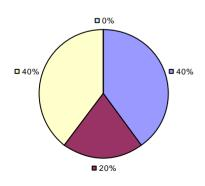
2014-15 PRINCIPAL EVALUATION RESULTS

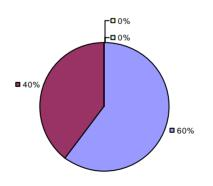
Student Growth

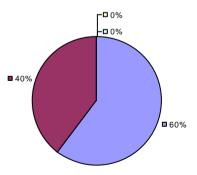
Local measures results not shown due to suppression*

Other Measures

Overall Composite



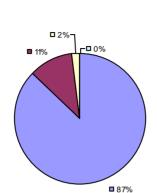




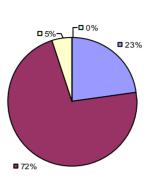
^{*} Data is suppressed if 100% of teachers/principals received the same rating or if the total teachers/principals in an LEA is less than five.

Student Growth

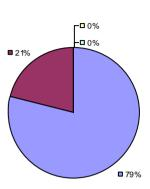
■ 17% ■ 17%



Local Measures

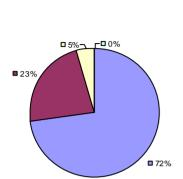


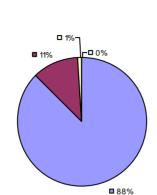
Other Measures



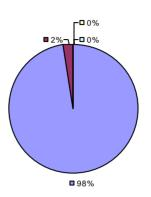
Overall Composite

Student Growth

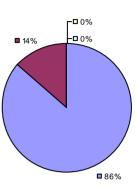




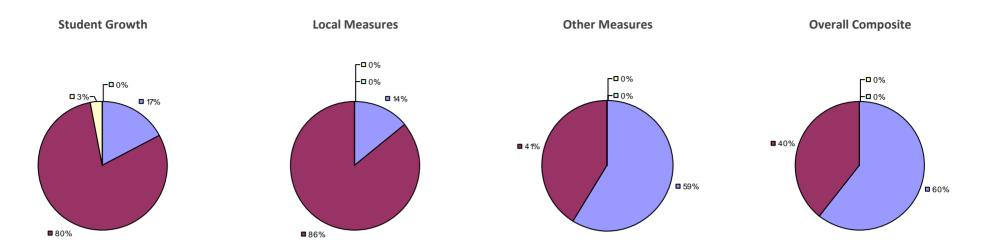
Local Measures

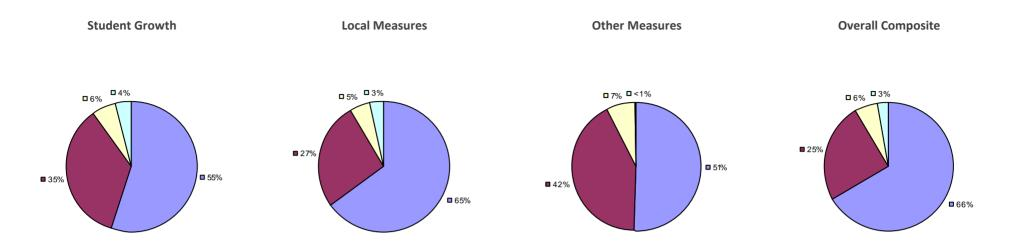


Other Measures

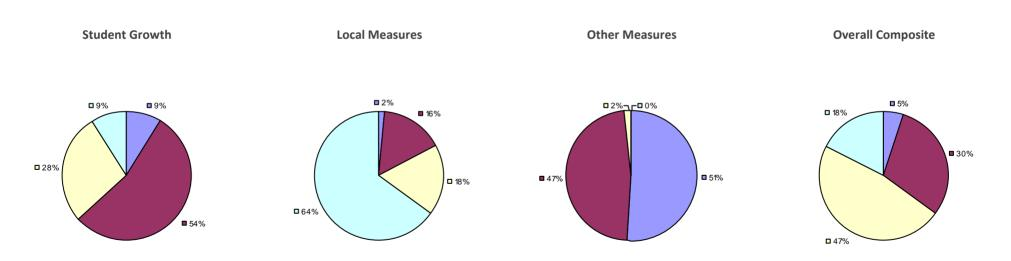


Overall Composite





2014-15 PRINCIPAL EVALUATION RESULTS



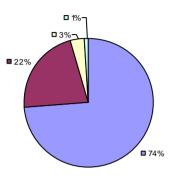
^{*} Data is suppressed if 100% of teachers/principals received the same rating or if the total teachers/principals in an LEA is less than five.

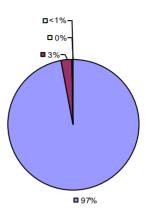
Student Growth

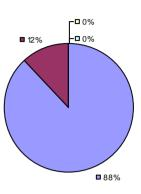
Local measures results not shown due to suppression*

Other Measures

Overall Composite







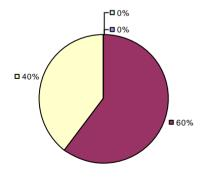
2014-15 PRINCIPAL EVALUATION RESULTS

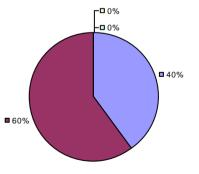
Student Growth

 ${\it Local measures results not shown due to suppression*}$

Other measures results not shown due to suppression*

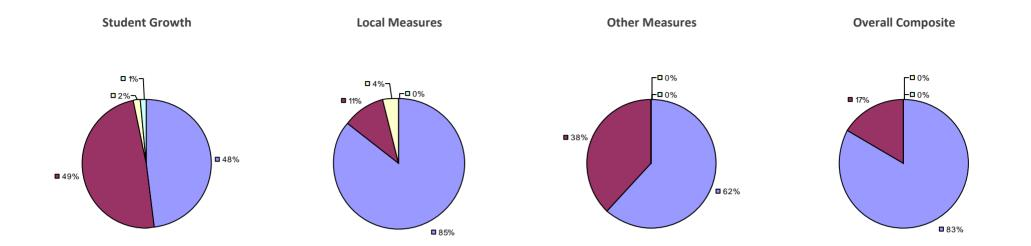
Overall Composite





^{*} Data is suppressed if 100% of teachers/principals received the same rating or if the total teachers/principals in an LEA is less than five.

BYRAM HILLS CSD Education Law 3012-c



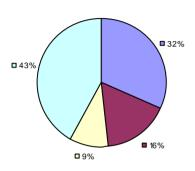
BYRON-BERGEN CSD Education Law 3012-c

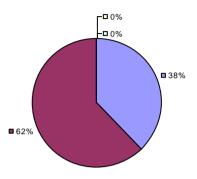
Student Growth

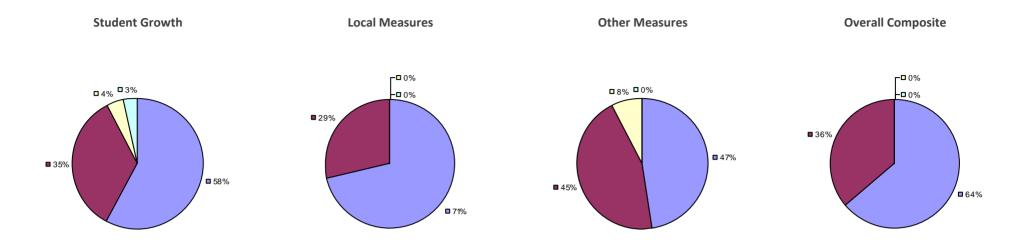
Local measures results not shown due to suppression*

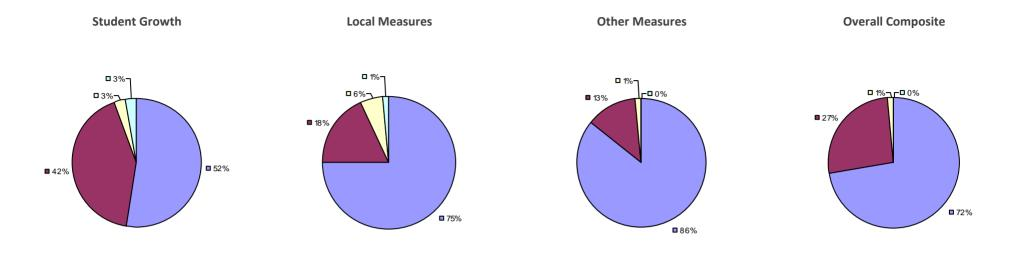
Other measures results not shown due to suppression*

Overall Composite







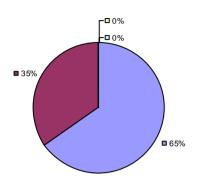


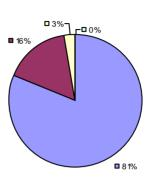


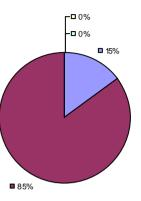
Local measures results not shown due to suppression*

Other Measures

Overall Composite





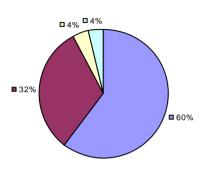


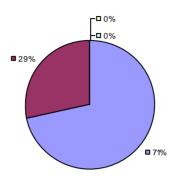
Student Growth

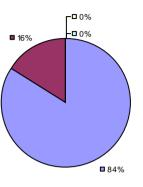


Other measures results not shown due to suppression*

Overall Composite

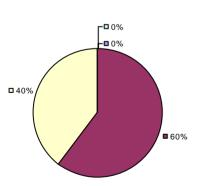




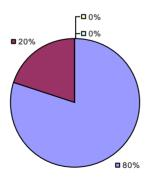


2014-15 PRINCIPAL EVALUATION RESULTS

Student Growth

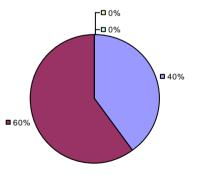


Local Measures



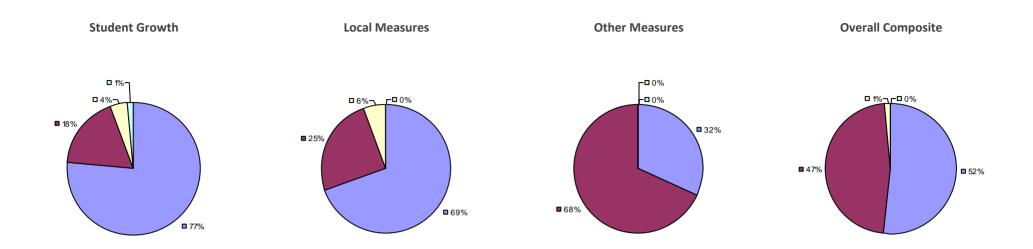
Other measures results not shown due to suppression*

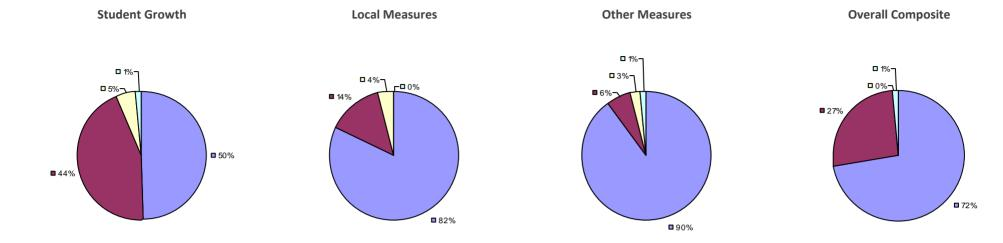
Overall Composite

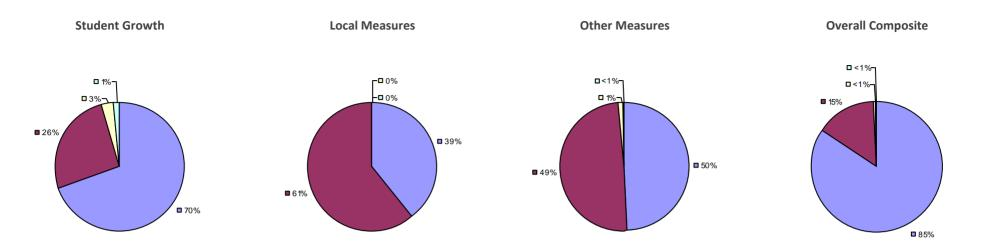


^{*} Data is suppressed if 100% of teachers/principals received the same rating or if the total teachers/principals in an LEA is less than five.

CAMPBELL-SAVONA CSD Education Law 3012-c





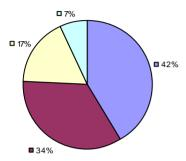


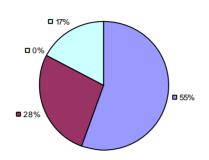
Student Growth

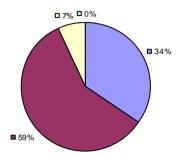
Local Measures

Other measures results not shown due to suppression*

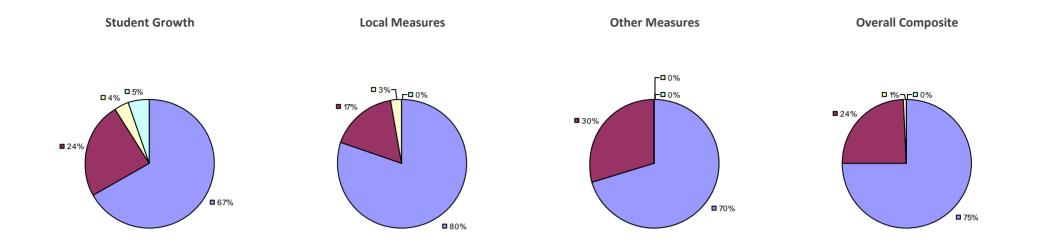
Overall Composite

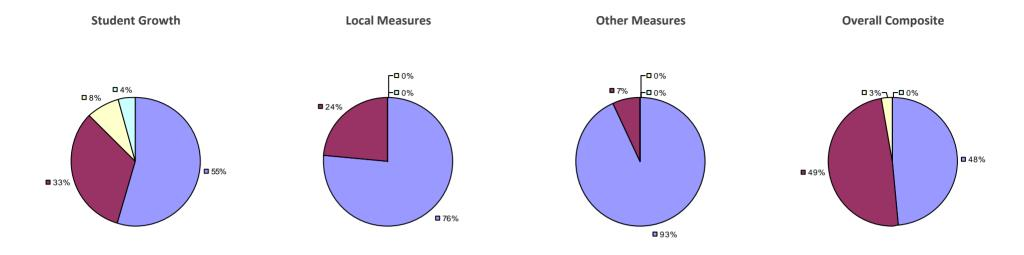




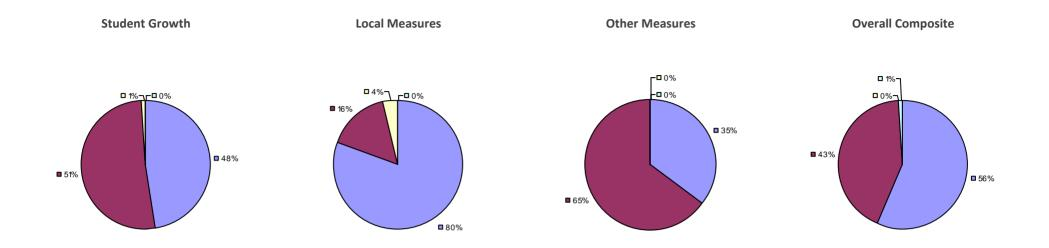


CANASTOTA CSD Education Law 3012-c

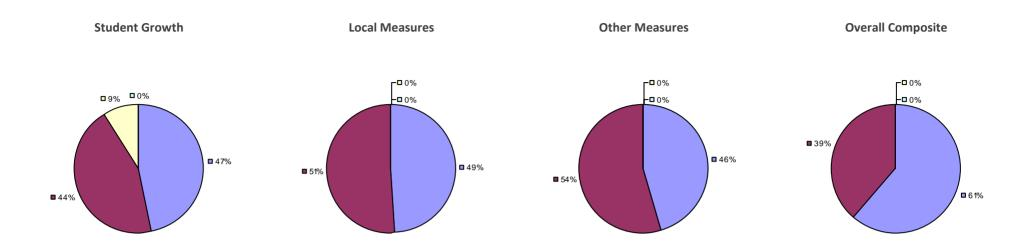




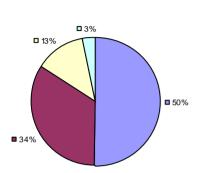
CANISTEO-GREENWOOD CSD Education Law 3012-c



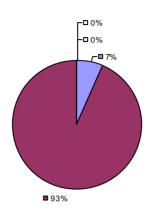
CANTON CSD Education Law 3012-c



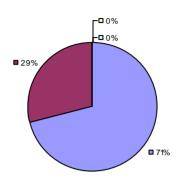
Student Growth



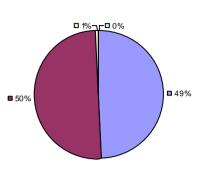
Local Measures



Other Measures



Overall Composite



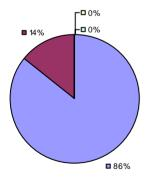
2014-15 PRINCIPAL EVALUATION RESULTS

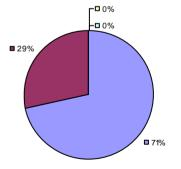
Student Growth

Local measures results not shown due to suppression*

Other measures results not shown due to suppression*

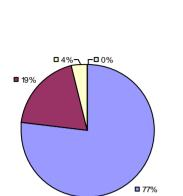
Overall Composite

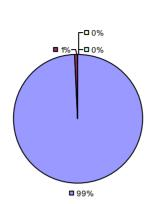




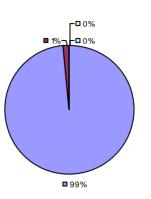
^{*} Data is suppressed if 100% of teachers/principals received the same rating or if the total teachers/principals in an LEA is less than five.

Student Growth

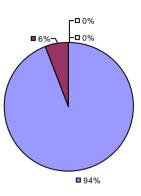




Local Measures

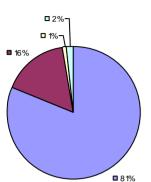


Other Measures

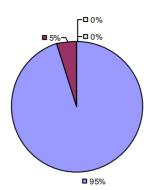


Overall Composite

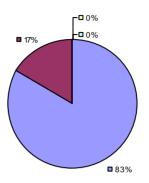
Student Growth



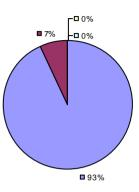
Local Measures



Other Measures



Overall Composite



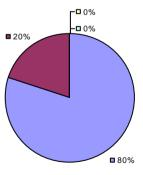
2014-15 PRINCIPAL EVALUATION RESULTS

Student growth results not shown due to suppression*

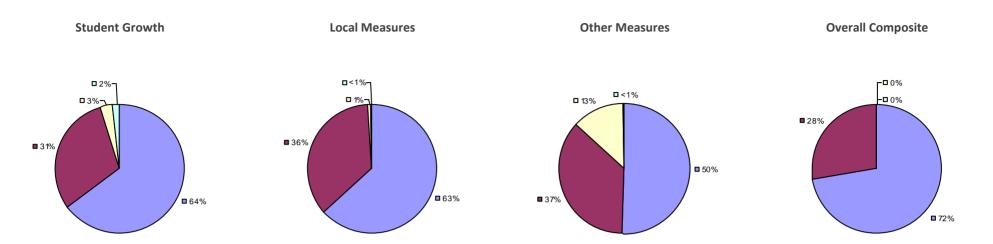
Local measures results not shown due to suppression*

Other measures results not shown due to suppression*

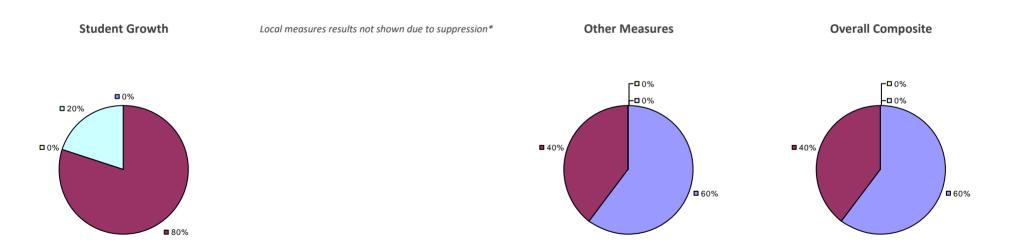
Overall Composite



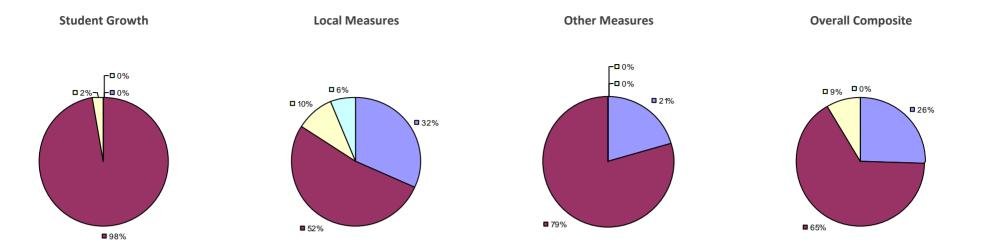
^{*} Data is suppressed if 100% of teachers/principals received the same rating or if the total teachers/principals in an LEA is less than five.

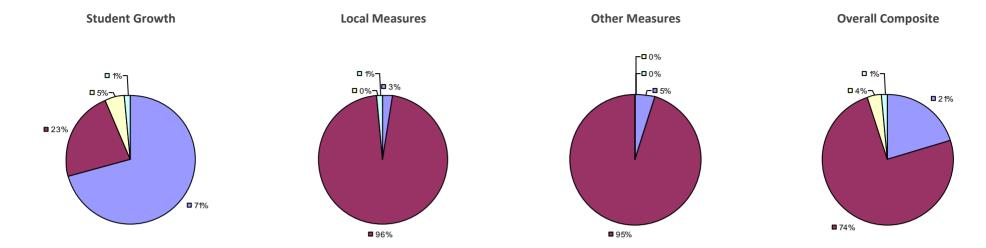


2014-15 PRINCIPAL EVALUATION RESULTS

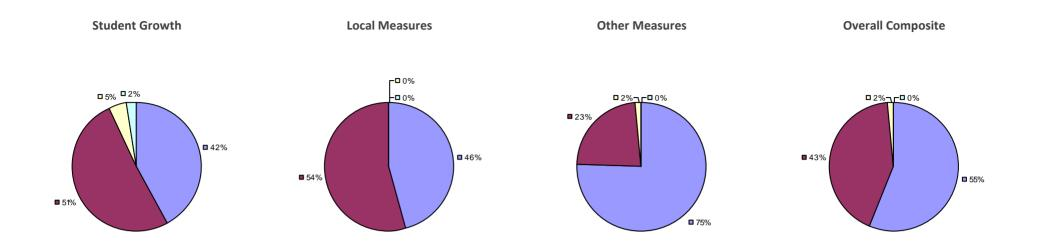


^{*} Data is suppressed if 100% of teachers/principals received the same rating or if the total teachers/principals in an LEA is less than five.

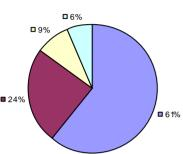




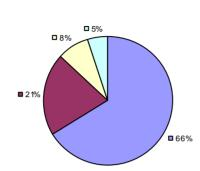
CATSKILL CSD Education Law 3012-c



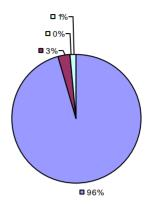
Student Growth



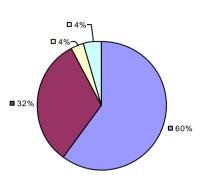
Local Measures



Other Measures

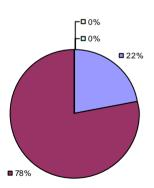


Overall Composite

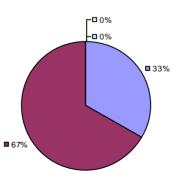


2014-15 PRINCIPAL EVALUATION RESULTS

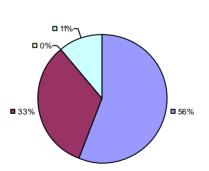
Student Growth



Local Measures

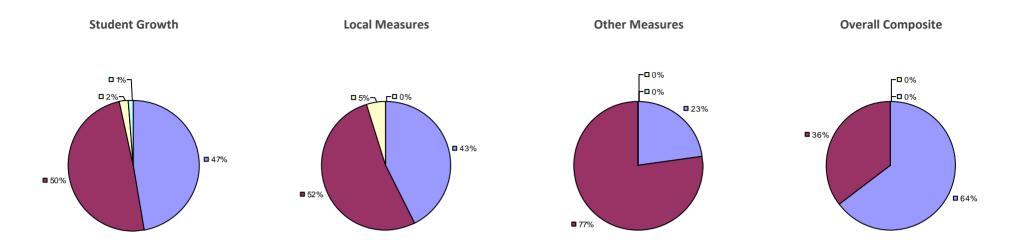


Other Measures

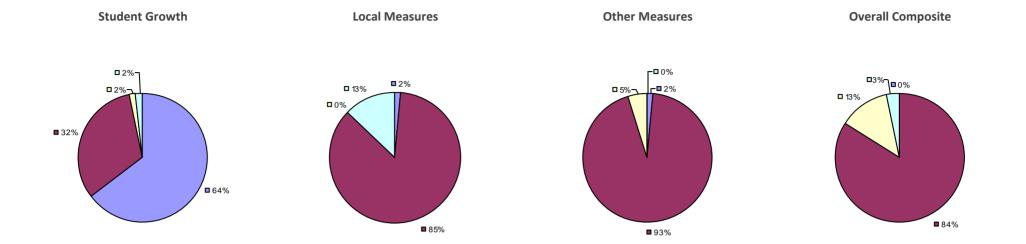


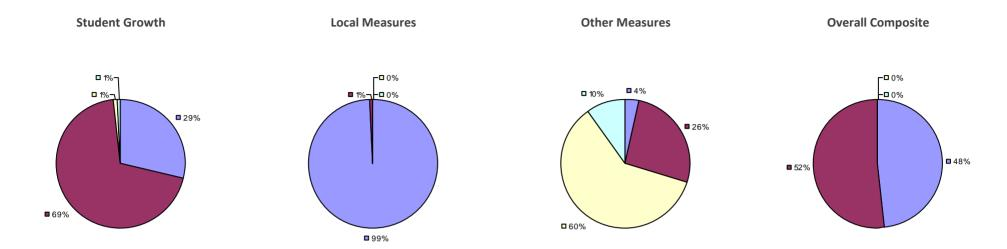
Overall composite not shown due to suppression*

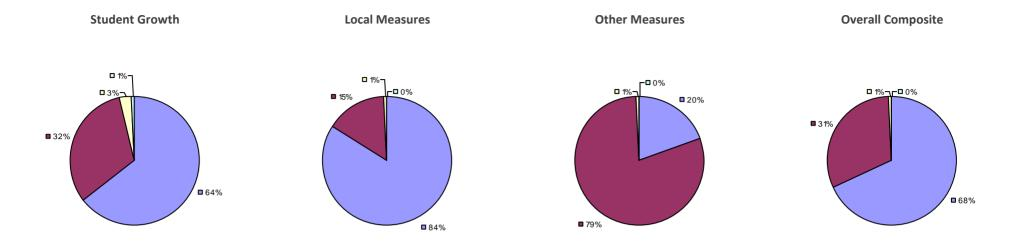
^{*} Data is suppressed if 100% of teachers/principals received the same rating or if the total teachers/principals in an LEA is less than five.



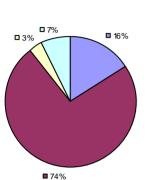
CAYUGA-ONONDAGA BOCES Education Law 3012-c



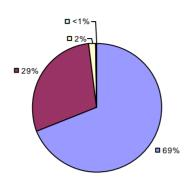




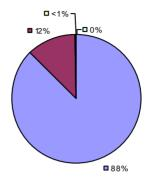
Student Growth



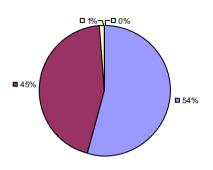
Local Measures



Other Measures



Overall Composite



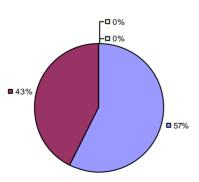
2014-15 PRINCIPAL EVALUATION RESULTS

Student Growth

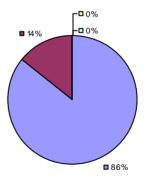
0%

172%

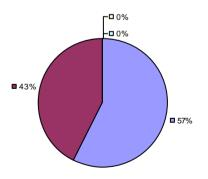
Local Measures



Other Measures



Overall Composite



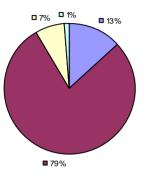
^{*} Data is suppressed if 100% of teachers/principals received the same rating or if the total teachers/principals in an LEA is less than five.

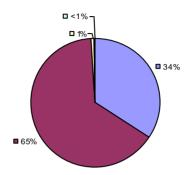
Student Growth

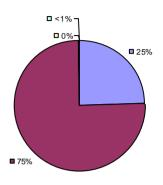
Local measures results not shown due to suppression*

Other Measures

Overall Composite







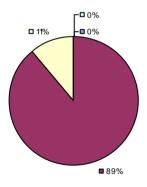
2014-15 PRINCIPAL EVALUATION RESULTS

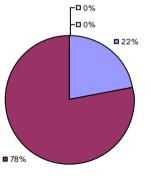
Student Growth

Local measures results not shown due to suppression*

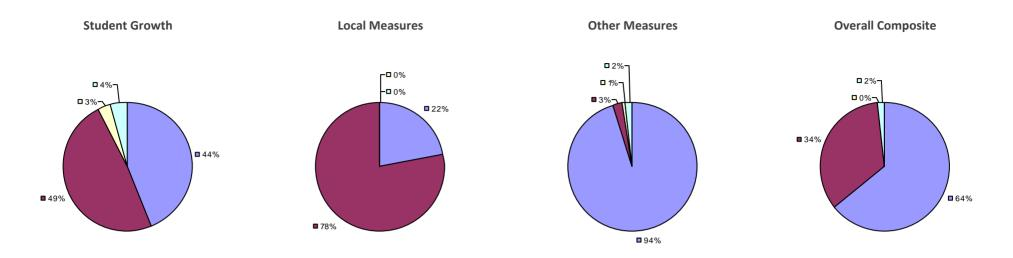
Other measures results not shown due to suppression*

Overall Composite

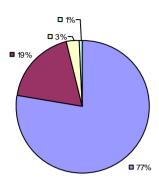




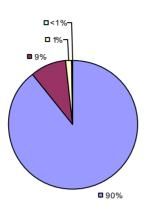
^{*} Data is suppressed if 100% of teachers/principals received the same rating or if the total teachers/principals in an LEA is less than five.



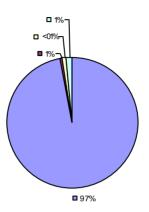
Student Growth



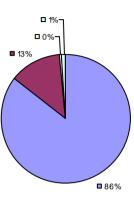
Local Measures



Other Measures



Overall Composite

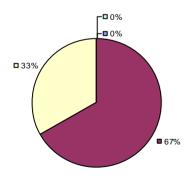


2014-15 PRINCIPAL EVALUATION RESULTS

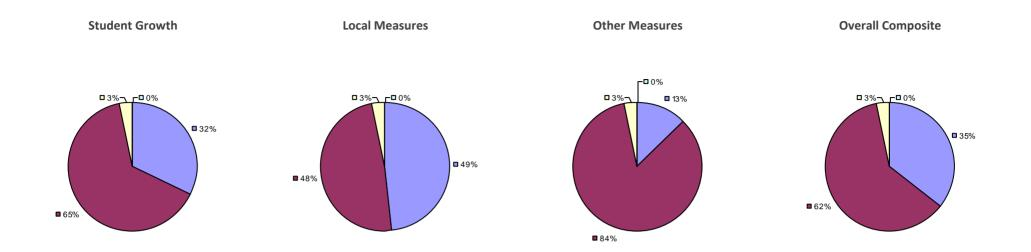
Student Growth

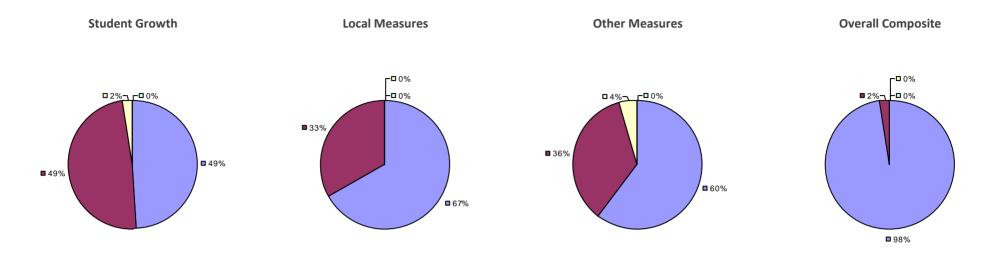
Local measures results not shown due to suppression*

Other measures results not shown due to suppression* Overall composite not shown due to suppression*

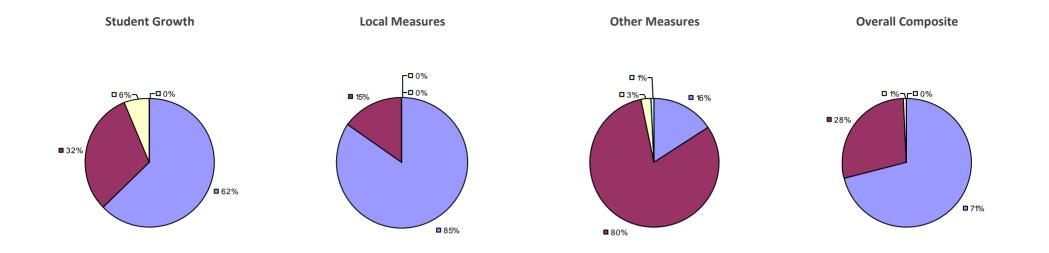


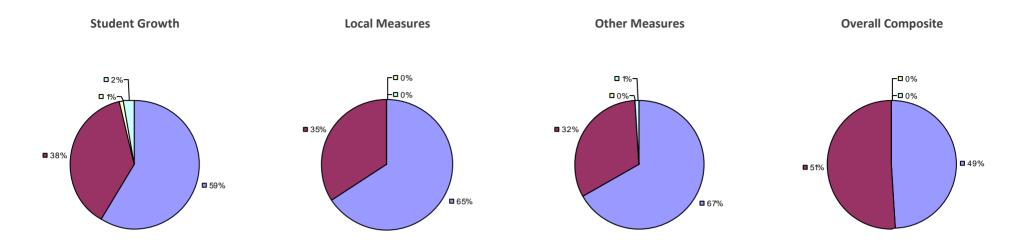
CHARLOTTE VALLEY CSD Education Law 3012-c

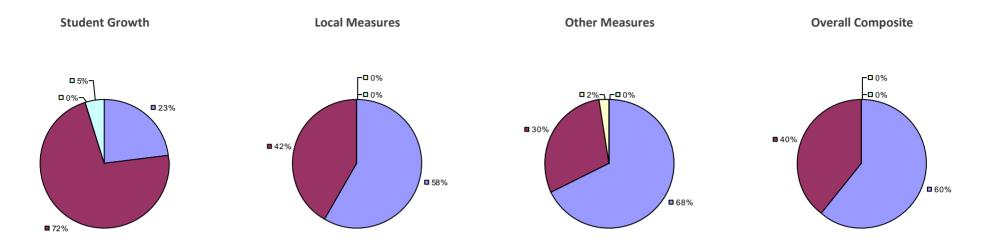


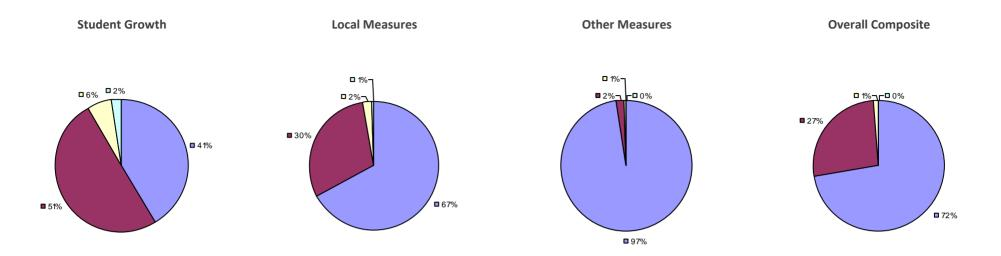


CHATHAM CSD Education Law 3012-c







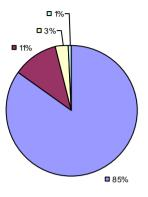


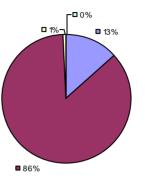
Student Growth

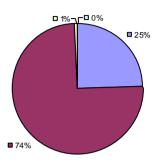
Local measures results not shown due to suppression*

Other Measures

Overall Composite





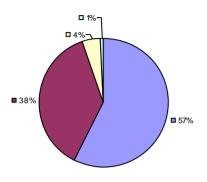


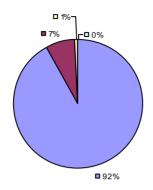
Student Growth

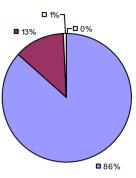
Local Measures

Other measures results not shown due to suppression*

Overall Composite





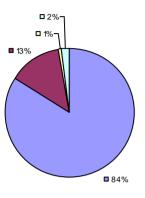


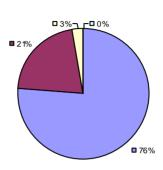


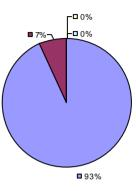
Local measures results not shown due to suppression*

Other Measures

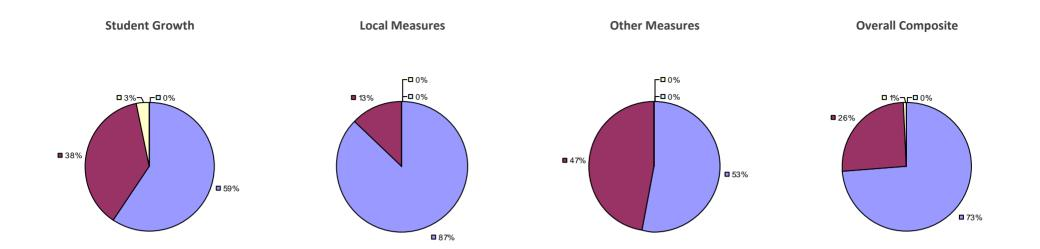
Overall Composite

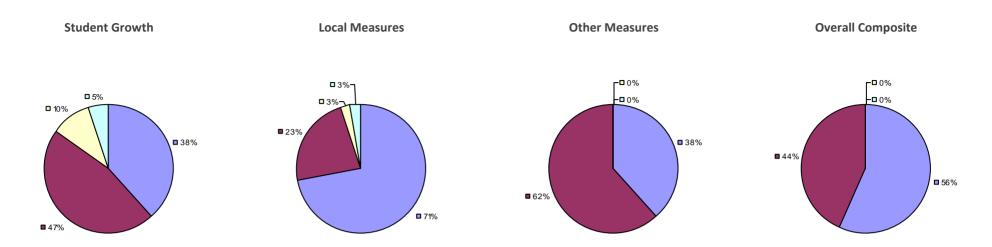


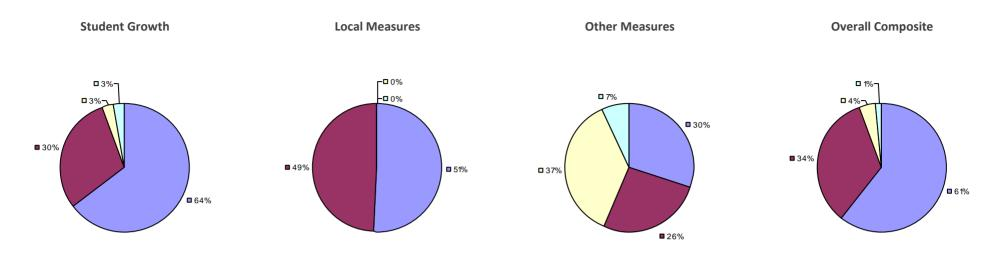




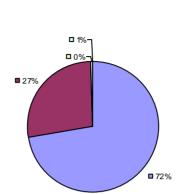
CHENANGO VALLEY CSD Education Law 3012-c



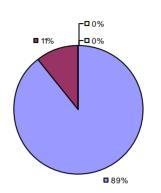




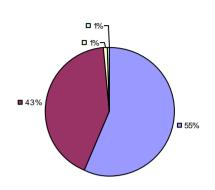
Student Growth



Local Measures



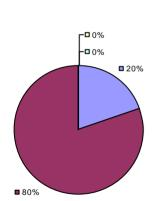
Other Measures

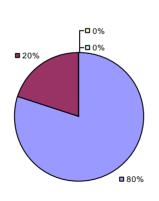


Overall Composite

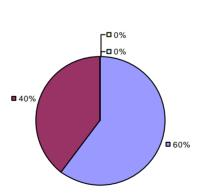
2014-15 PRINCIPAL EVALUATION RESULTS

Student Growth





Local Measures



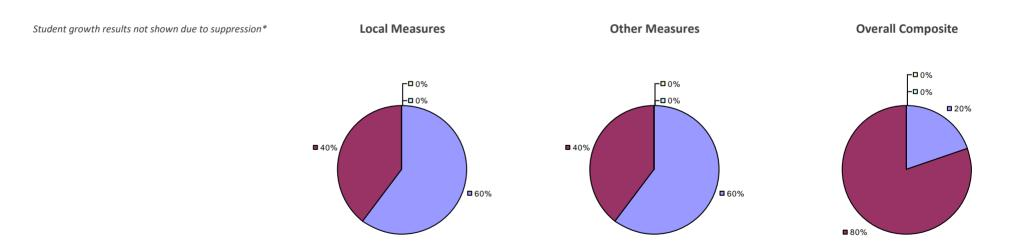
Other Measures

Overall composite not shown due to suppression*

^{*} Data is suppressed if 100% of teachers/principals received the same rating or if the total teachers/principals in an LEA is less than five.

Overall Composite Student Growth Local Measures Other Measures -□0% **-□**0% -□0% -□0% -**□**0% □ 8% ■ 5%¬ -□ 0% ■ 36% **38% ■** 62% **□** 63% **■** 54% ■ 95%

2014-15 PRINCIPAL EVALUATION RESULTS



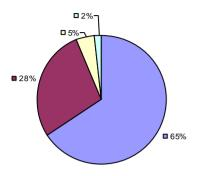
^{*} Data is suppressed if 100% of teachers/principals received the same rating or if the total teachers/principals in an LEA is less than five.

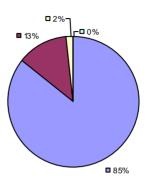


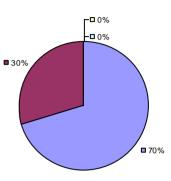
Local measures results not shown due to suppression*

Other Measures

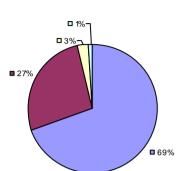
Overall Composite



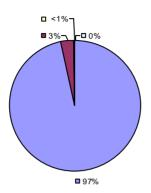




Student Growth

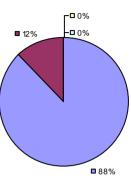


Local Measures



Other measures results not shown due to suppression*

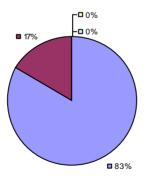
Overall Composite



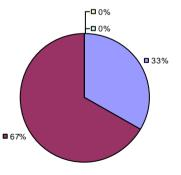
2014-15 PRINCIPAL EVALUATION RESULTS

Student growth results not shown due to suppression*





Other measures results not shown due to suppression*



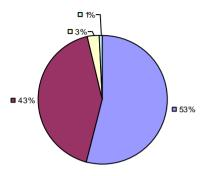
^{*} Data is suppressed if 100% of teachers/principals received the same rating or if the total teachers/principals in an LEA is less than five.

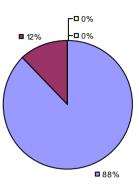
Student Growth

Local measures results not shown due to suppression*

Other measures results not shown due to suppression*

Overall Composite

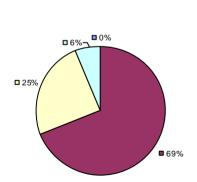


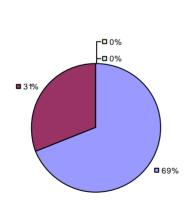


2014-15 PRINCIPAL EVALUATION RESULTS

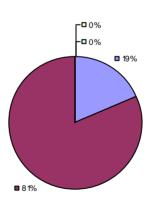
Student Growth



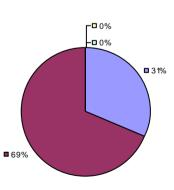




Local Measures

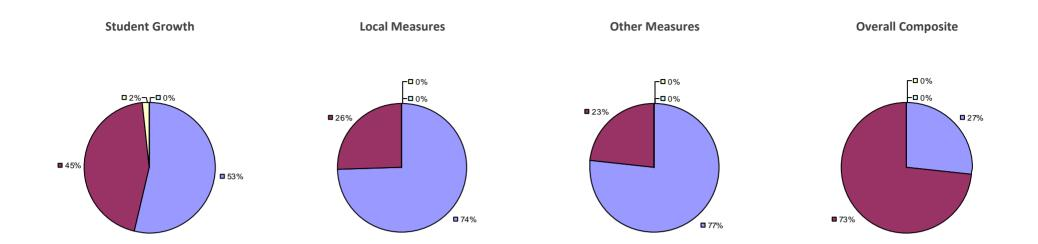


Other Measures



^{*} Data is suppressed if 100% of teachers/principals received the same rating or if the total teachers/principals in an LEA is less than five.

CLEVELAND HILL UFSD Education Law 3012-c



2014-15 PRINCIPAL EVALUATION RESULTS NOT SUBMITTED

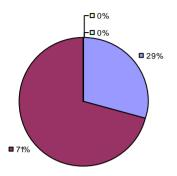
CLIFTON-FINE CSD Education Law 3012-c

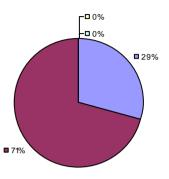
Student Growth

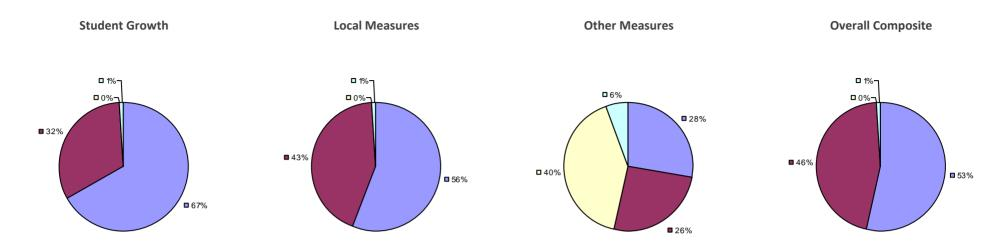
Local measures results not shown due to suppression*

Other measures results not shown due to suppression*

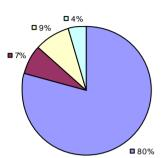
Overall Composite



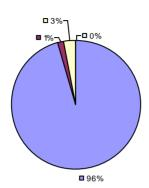




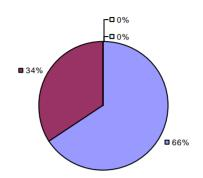
Student Growth



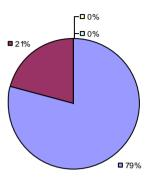
Local Measures



Other Measures



Overall Composite



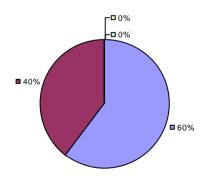
2014-15 PRINCIPAL EVALUATION RESULTS

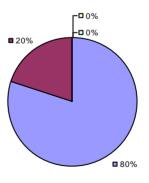
Student Growth

Local measures results not shown due to suppression*

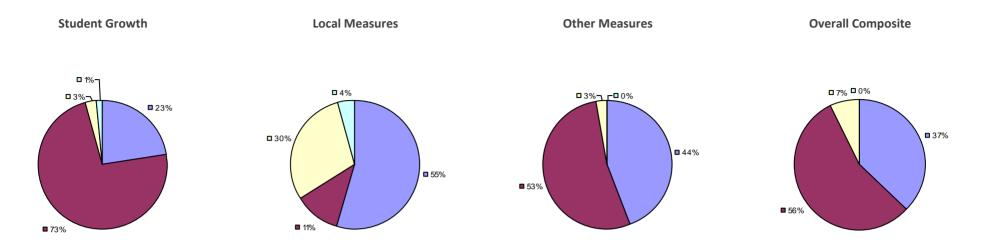
Other Measures

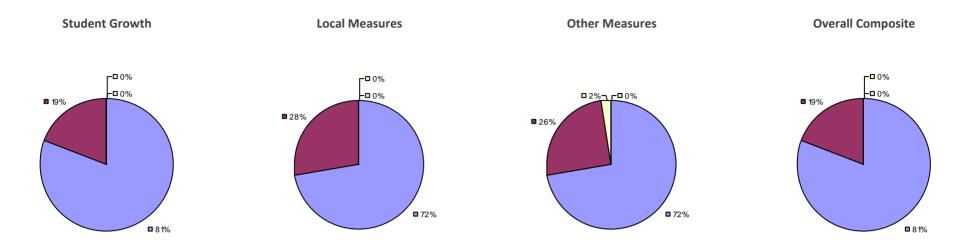
Overall composite not shown due to suppression*

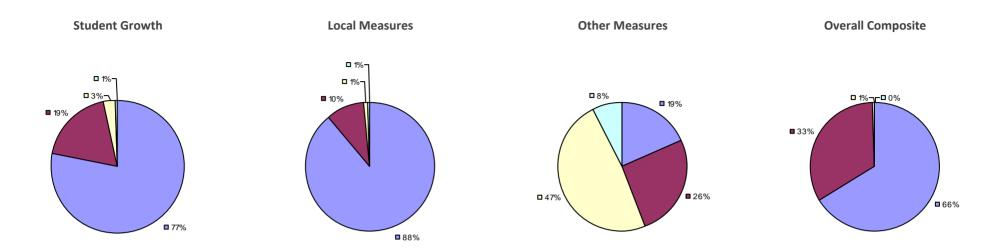




^{*} Data is suppressed if 100% of teachers/principals received the same rating or if the total teachers/principals in an LEA is less than five.





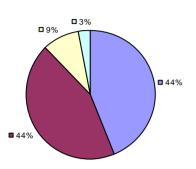


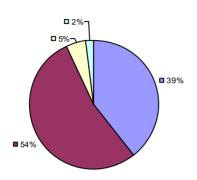
Student Growth

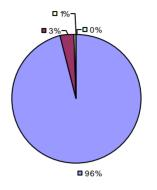
Local Measures

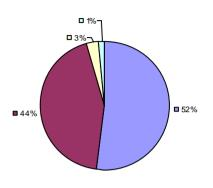
Other Measures

Overall Composite







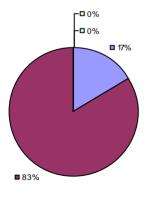


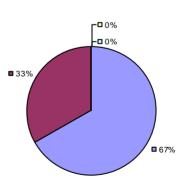
2014-15 PRINCIPAL EVALUATION RESULTS

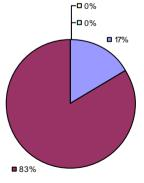
Student Growth

 ${\it Local measures results not shown due to suppression*}$

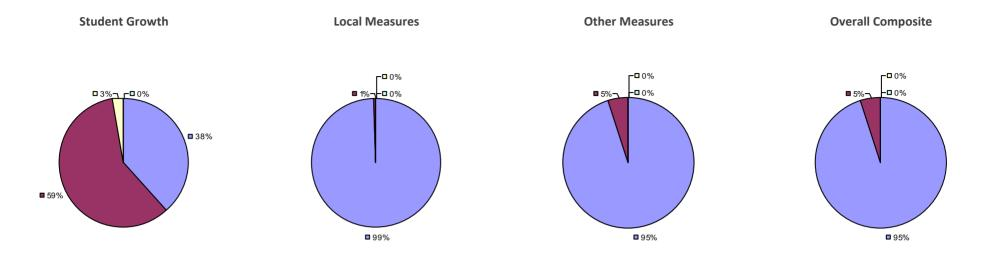


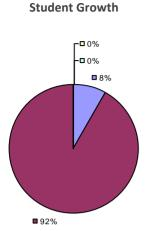




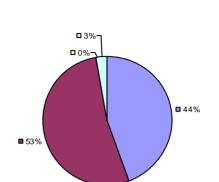


^{*} Data is suppressed if 100% of teachers/principals received the same rating or if the total teachers/principals in an LEA is less than five.



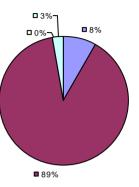


Local measures results not shown due to suppression*

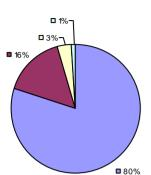


Other Measures

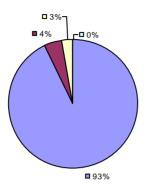
Overall Composite



Student Growth



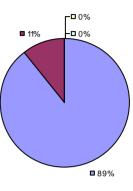
Local Measures



Other measures results not shown due to suppression*

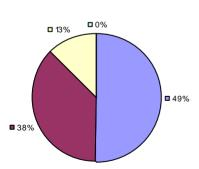
Overall Composite

Education Law 3012-c

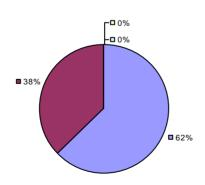


2014-15 PRINCIPAL EVALUATION RESULTS

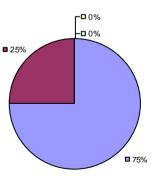
Student Growth



Local Measures

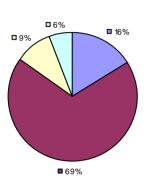


Other measures results not shown due to suppression*

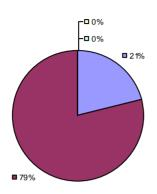


^{*} Data is suppressed if 100% of teachers/principals received the same rating or if the total teachers/principals in an LEA is less than five.

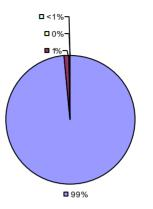
Student Growth



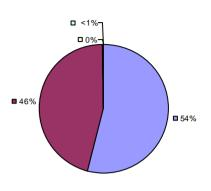
Local Measures



Other Measures



Overall Composite



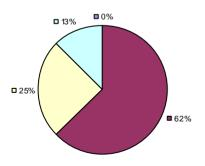
2014-15 PRINCIPAL EVALUATION RESULTS

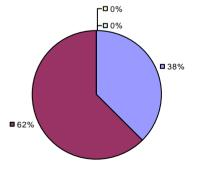
Student Growth

Local measures results not shown due to suppression*

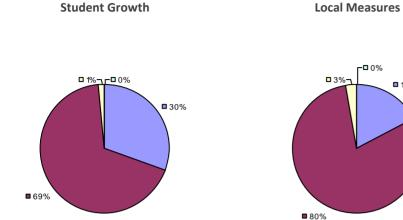
Other measures results not shown due to suppression*

Overall Composite



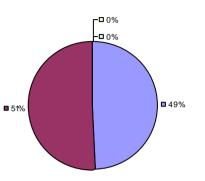


^{*} Data is suppressed if 100% of teachers/principals received the same rating or if the total teachers/principals in an LEA is less than five.



Other measures results not shown due to suppression*

Overall Composite



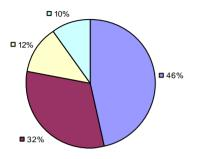
COPENHAGEN CSD Education Law 3012-c

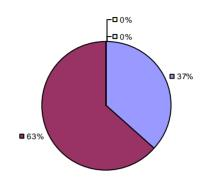


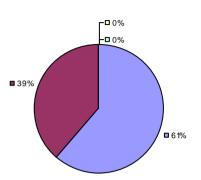
Local measures results not shown due to suppression*

Other Measures

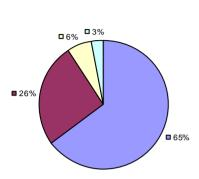
Overall Composite



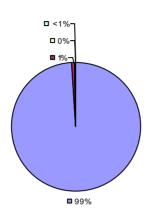




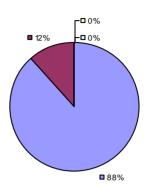
Student Growth



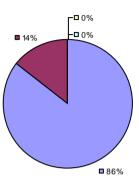
Local Measures



Other Measures

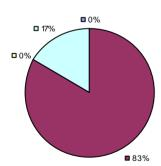


Overall Composite

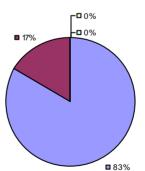


2014-15 PRINCIPAL EVALUATION RESULTS

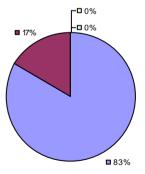
Student Growth



Local measures results not shown due to suppression*

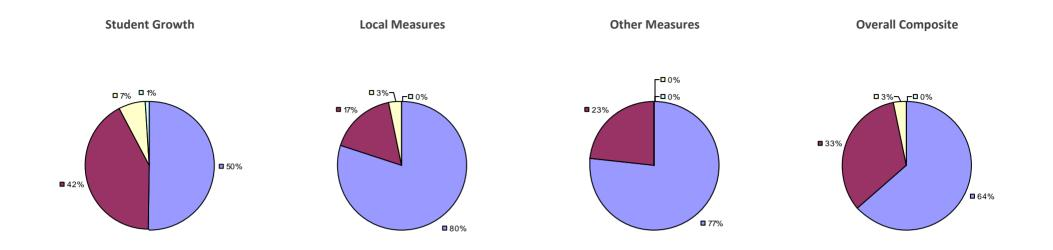


Other Measures

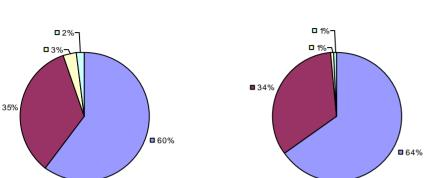


^{*} Data is suppressed if 100% of teachers/principals received the same rating or if the total teachers/principals in an LEA is less than five.

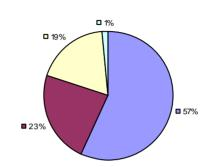
CORINTH CSD Education Law 3012-c



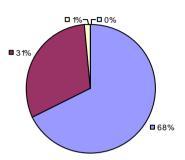
Student Growth



Other Measures

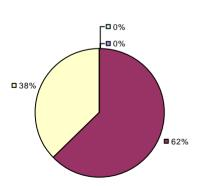


Overall Composite



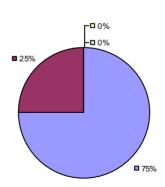
2014-15 PRINCIPAL EVALUATION RESULTS

Student Growth

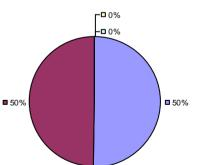


Local Measures

Local Measures



Other measures results not shown due to suppression*



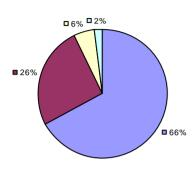
^{*} Data is suppressed if 100% of teachers/principals received the same rating or if the total teachers/principals in an LEA is less than five.

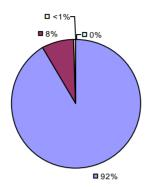
Student Growth



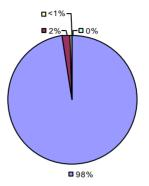


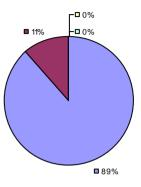
Overall Composite





Local Measures



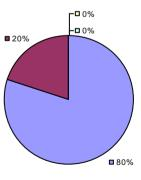


2014-15 PRINCIPAL EVALUATION RESULTS

Student growth results not shown due to suppression*

Local measures results not shown due to suppression*

Other measures results not shown due to suppression*



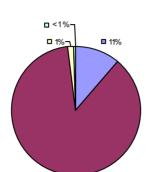
^{*} Data is suppressed if 100% of teachers/principals received the same rating or if the total teachers/principals in an LEA is less than five.

Student Growth

□ 10% **□** 0%

■ 61%

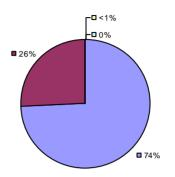
■ 29%



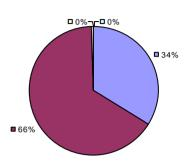
■ 88%

Local Measures

Other Measures



Overall Composite

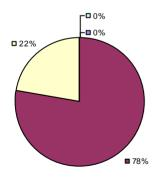


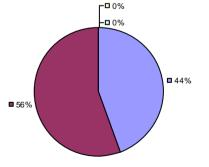
2014-15 PRINCIPAL EVALUATION RESULTS

Student Growth

 ${\it Local\ measures\ results\ not\ shown\ due\ to\ suppression*}$

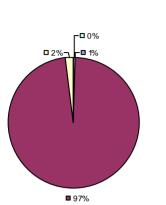
Other measures results not shown due to suppression*

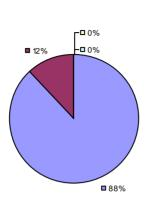




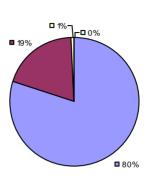
^{*} Data is suppressed if 100% of teachers/principals received the same rating or if the total teachers/principals in an LEA is less than five.

Student Growth

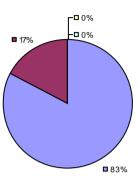




Local Measures

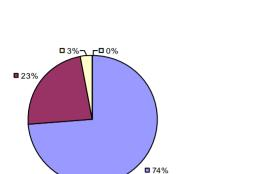


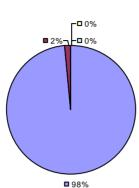
Other Measures



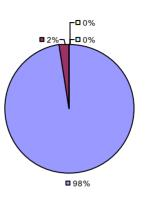
Overall Composite

Student Growth

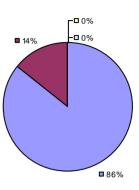




Local Measures



Other Measures



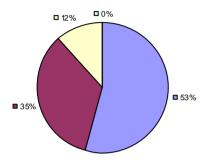
Overall Composite

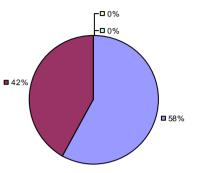
Student Growth

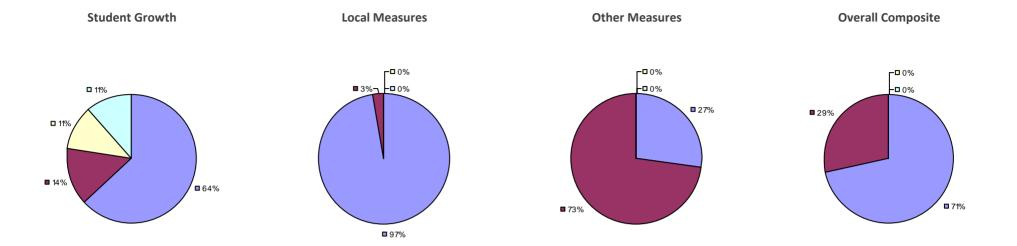
Local measures results not shown due to suppression*

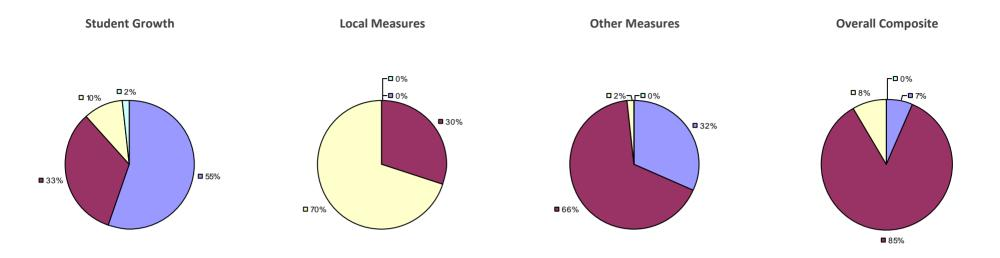
Other measures results not shown due to suppression*

Overall Composite









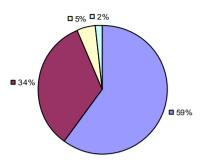
DANSVILLE CSD Education Law 3012-c

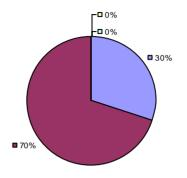


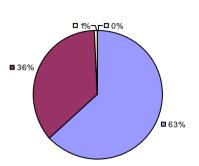
Local measures results not shown due to suppression*

Other Measures

Overall Composite





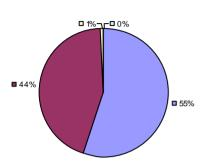


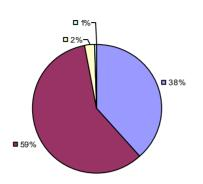
Student Growth

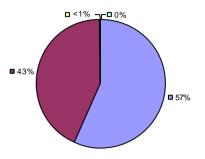
Local Measures

Other measures results not shown due to suppression*

Overall Composite







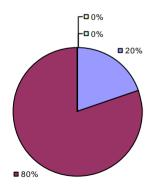
2014-15 PRINCIPAL EVALUATION RESULTS

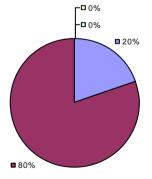
Student Growth

Local measures results not shown due to suppression*

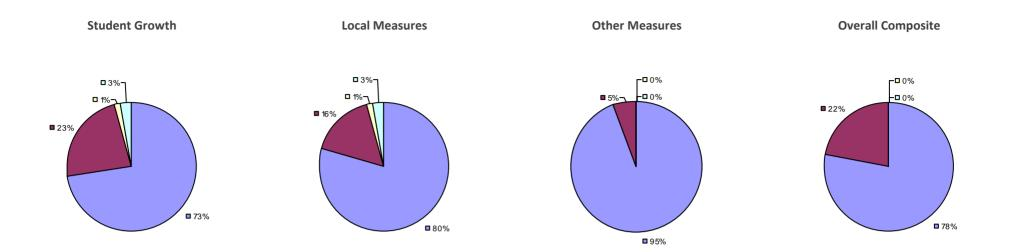
Other measures results not shown due to suppression*

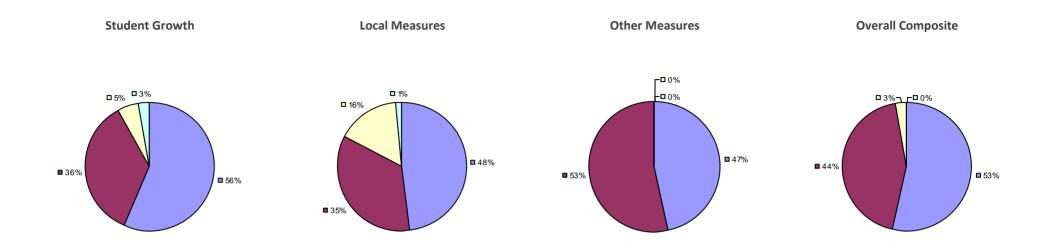
Overall Composite





^{*} Data is suppressed if 100% of teachers/principals received the same rating or if the total teachers/principals in an LEA is less than five.





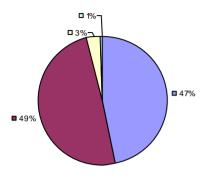
DEPEW UFSD Education Law 3012-c

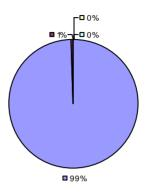
Student Growth

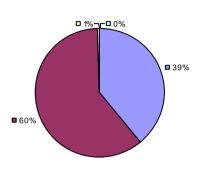
Local measures results not shown due to suppression*

Other Measures

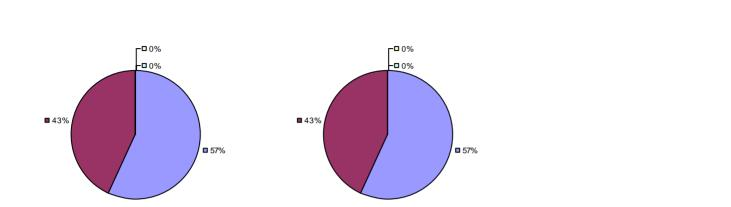
Overall Composite





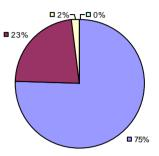


Other measures results not shown due to suppression*



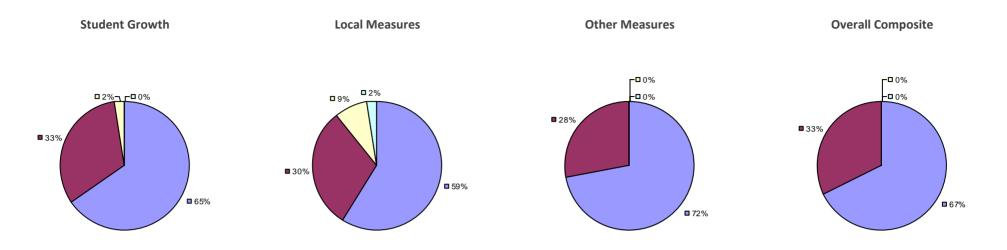
Local Measures





2014-15 PRINCIPAL EVALUATION RESULTS NOT SHOWN DUE TO SUPPRESSION*

Student Growth



DOBBS FERRY UFSD Education Law 3012-c



2%

20%

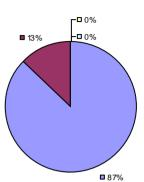


Local Measures

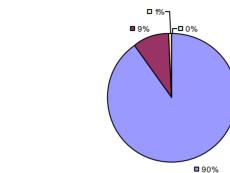


-□0%

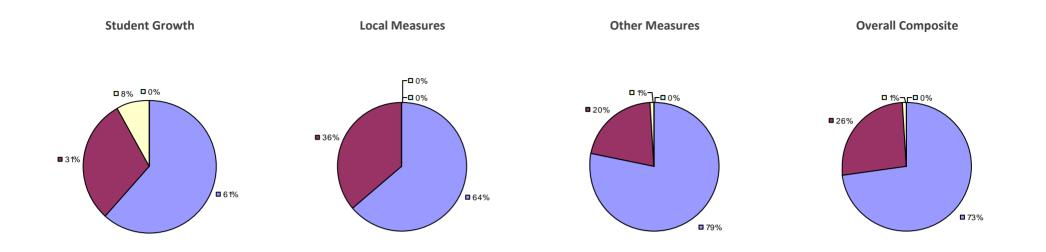
92%

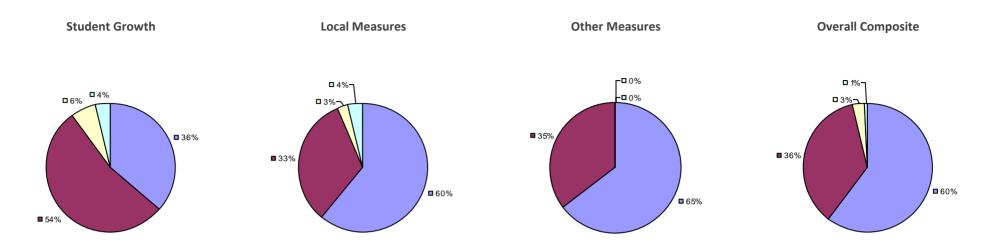


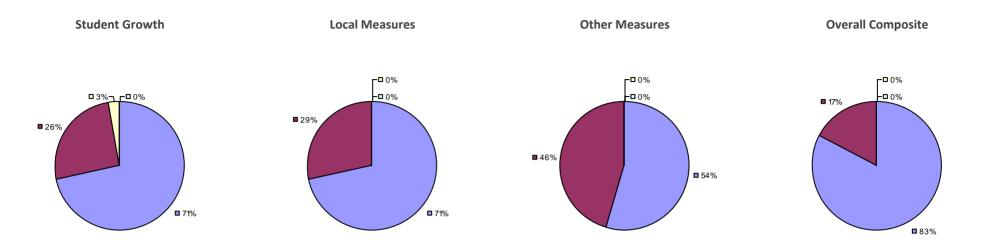
Overall Composite

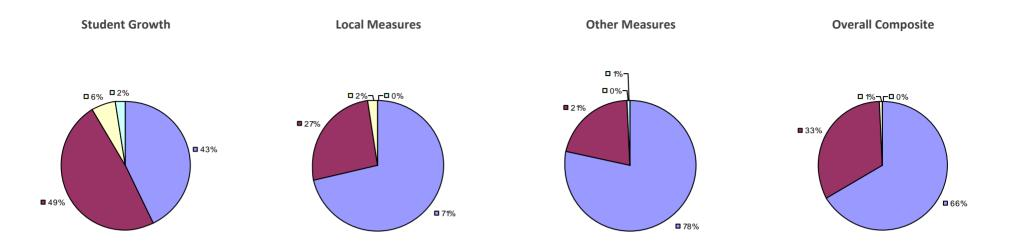


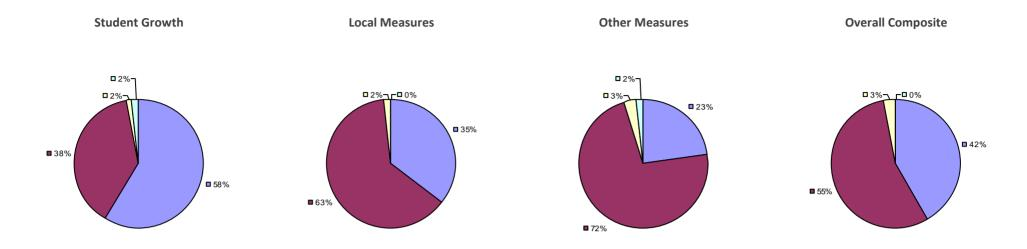
DOLGEVILLE CSD Education Law 3012-c









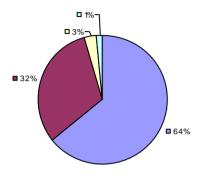


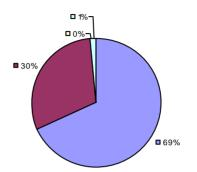


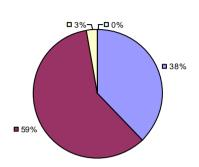
Local measures results not shown due to suppression*

Other Measures

Overall Composite





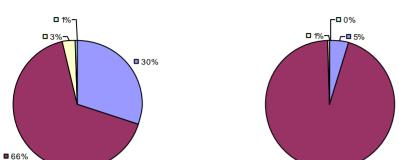


Local Measures

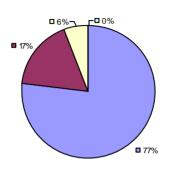
■ 94%

2014-15 TEACHER EVALUATION RESULTS

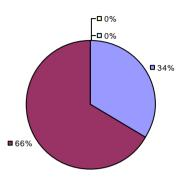
Student Growth



Other Measures



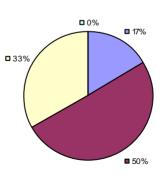
Overall Composite



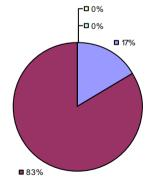
2014-15 PRINCIPAL EVALUATION RESULTS

Student growth results not shown due to suppression* Local measures results not shown due to suppression*



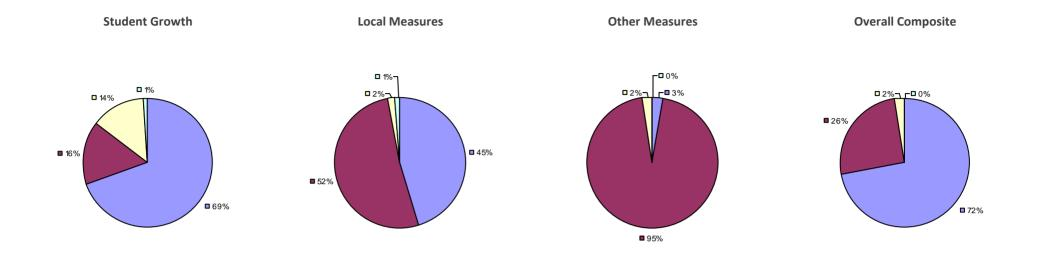


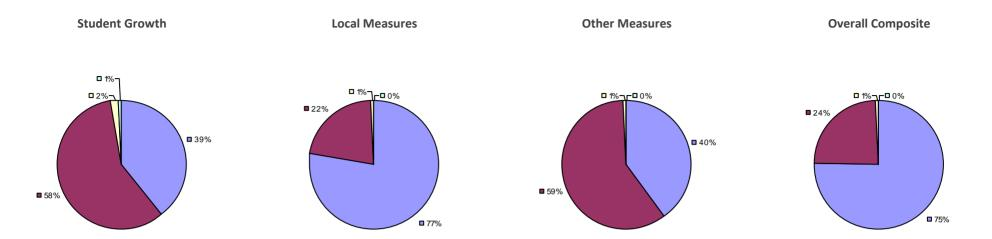
Overall Composite



^{*} Data is suppressed if 100% of teachers/principals received the same rating or if the total teachers/principals in an LEA is less than five.

DUTCHESS BOCES Education Law 3012-c



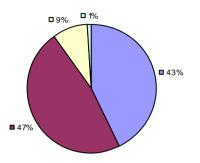


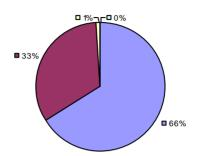
Student Growth

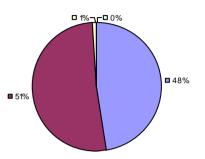
Local measures results not shown due to suppression*

Other Measures

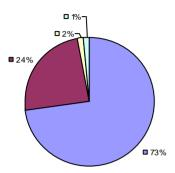
Overall Composite



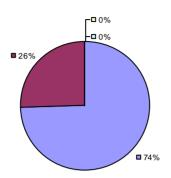




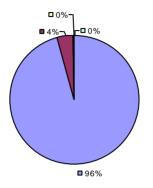
Student Growth



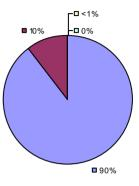
Local Measures



Other Measures

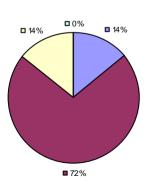


Overall Composite

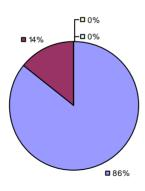


2014-15 PRINCIPAL EVALUATION RESULTS

Student Growth

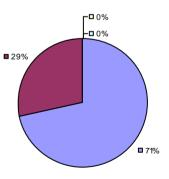


Local Measures

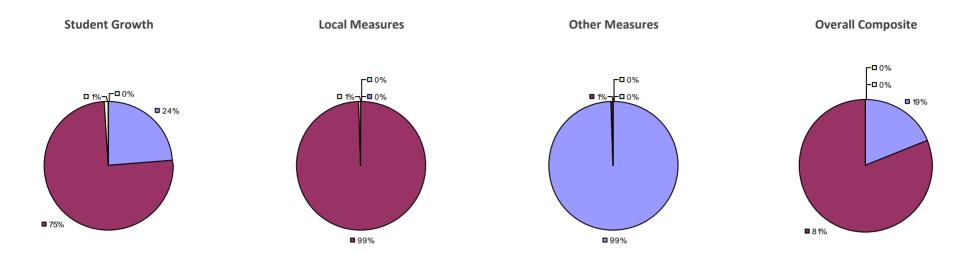


Other measures results not shown due to suppression*

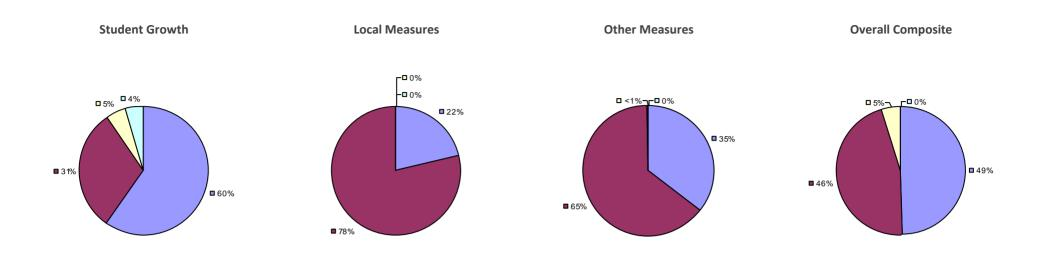
Overall Composite



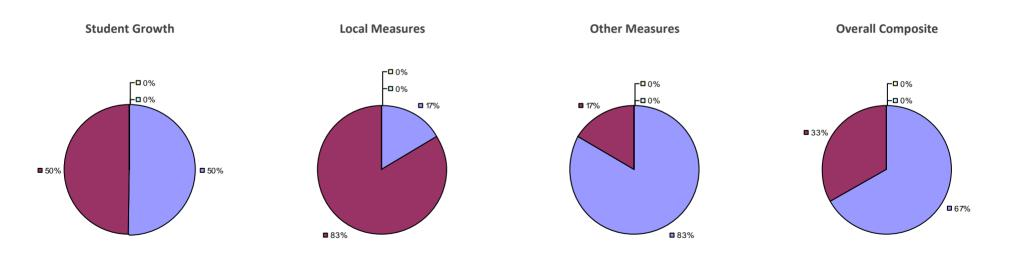
^{*} Data is suppressed if 100% of teachers/principals received the same rating or if the total teachers/principals in an LEA is less than five.



EAST IRONDEQUOIT CSD Education Law 3012-c



2014-15 PRINCIPAL EVALUATION RESULTS



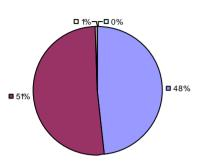
^{*} Data is suppressed if 100% of teachers/principals received the same rating or if the total teachers/principals in an LEA is less than five.

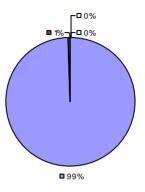
Student Growth

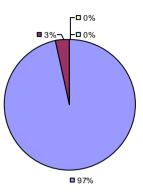
Local measures results not shown due to suppression*

Other Measures

Overall Composite







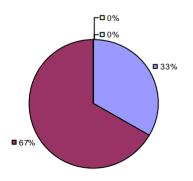
2014-15 PRINCIPAL EVALUATION RESULTS

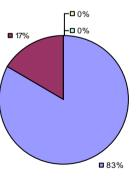
Student Growth

Local measures results not shown due to suppression*

Other measures results not shown due to suppression*

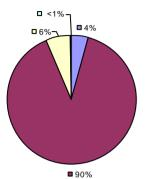
Overall Composite



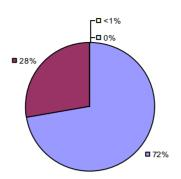


^{*} Data is suppressed if 100% of teachers/principals received the same rating or if the total teachers/principals in an LEA is less than five.

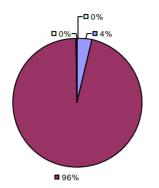
Student Growth



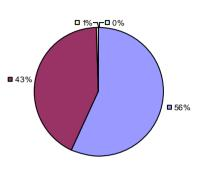
Local Measures



Other Measures

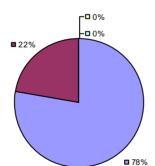


Overall Composite

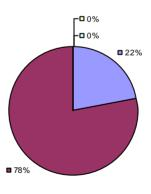


2014-15 PRINCIPAL EVALUATION RESULTS

Student growth results not shown due to suppression*

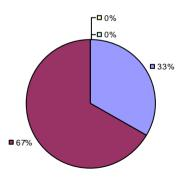


Local Measures

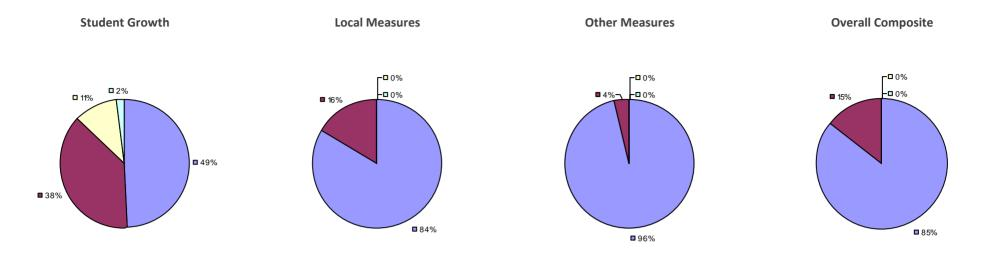


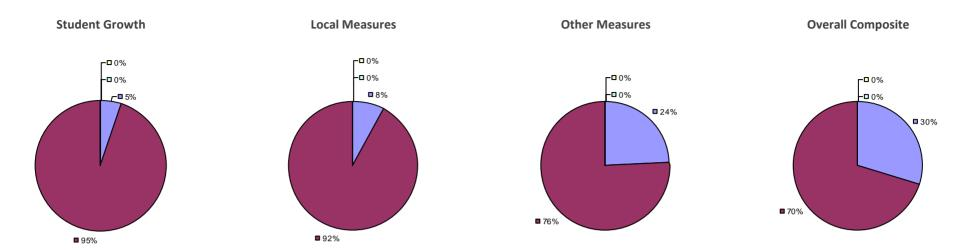
Other Measures

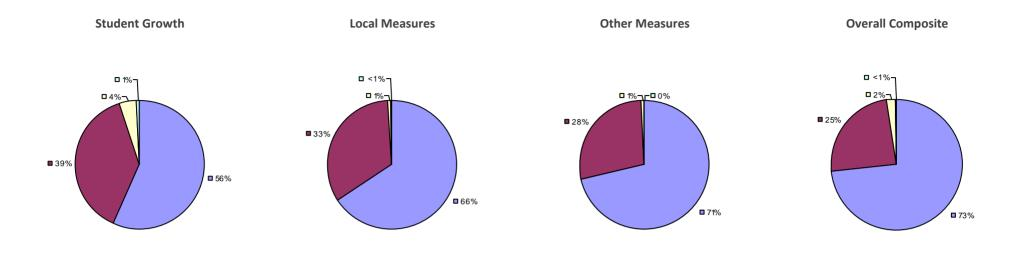
Overall Composite



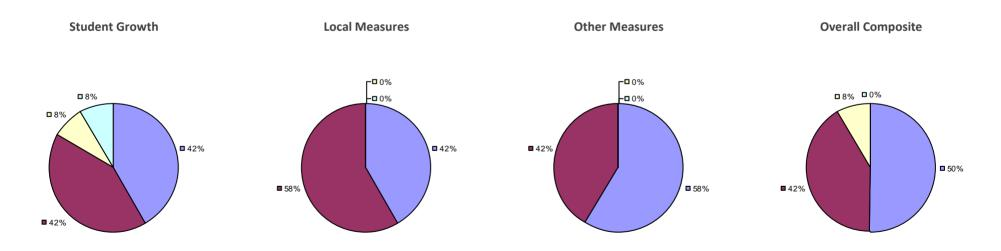
^{*} Data is suppressed if 100% of teachers/principals received the same rating or if the total teachers/principals in an LEA is less than five.







2014-15 PRINCIPAL EVALUATION RESULTS



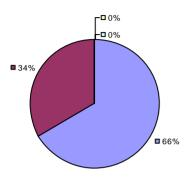
^{*} Data is suppressed if 100% of teachers/principals received the same rating or if the total teachers/principals in an LEA is less than five.

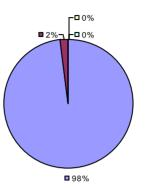
Student Growth

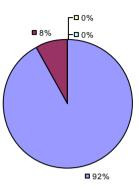
Local measures results not shown due to suppression*

Other Measures

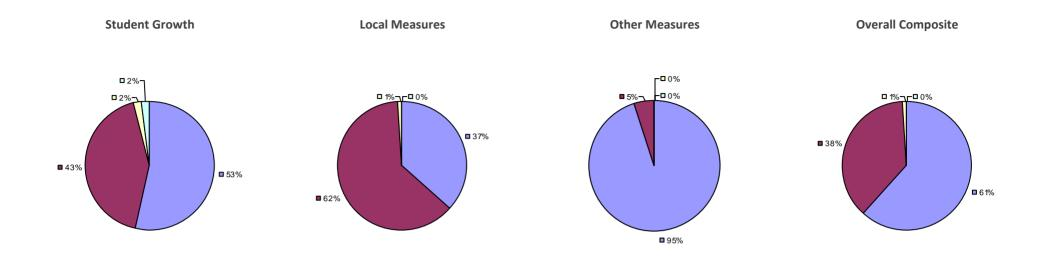
Overall Composite



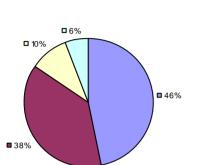




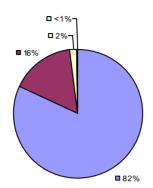
EAST ROCKAWAY UFSD Education Law 3012-c



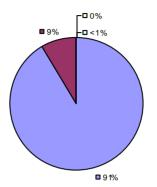
Student Growth



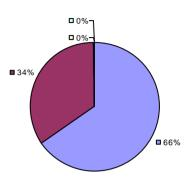
Local Measures



Other Measures

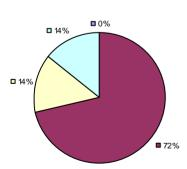


Overall Composite

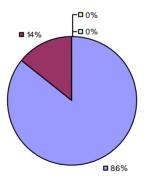


2014-15 PRINCIPAL EVALUATION RESULTS

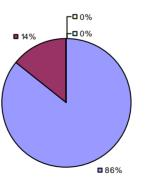
Student Growth



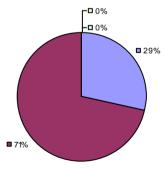
Local Measures



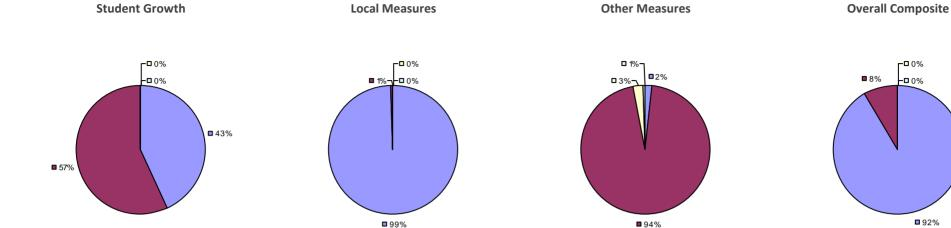
Other Measures



Overall Composite



^{*} Data is suppressed if 100% of teachers/principals received the same rating or if the total teachers/principals in an LEA is less than five.

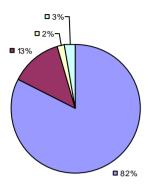


2014-15 PRINCIPAL EVALUATION RESULTS NOT SHOWN DUE TO SUPPRESSION*

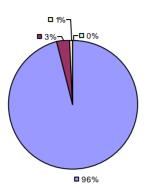
■8%

■ 92%

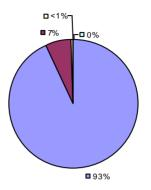
Student Growth



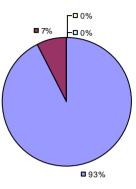
Local Measures



Other Measures



Overall Composite



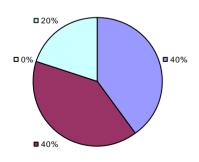
2014-15 PRINCIPAL EVALUATION RESULTS

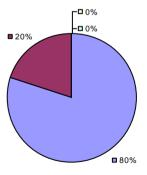
Student Growth

Local measures results not shown due to suppression*

Other measures results not shown due to suppression*

Overall Composite





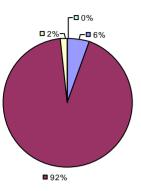
^{*} Data is suppressed if 100% of teachers/principals received the same rating or if the total teachers/principals in an LEA is less than five.

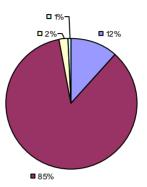
Student Growth

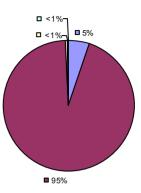
Local measures results not shown due to suppression*

Other Measures

Overall Composite







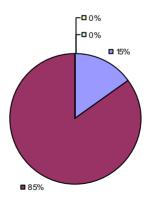
2014-15 PRINCIPAL EVALUATION RESULTS

Student growth results not shown due to suppression*

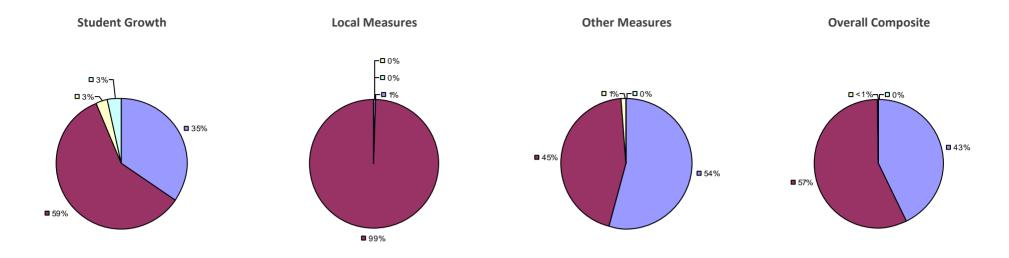
Local measures results not shown due to suppression*

Other Measures

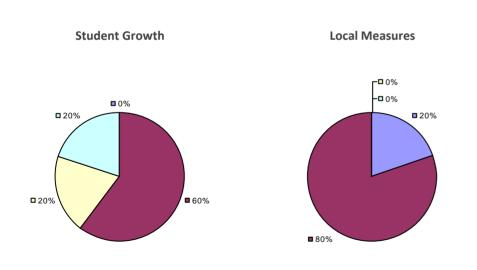
Overall composite not shown due to suppression*



HIGHLY EFFECTIVE EFFECTIVE DEVELOPING INEFFECTIVE



2014-15 PRINCIPAL EVALUATION RESULTS



Other measures results not shown due to suppression* Overall composite not shown due to suppression*

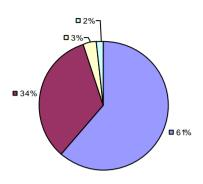
^{*} Data is suppressed if 100% of teachers/principals received the same rating or if the total teachers/principals in an LEA is less than five.

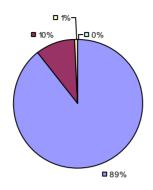
Student Growth

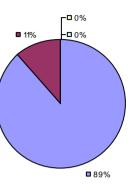
Local Measures

Other measures results not shown due to suppression*

Overall Composite





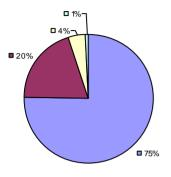


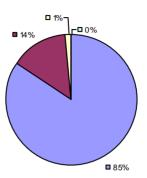
Student Growth

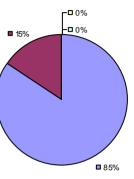
Local measures results not shown due to suppression*

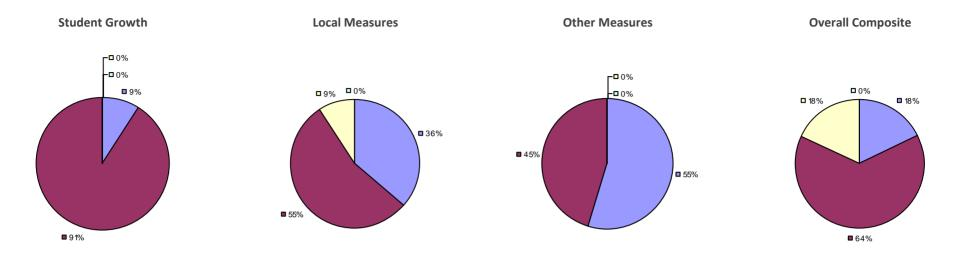
Other Measures

Overall Composite

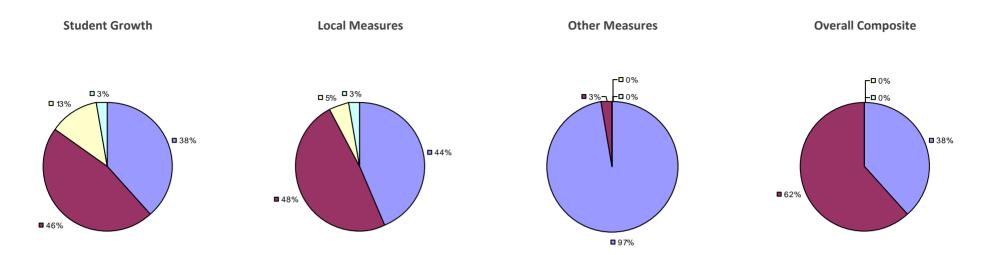


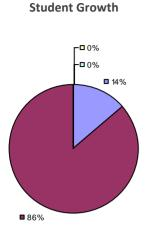




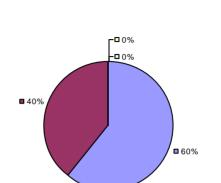


2014-15 PRINCIPAL EVALUATION RESULTS NOT SUBMITTED



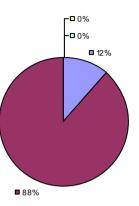


Local measures results not shown due to suppression*



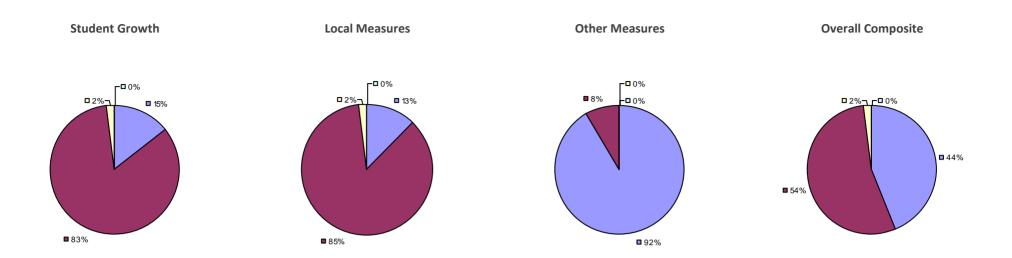
Other Measures

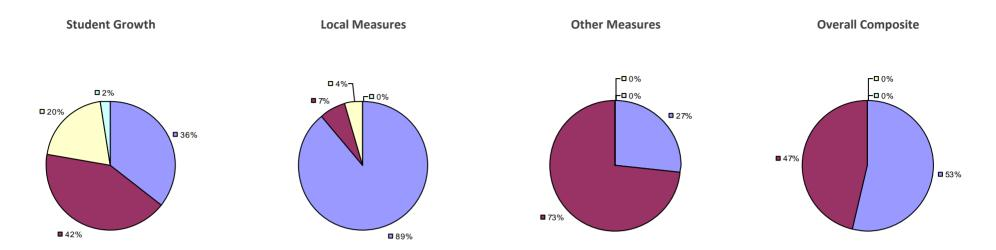
Overall Composite

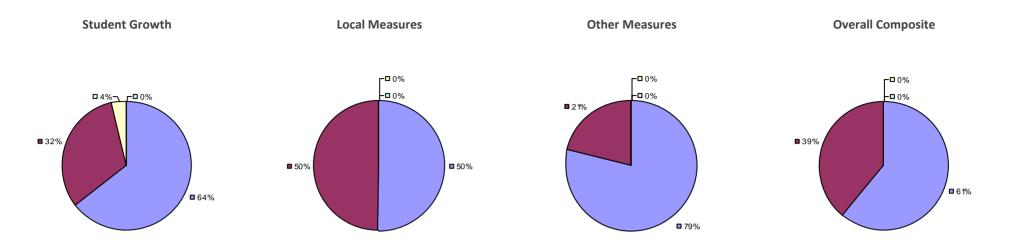


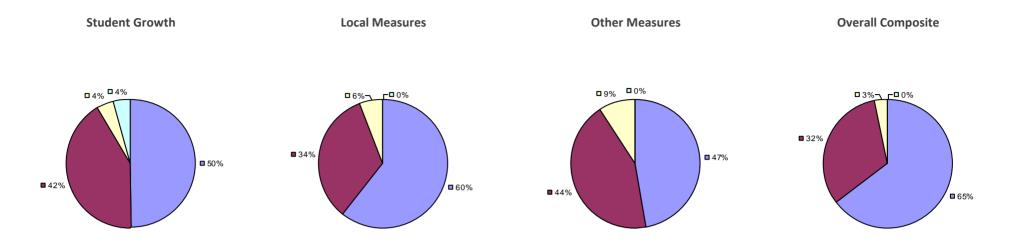
2014-15 PRINCIPAL EVALUATION RESULTS NOT SUBMITTED

ELBA CSD Education Law 3012-c







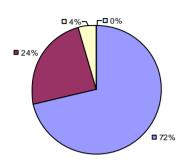


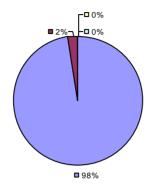
Student Growth

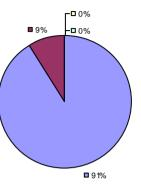
Local Measures

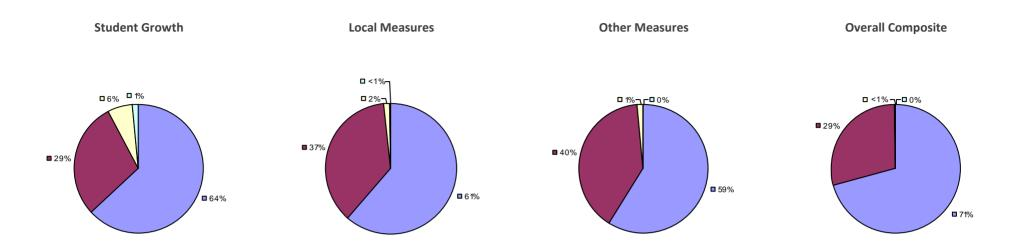
Other measures results not shown due to suppression*

Overall Composite

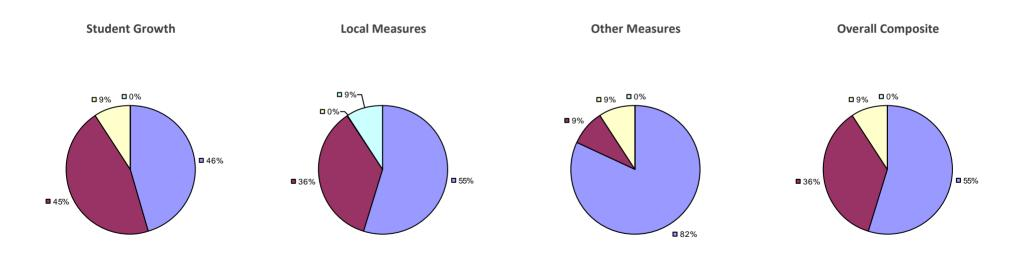








2014-15 PRINCIPAL EVALUATION RESULTS

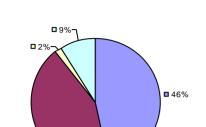


^{*} Data is suppressed if 100% of teachers/principals received the same rating or if the total teachers/principals in an LEA is less than five.

ELMIRA HEIGHTS CSD Education Law 3012-c

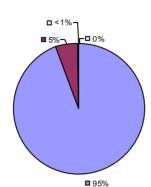


Student Growth

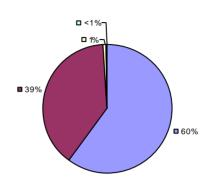


43%

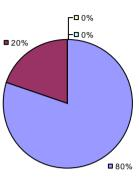
Local Measures



Other Measures



Overall Composite



2014-15 PRINCIPAL EVALUATION RESULTS

Student Growth

Local measures results not shown due to suppression*

Other measures results not shown due to supression*

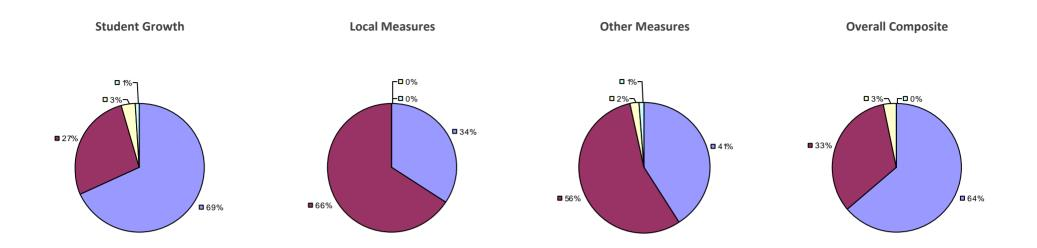
Overall composite not shown due to suppression*



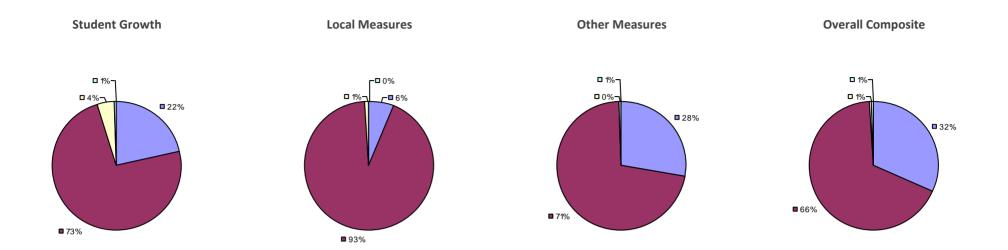
^{-00%} -00% -00%

^{*} Data is suppressed if 100% of teachers/principals received the same rating or if the total teachers/principals in an LEA is less than five.

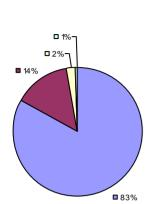
ELMSFORD UFSD Education Law 3012-c

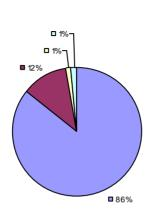


ELWOOD UFSD Education Law 3012-c

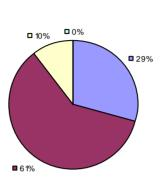


Student Growth

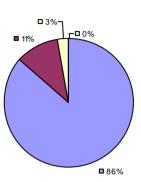




Local Measures

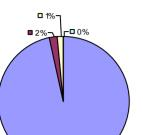


Other Measures

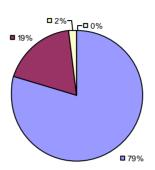


Overall Composite

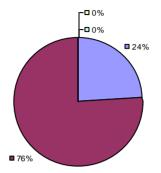
Student Growth



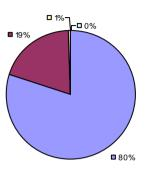
Local Measures



Other Measures



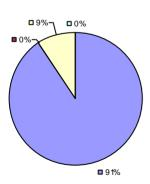
Overall Composite



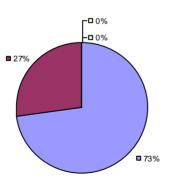
2014-15 PRINCIPAL EVALUATION RESULTS

■ 97%

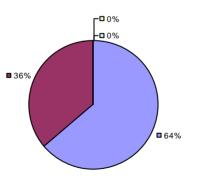
Student Growth



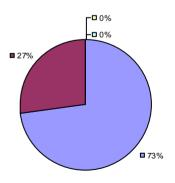
Local Measures



Other Measures

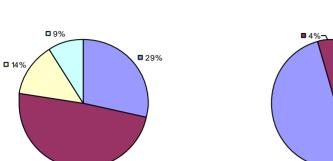


Overall Composite

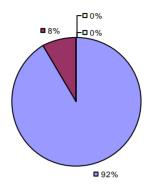


^{*} Data is suppressed if 100% of teachers/principals received the same rating or if the total teachers/principals in an LEA is less than five.

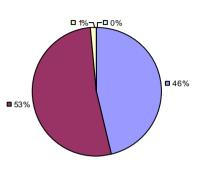
Student Growth



Other Measures



Overall Composite



2014-15 PRINCIPAL EVALUATION RESULTS

48%

Student Growth

Local measures results not shown due to suppression*

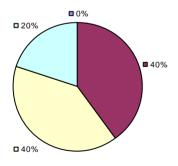
Local Measures

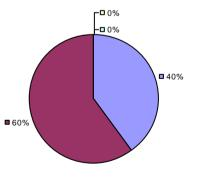
-□ 0%

■96%

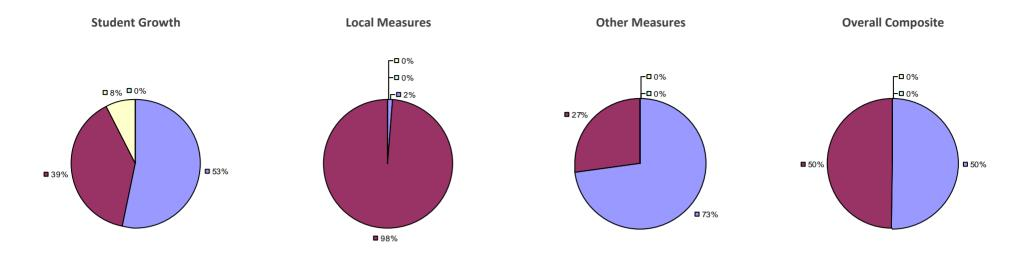
Other measures results not shown due to suppression*

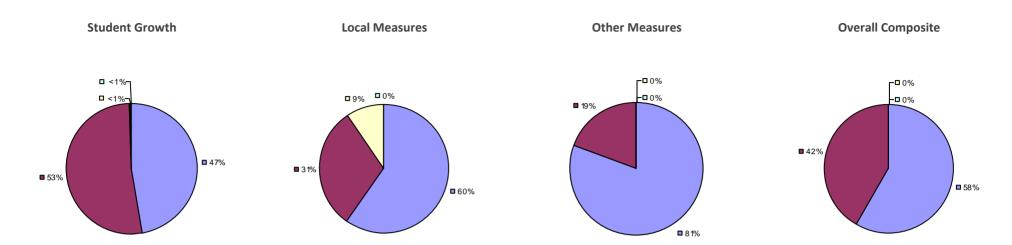
Overall Composite



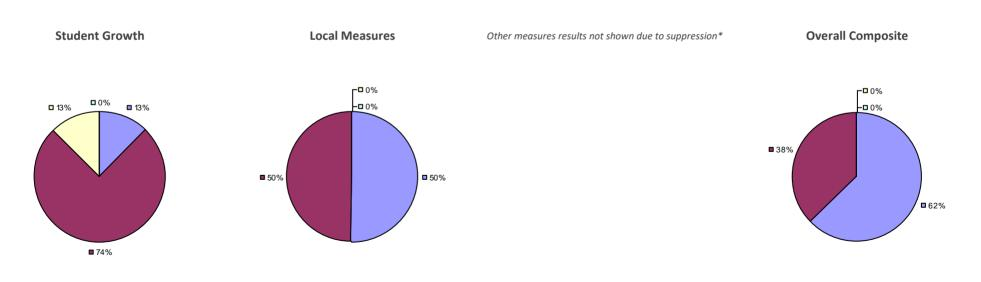


^{*} Data is suppressed if 100% of teachers/principals received the same rating or if the total teachers/principals in an LEA is less than five.

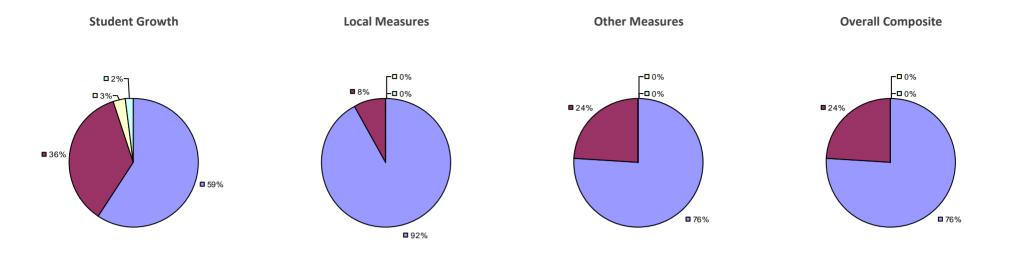




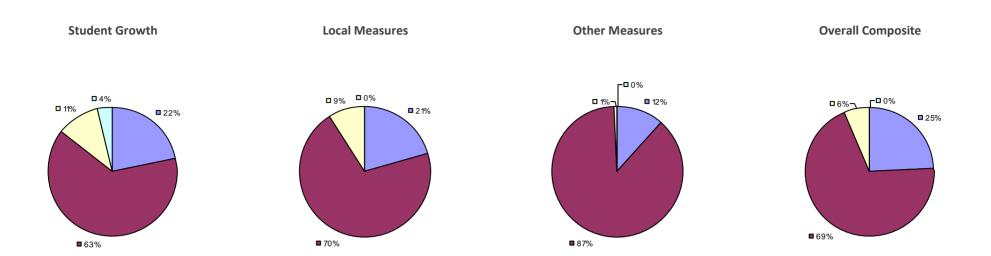
2014-15 PRINCIPAL EVALUATION RESULTS

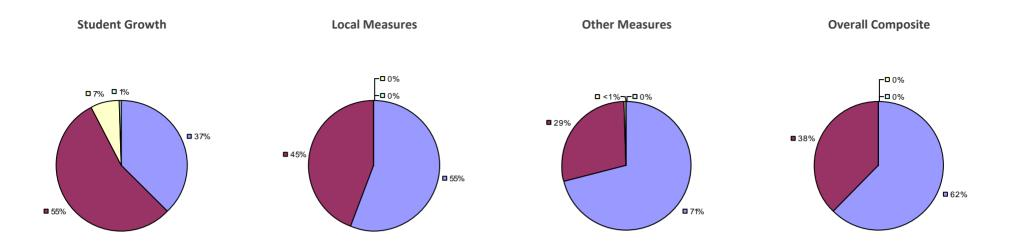


^{*} Data is suppressed if 100% of teachers/principals received the same rating or if the total teachers/principals in an LEA is less than five.

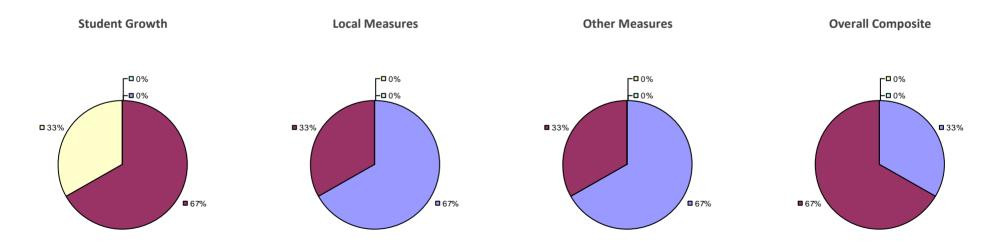


FALLSBURG CSD Education Law 3012-c



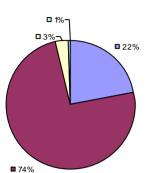


2014-15 PRINCIPAL EVALUATION RESULTS

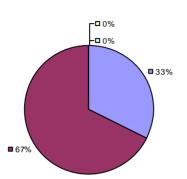


^{*} Data is suppressed if 100% of teachers/principals received the same rating or if the total teachers/principals in an LEA is less than five.

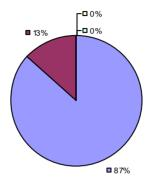
Student Growth



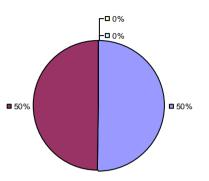
Local Measures



Other Measures



Overall Composite



2014-15 PRINCIPAL EVALUATION RESULTS

Student growth results not shown due to suppression*



-□0%

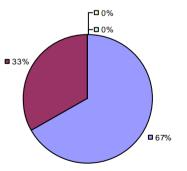
-□0%



■ 67%

Other measures results not shown due to suppression*

Overall Composite



^{*} Data is suppressed if 100% of teachers/principals received the same rating or if the total teachers/principals in an LEA is less than five.

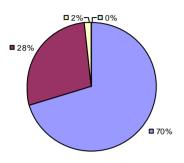
FILLMORE CSD Education Law 3012-c

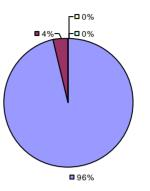
Student Growth

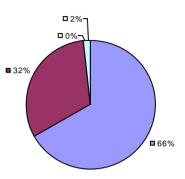
Local measures results not shown due to suppression*

Other Measures

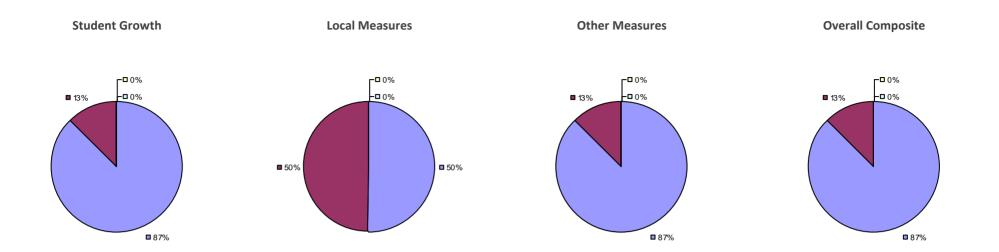
Overall Composite



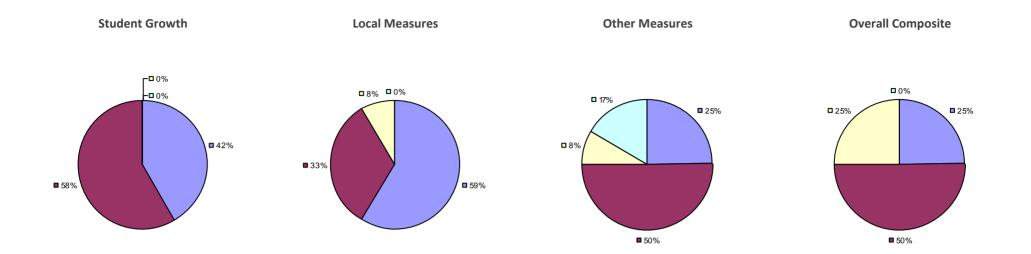




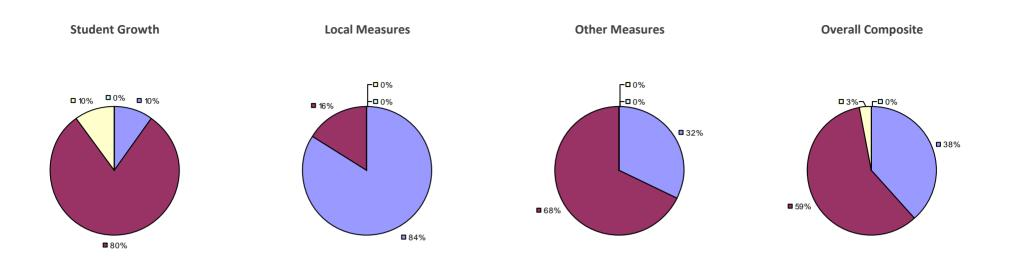
FIRE ISLAND UFSD Education Law 3012-c



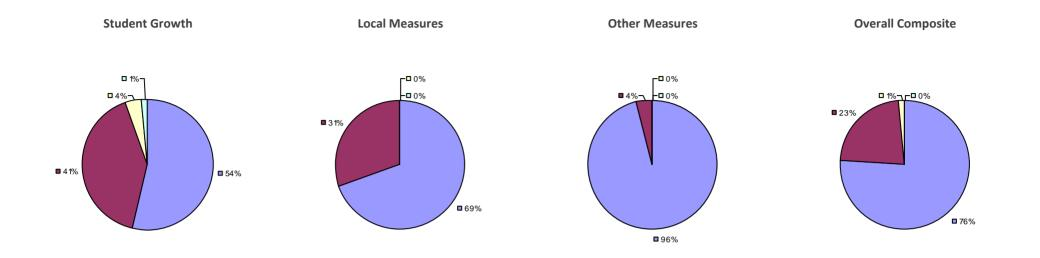
FISHERS ISLAND UFSD Education Law 3012-c



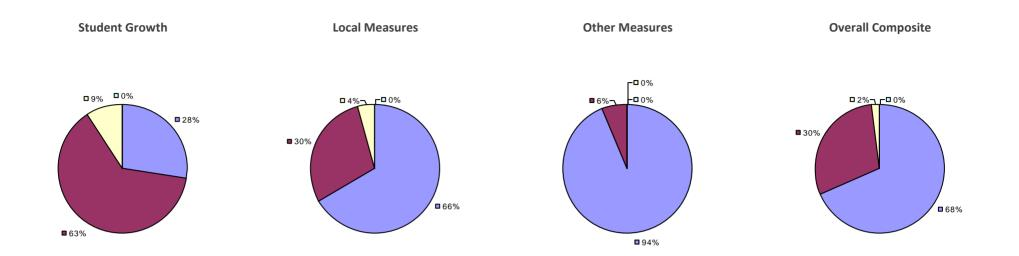
FLORAL PARK-BELLEROSE UFSD Education Law 3012-c



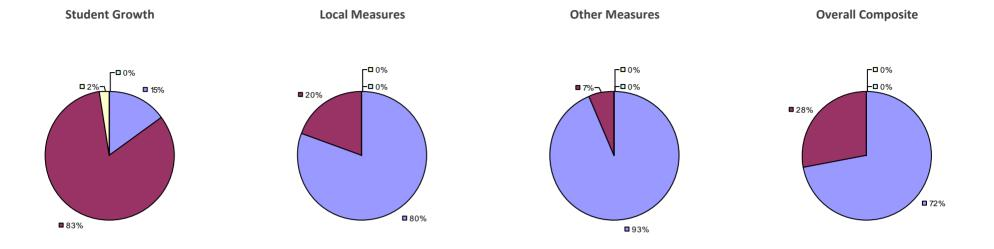
FLORIDA UFSD Education Law 3012-c



FONDA-FULTONVILLE CSD Education Law 3012-c



2014-15 PRINCIPAL EVALUATION RESULTS NOT SUBMITTED

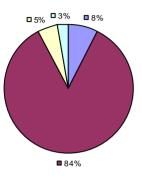


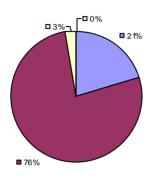
Student Growth

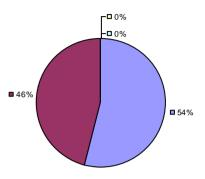
Local measures results not shown due to suppression*

Other Measures

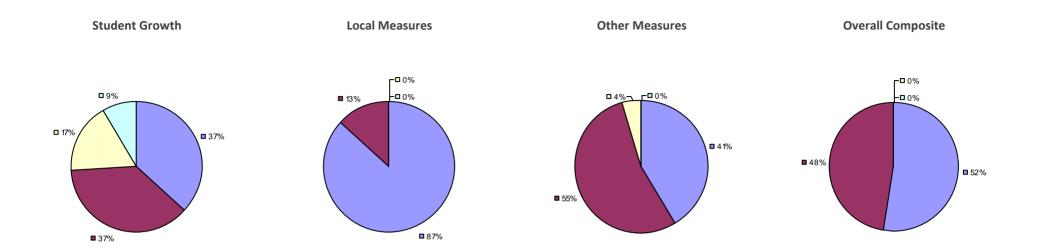
Overall Composite



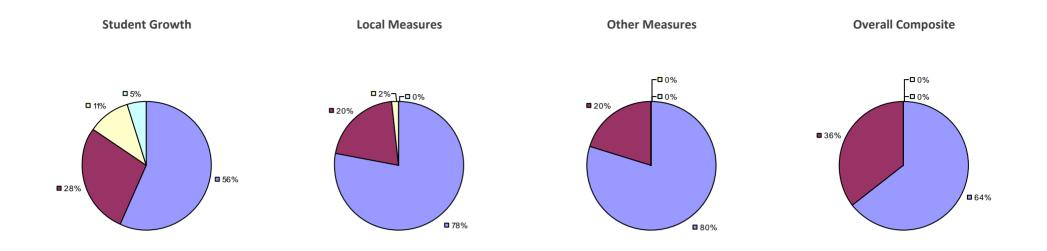




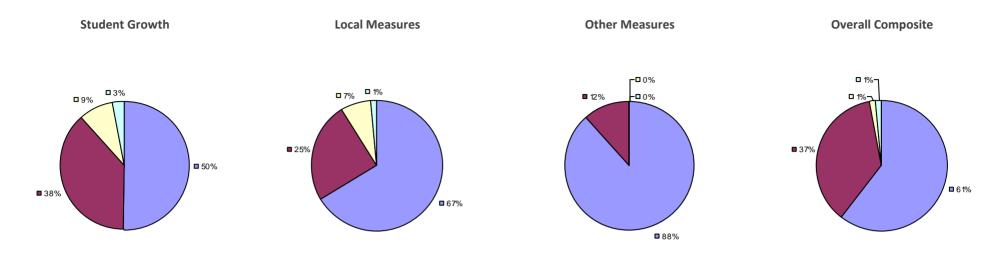
FORT EDWARD UFSD Education Law 3012-c

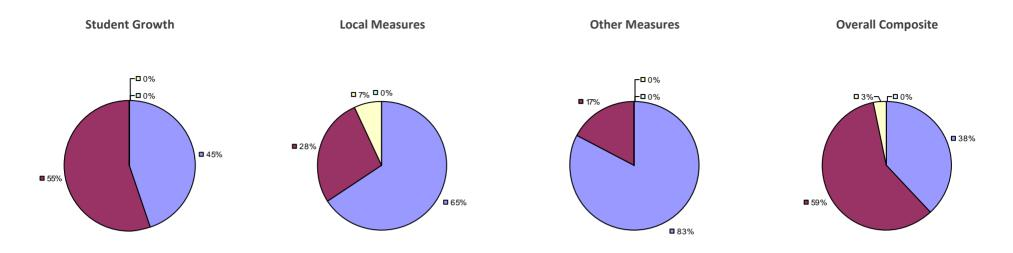


FORT PLAIN CSD Education Law 3012-c

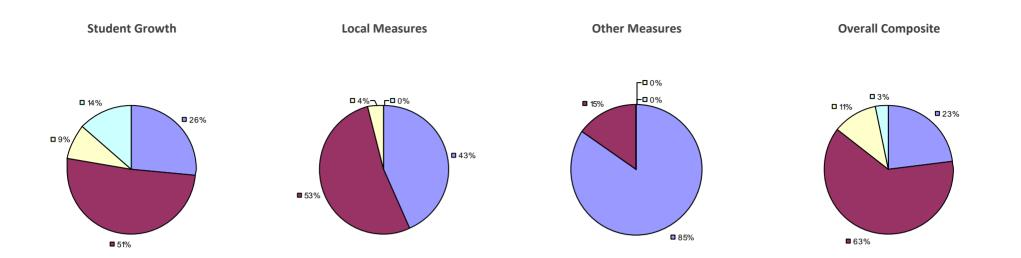


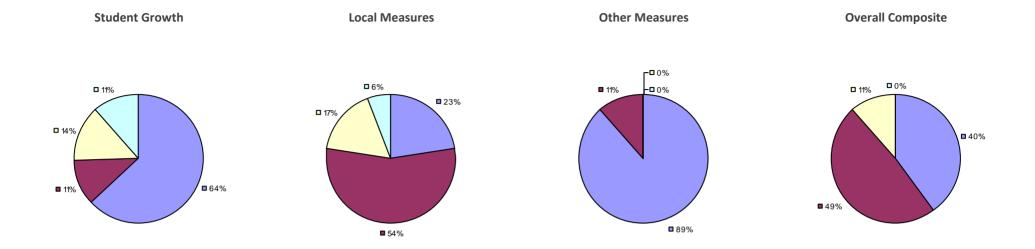
2014-15 PRINCIPAL EVALUATION RESULTS NOT SUBMITTED



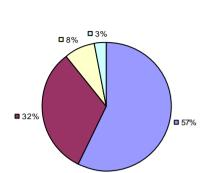


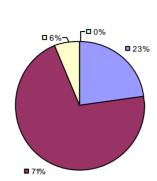
FRANKLIN SQUARE UFSD Education Law 3012-c



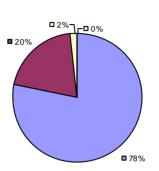


Student Growth

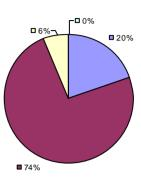




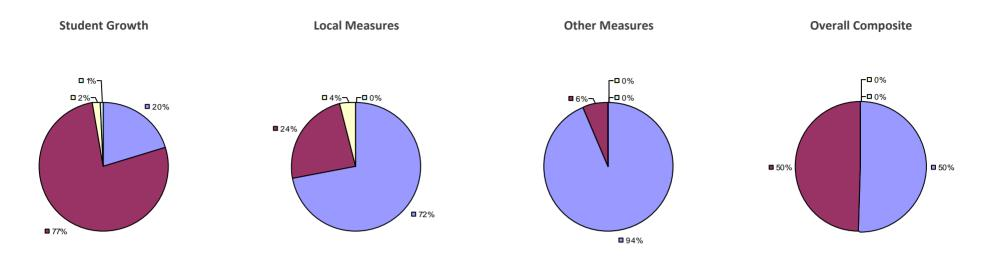
Local Measures



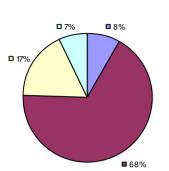
Other Measures



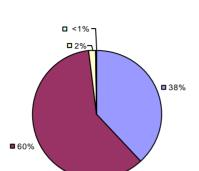
Overall Composite



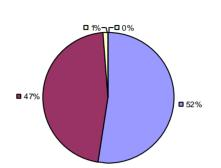
Student Growth



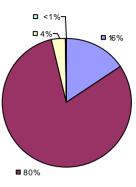
Local Measures



Other Measures

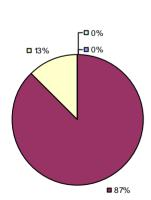


Overall Composite

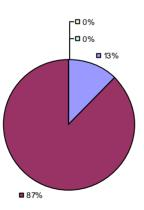


2014-15 PRINCIPAL EVALUATION RESULTS

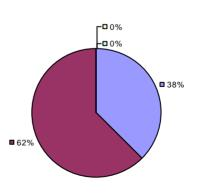
Student Growth



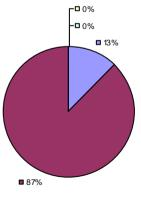
Local Measures



Other Measures

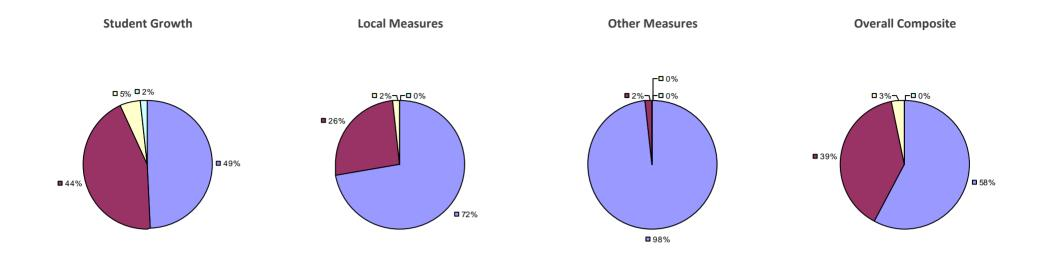


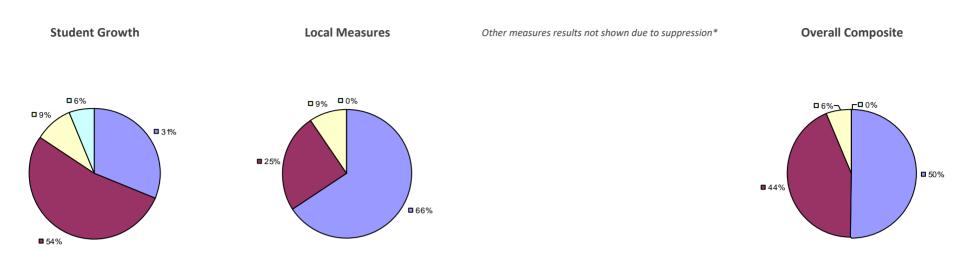
Overall Composite

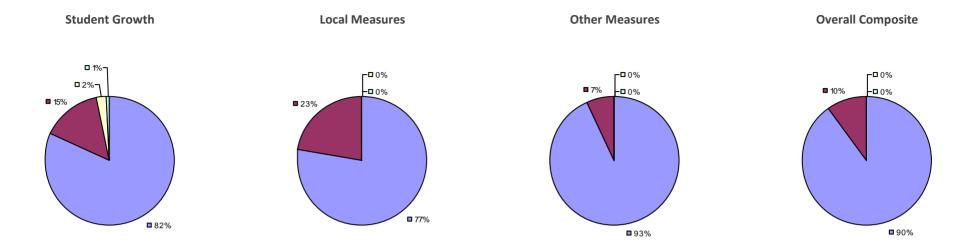


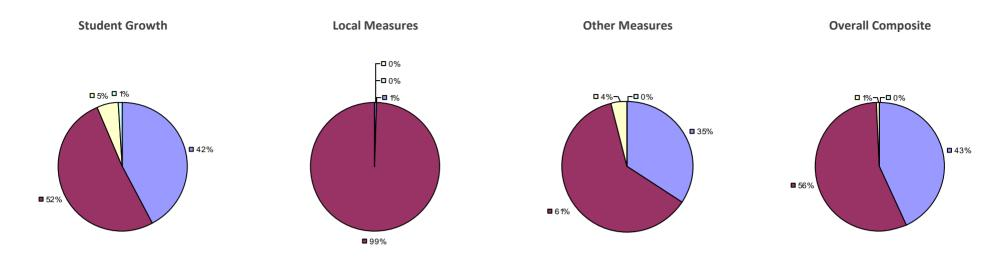
^{*} Data is suppressed if 100% of teachers/principals received the same rating or if the total teachers/principals in an LEA is less than five.

FREWSBURG CSD Education Law 3012-c



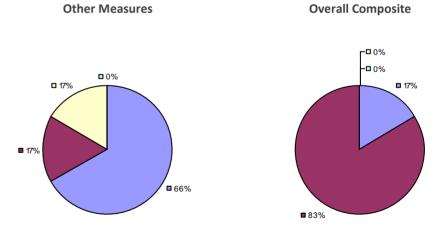




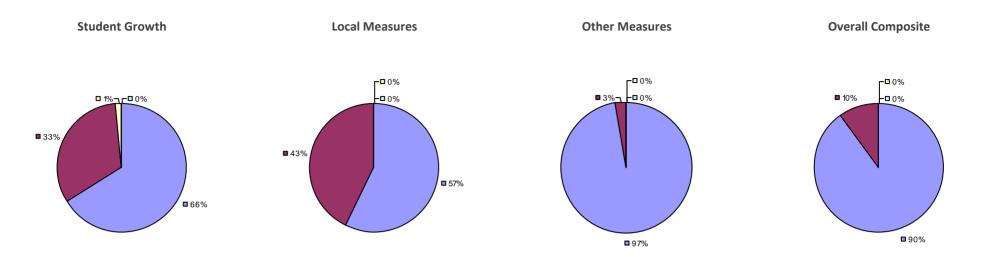


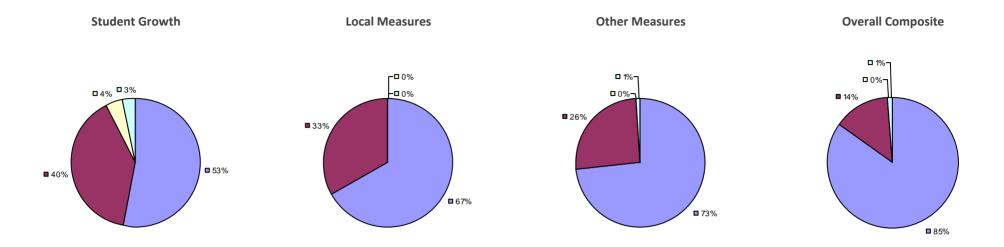
2014-15 PRINCIPAL EVALUATION RESULTS





^{*} Data is suppressed if 100% of teachers/principals received the same rating or if the total teachers/principals in an LEA is less than five.



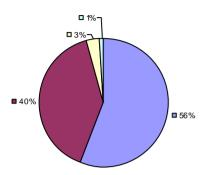


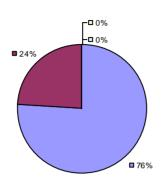
Student Growth

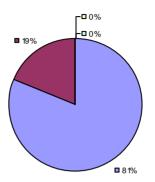


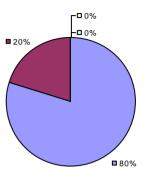
Other Measures

Overall Composite



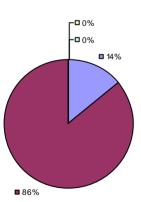




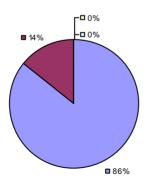


2014-15 PRINCIPAL EVALUATION RESULTS

Student Growth

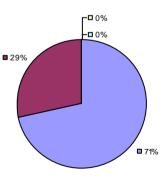






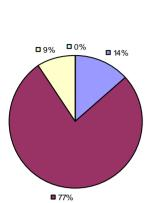
Other measures results not shown due to suppression*

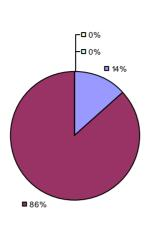
Overall Composite



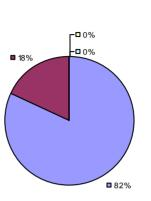
^{*} Data is suppressed if 100% of teachers/principals received the same rating or if the total teachers/principals in an LEA is less than five.

Student Growth

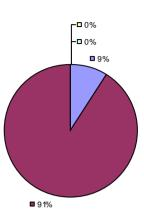




Local Measures



Other Measures



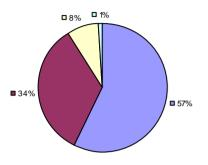
Overall Composite

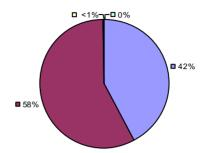
Student Growth

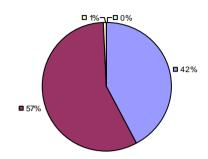
Local measures results not shown due to suppression*

Other Measures

Overall Composite







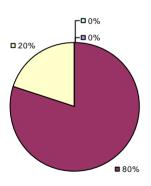
2014-15 PRINCIPAL EVALUATION RESULTS

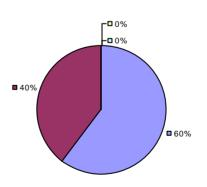
Student Growth

Local measures results not shown due to suppression*

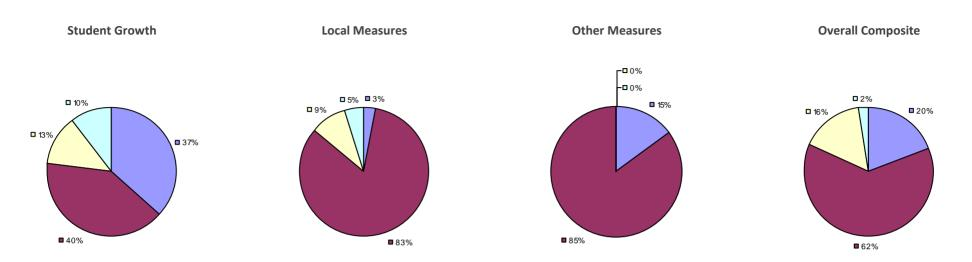
Other Measures

Overall composite not shown due to suppression*





^{*} Data is suppressed if 100% of teachers/principals received the same rating or if the total teachers/principals in an LEA is less than five.

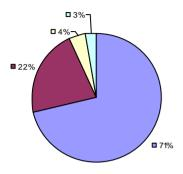


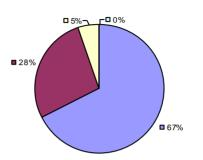


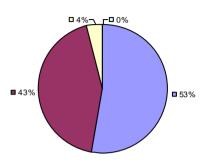
Local measures results not shown due to suppression*

Other Measures

Overall Composite





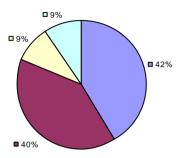


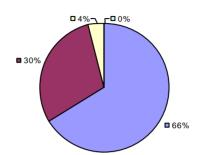
Student Growth

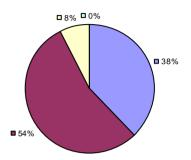
Local measures results not shown due to suppression*

Other Measures

Overall Composite





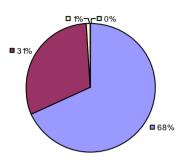


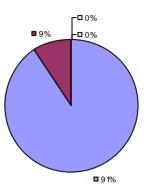
Student Growth

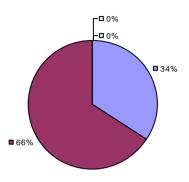
Local measures results not shown due to suppression*

Other Measures

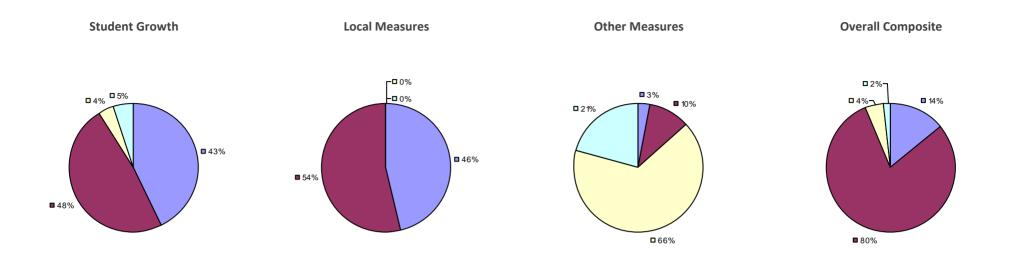
Overall Composite







GENEVA CITY SD Education Law 3012-c

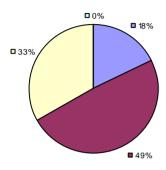


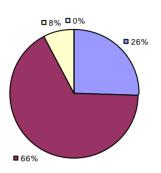
Student Growth

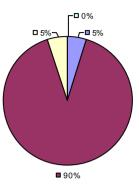
Local measures results not shown due to suppression*

Other Measures

Overall Composite





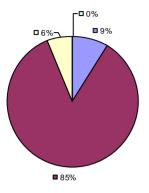


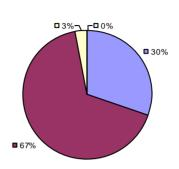
Student Growth

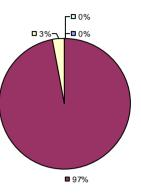
Local measures results not shown due to suppression*

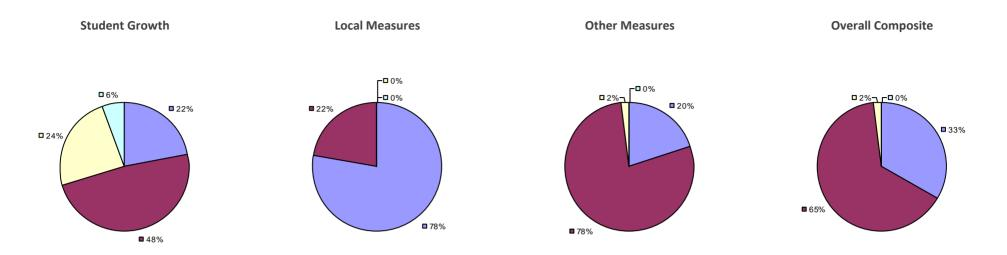
Other Measures

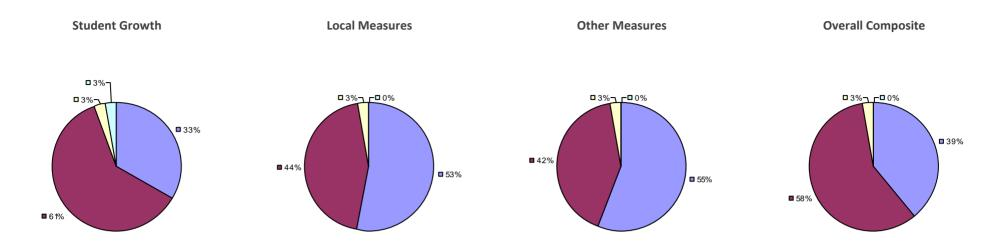
Overall Composite



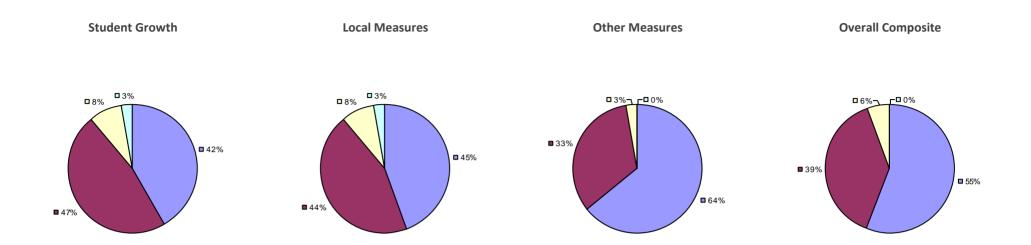


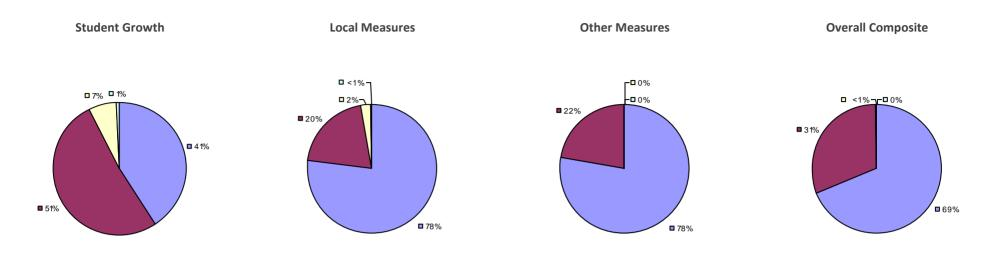




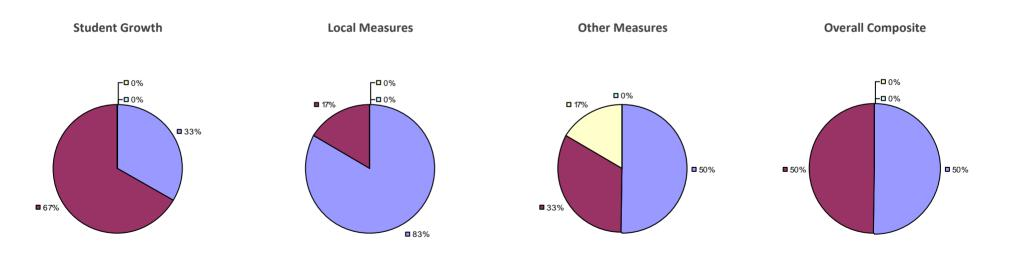


GILBOA-CONESVILLE CSD Education Law 3012-c



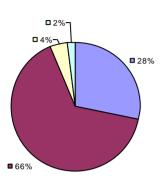


2014-15 PRINCIPAL EVALUATION RESULTS

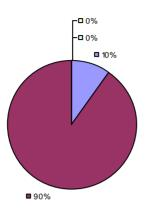


^{*} Data is suppressed if 100% of teachers/principals received the same rating or if the total teachers/principals in an LEA is less than five.

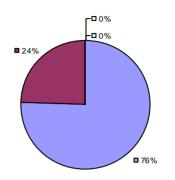
Student Growth



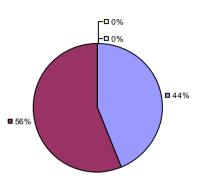
Local Measures



Other Measures



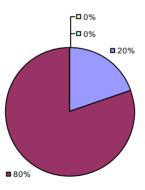
Overall Composite



2014-15 PRINCIPAL EVALUATION RESULTS

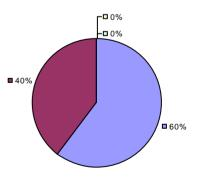
Student growth results not shown due to suppression*





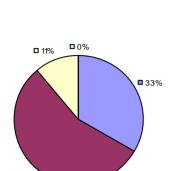
Other measures results not shown due to suppression*

Overall Composite

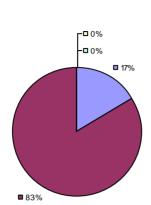


^{*} Data is suppressed if 100% of teachers/principals received the same rating or if the total teachers/principals in an LEA is less than five.

Student Growth



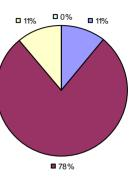
■ 56%

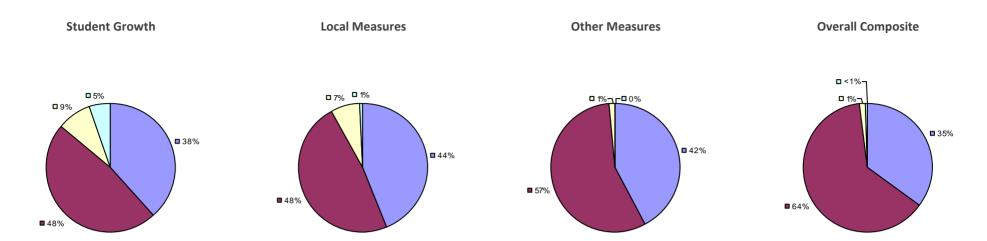


Local Measures

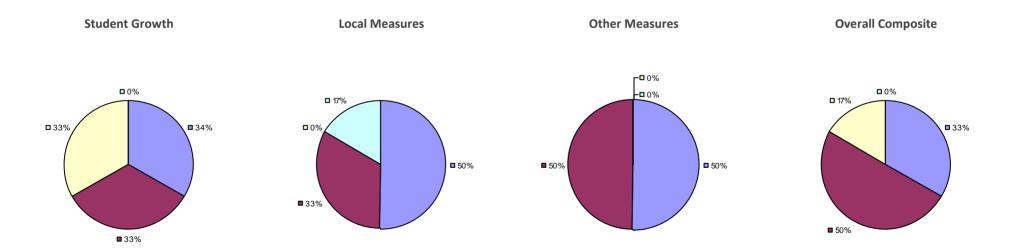
Other measures results not shown due to suppression*



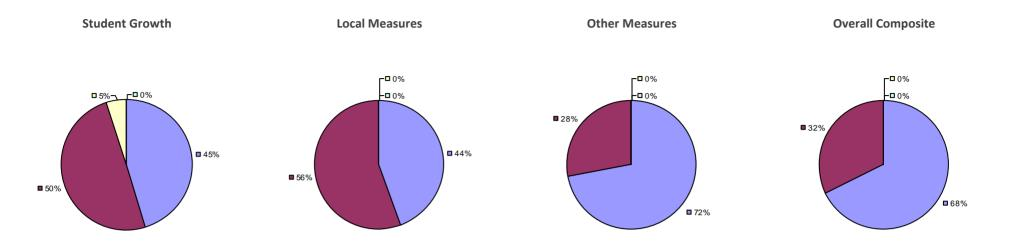


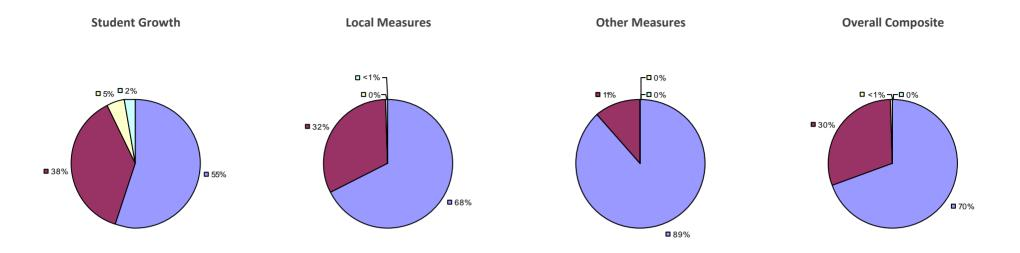


2014-15 PRINCIPAL EVALUATION RESULTS



^{*} Data is suppressed if 100% of teachers/principals received the same rating or if the total teachers/principals in an LEA is less than five.



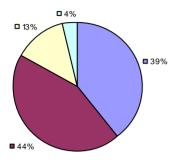


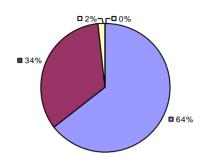


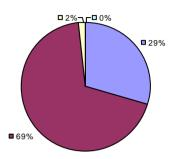
Local measures results not shown due to suppression*

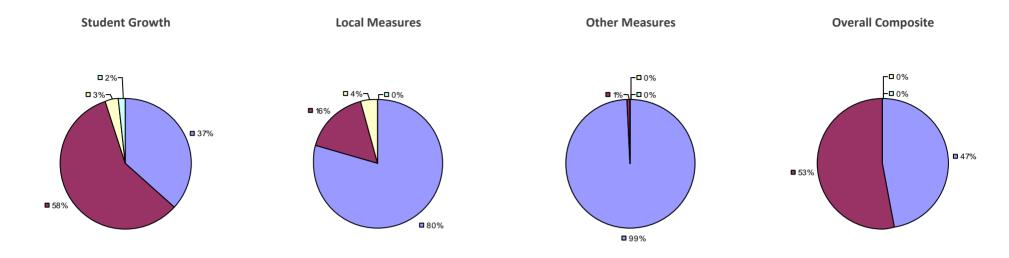
Other Measures

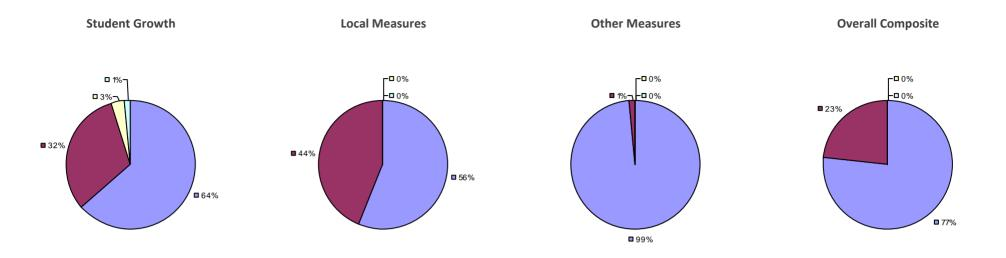
Overall Composite



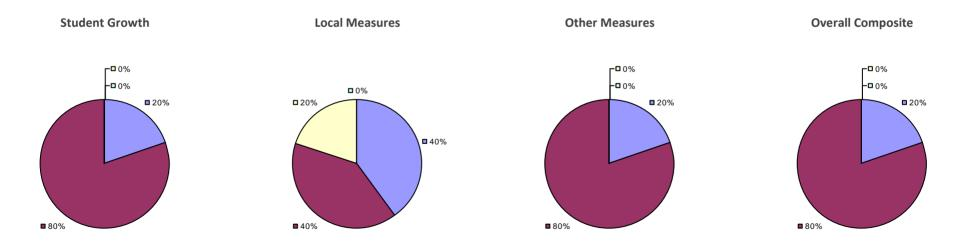








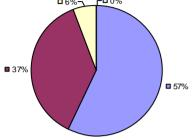
2014-15 PRINCIPAL EVALUATION RESULTS

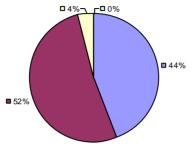


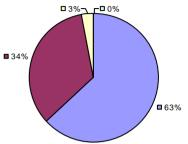
^{*} Data is suppressed if 100% of teachers/principals received the same rating or if the total teachers/principals in an LEA is less than five.

GRANVILLE CSD Education Law 3012-c







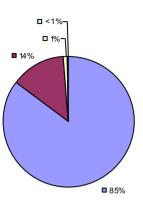


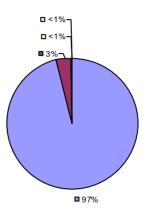
Student Growth

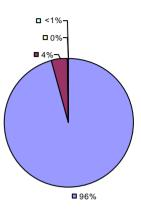
Local measures results not shown due to suppression*

Other Measures

Overall Composite







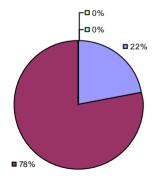
2014-15 PRINCIPAL EVALUATION RESULTS

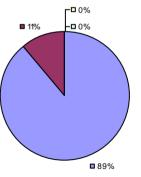
Student Growth

Local measures results not shown due to suppression*

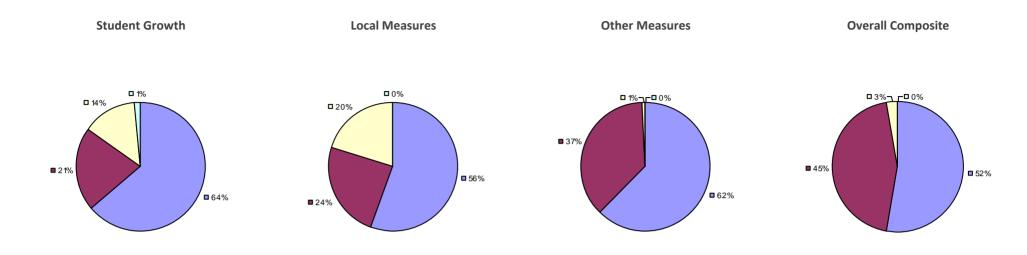
Other measures results not shown due to suppression*

Overall Composite

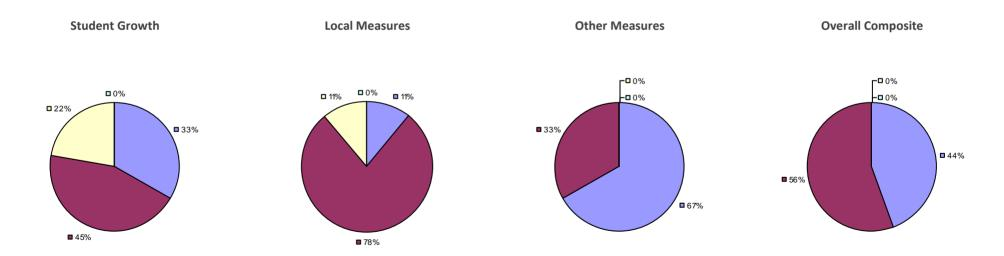




^{*} Data is suppressed if 100% of teachers/principals received the same rating or if the total teachers/principals in an LEA is less than five.

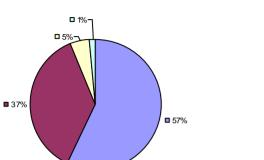


2014-15 PRINCIPAL EVALUATION RESULTS

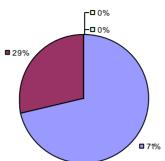


^{*} Data is suppressed if 100% of teachers/principals received the same rating or if the total teachers/principals in an LEA is less than five.

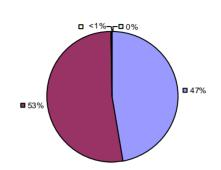
Student Growth



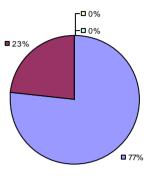
Local Measures



Other Measures

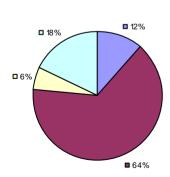


Overall Composite

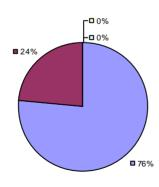


2014-15 PRINCIPAL EVALUATION RESULTS

Student Growth

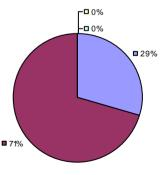


Local Measures

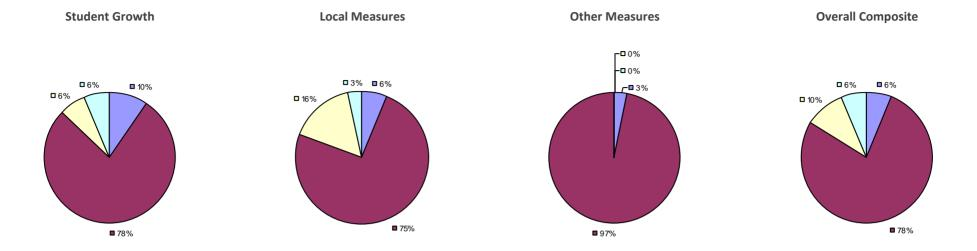


Other measures results not shown due to suppression*

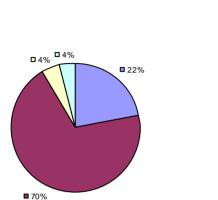


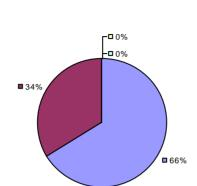


^{*} Data is suppressed if 100% of teachers/principals received the same rating or if the total teachers/principals in an LEA is less than five.

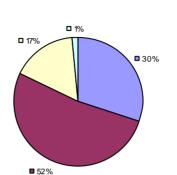


Student Growth

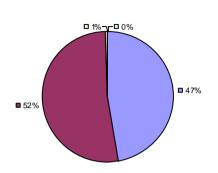




Local Measures

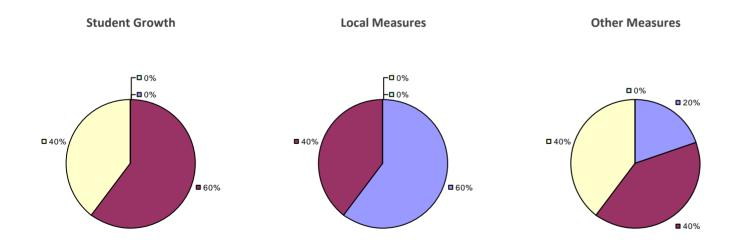


Other Measures



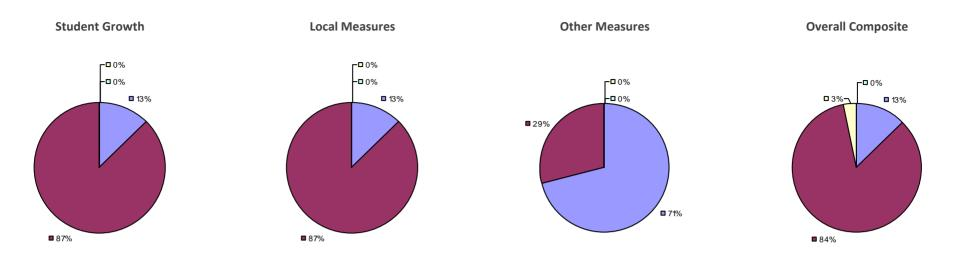
Overall Composite

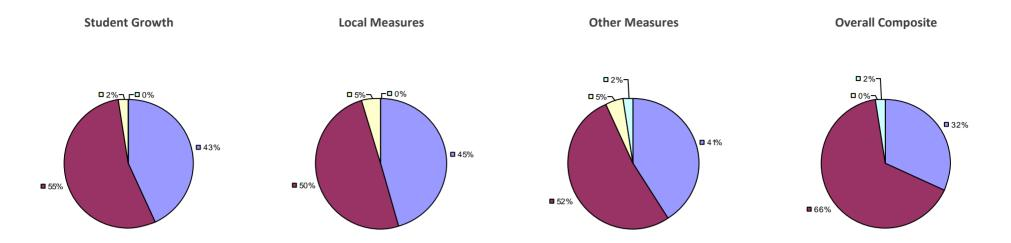
2014-15 PRINCIPAL EVALUATION RESULTS

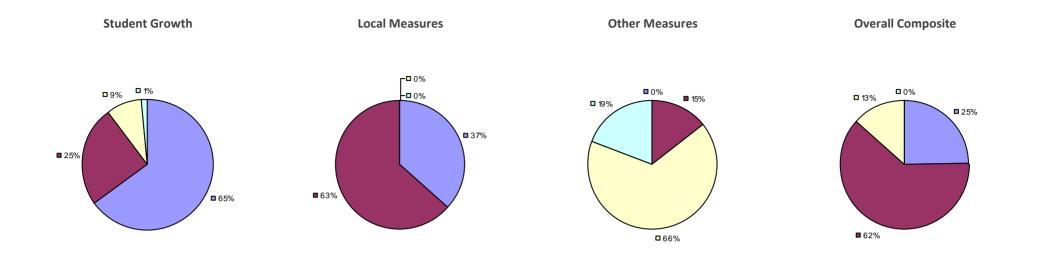


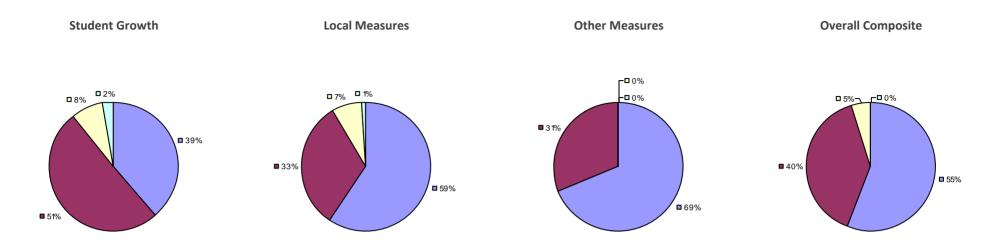
Overall composite not shown due to suppression*

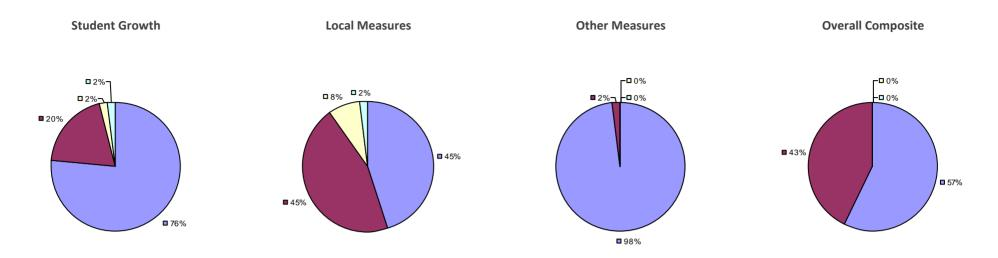
^{*} Data is suppressed if 100% of teachers/principals received the same rating or if the total teachers/principals in an LEA is less than five.



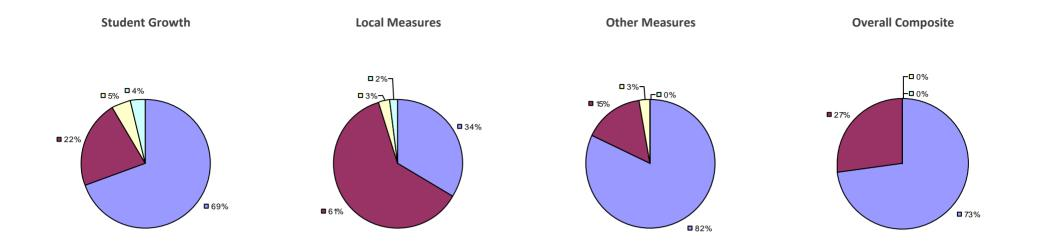




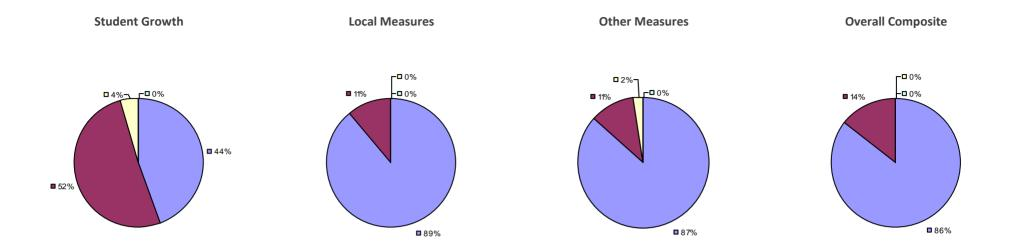




GREENVILLE CSD Education Law 3012-c



GREENWICH CSD Education Law 3012-c



GREENWOOD LAKE UFSD Education Law 3012-c

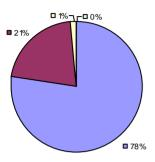


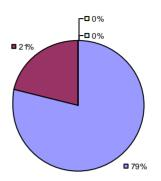
Student Growth

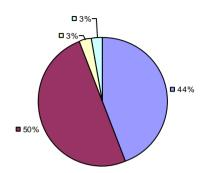
Local measures results not shown due to suppression*

Other Measures

Overall Composite

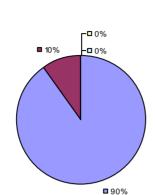




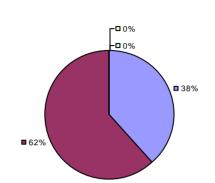


Student Growth

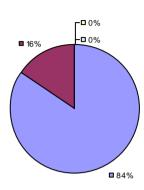
□ 19% □ 3% □ 52%



Local Measures



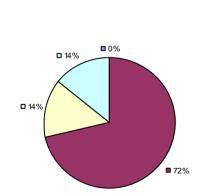
Other Measures

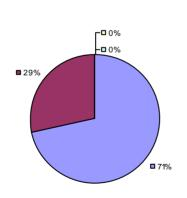


Overall Composite

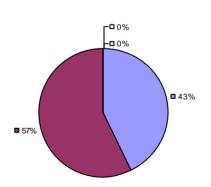
2014-15 PRINCIPAL EVALUATION RESULTS

Student Growth

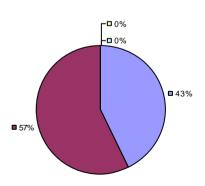




Local Measures

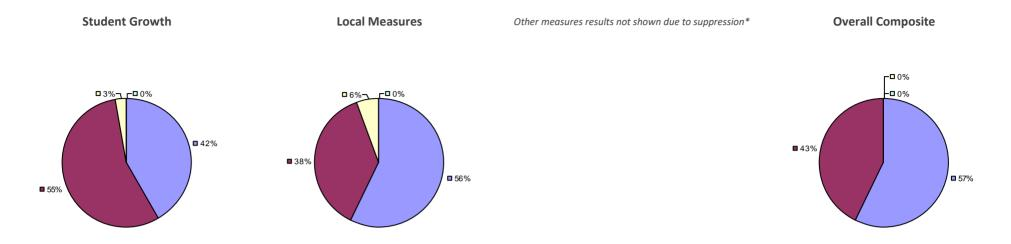


Other Measures

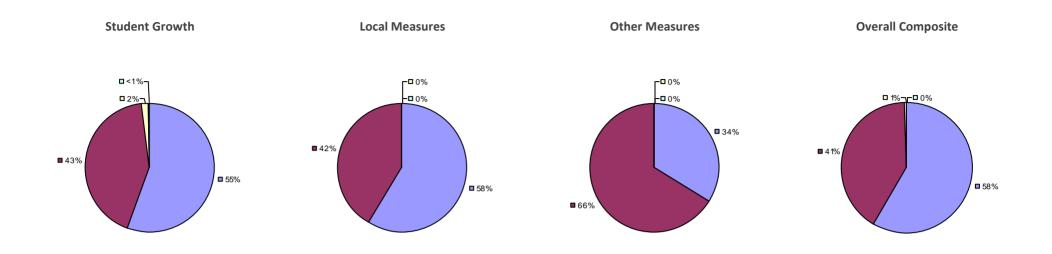


Overall Composite

^{*} Data is suppressed if 100% of teachers/principals received the same rating or if the total teachers/principals in an LEA is less than five.

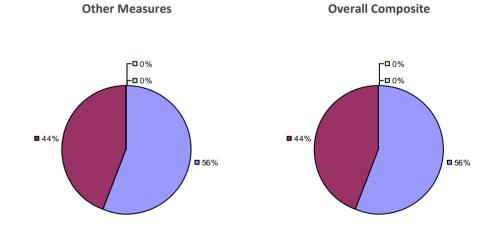


HALF HOLLOW HILLS CSD Education Law 3012-c



2014-15 PRINCIPAL EVALUATION RESULTS

Student growth results not shown due to suppression* Local measures results not shown due to suppression*



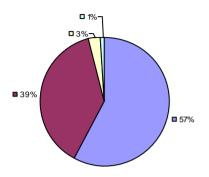
^{*} Data is suppressed if 100% of teachers/principals received the same rating or if the total teachers/principals in an LEA is less than five.

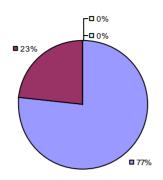
Student Growth

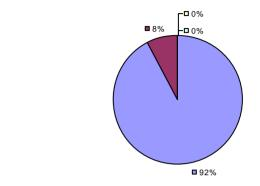


Other measures results not shown due to suppression*

Overall Composite





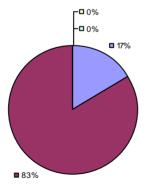


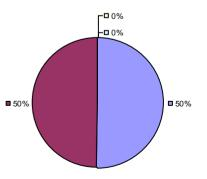
2014-15 PRINCIPAL EVALUATION RESULTS

Student growth results not shown due to suppression*



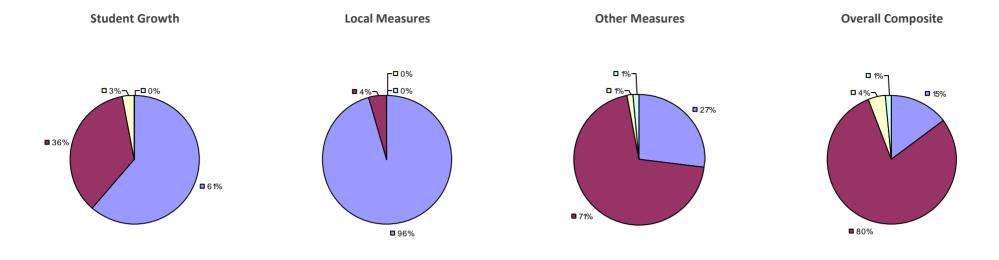
Other measures results not shown due to suppression*



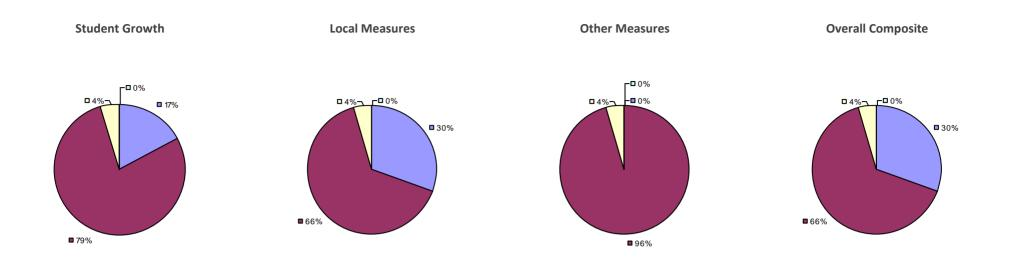


^{*} Data is suppressed if 100% of teachers/principals received the same rating or if the total teachers/principals in an LEA is less than five.

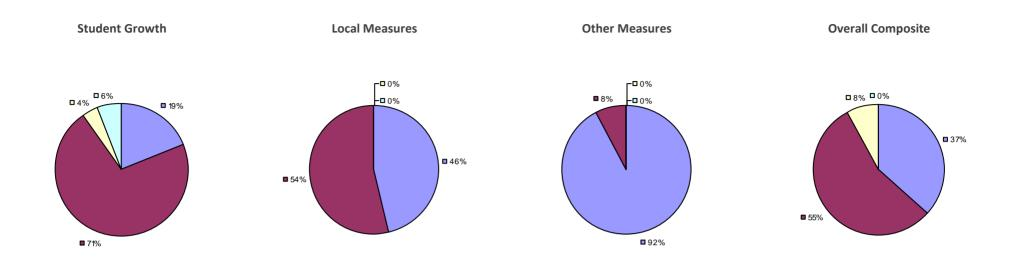




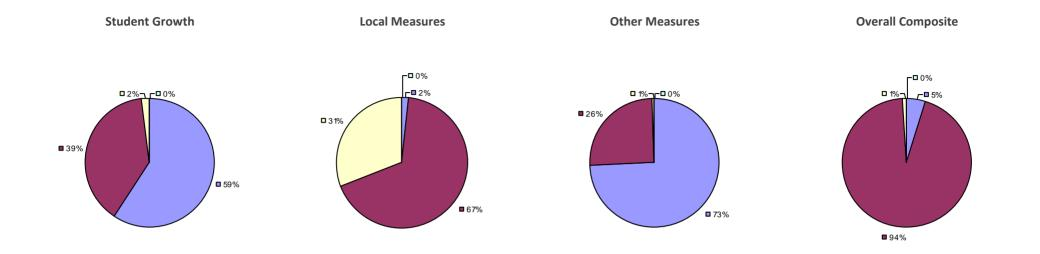
HAMMOND CSD Education Law 3012-c



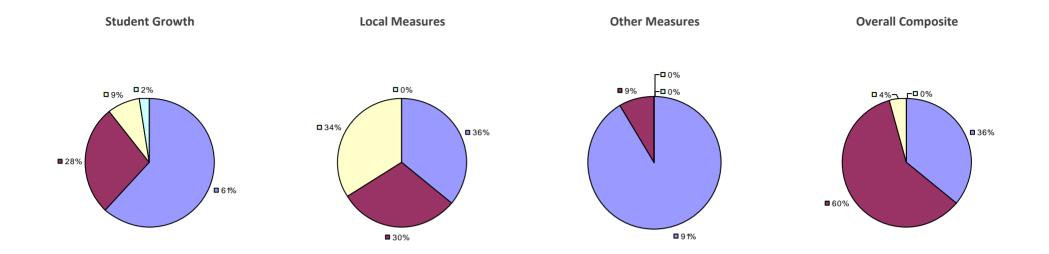
HAMMONDSPORT CSD Education Law 3012-c



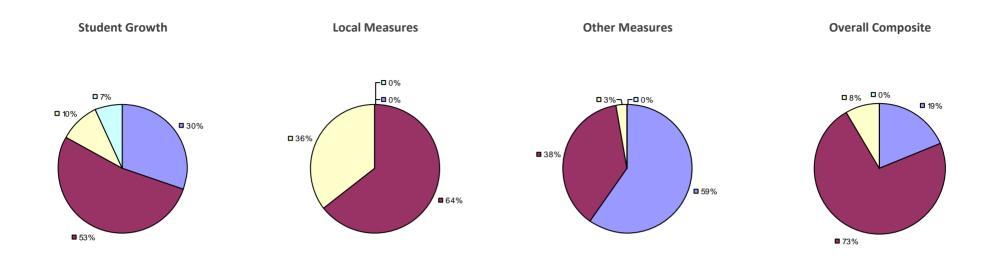
HAMPTON BAYS UFSD Education Law 3012-c



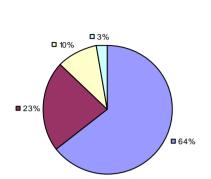
HANCOCK CSD Education Law 3012-c

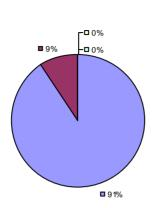


HANNIBAL CSD Education Law 3012-c

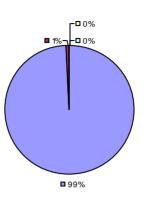


Student Growth

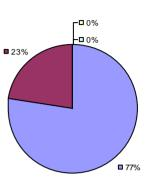




Local Measures

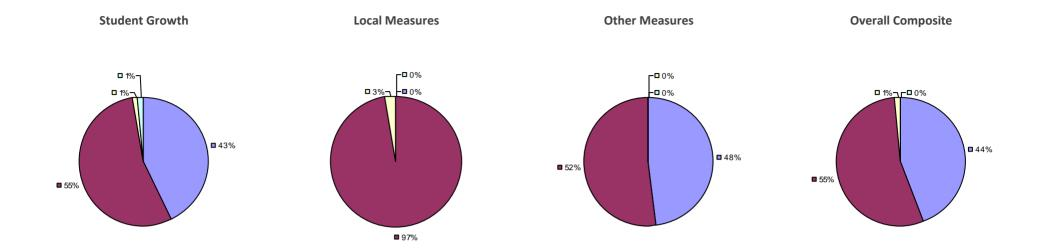


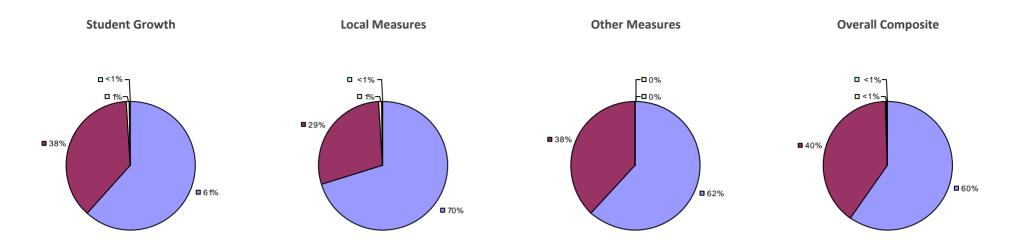
Other Measures



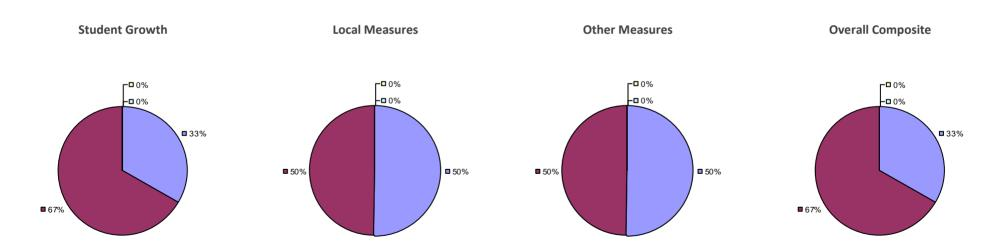
Overall Composite

HARPURSVILLE CSD Education Law 3012-c





2014-15 PRINCIPAL EVALUATION RESULTS



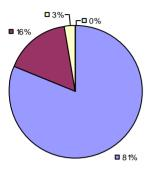
^{*} Data is suppressed if 100% of teachers/principals received the same rating or if the total teachers/principals in an LEA is less than five.

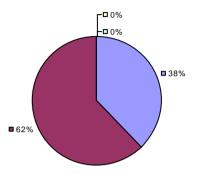
Student Growth

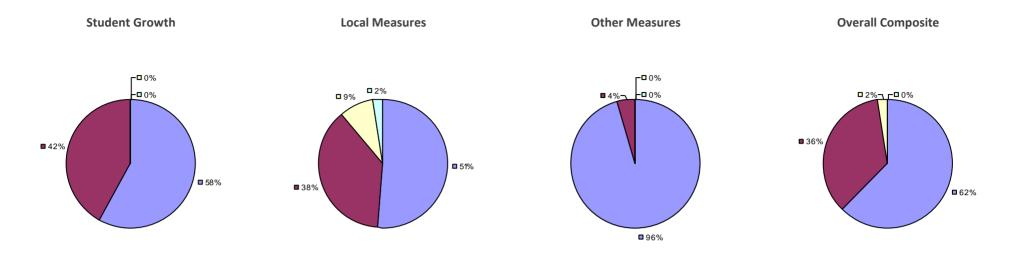
Local measures results not shown due to suppression*

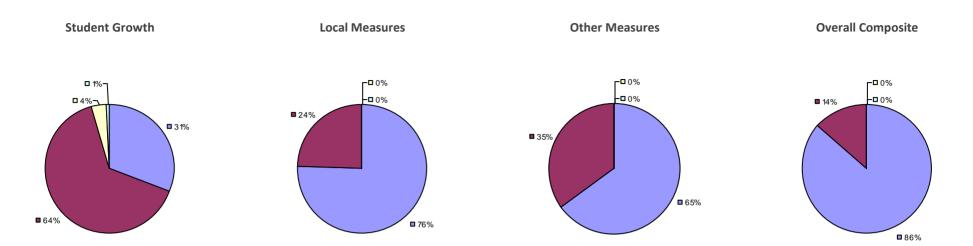
Other measures results not shown due to suppression*

Overall Composite

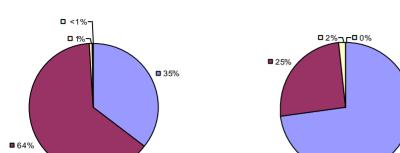




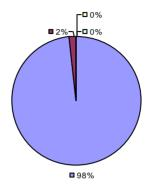




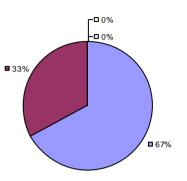
Student Growth



Other Measures



Overall Composite

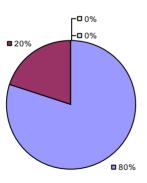


2014-15 PRINCIPAL EVALUATION RESULTS

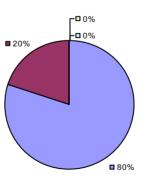
Student growth results not shown due to suppression*



Local Measures



Other Measures



Overall composite not shown due to suppression*

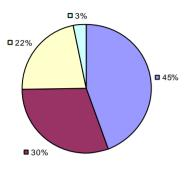
^{*} Data is suppressed if 100% of teachers/principals received the same rating or if the total teachers/principals in an LEA is less than five.

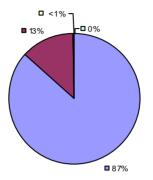
Student Growth

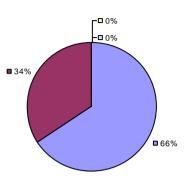
Local measures results not shown due to suppression*

Other Measures

Overall Composite

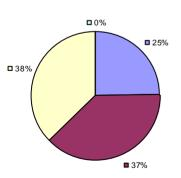




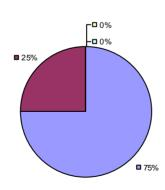


2014-15 PRINCIPAL EVALUATION RESULTS

Student Growth

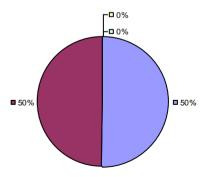


Local Measures

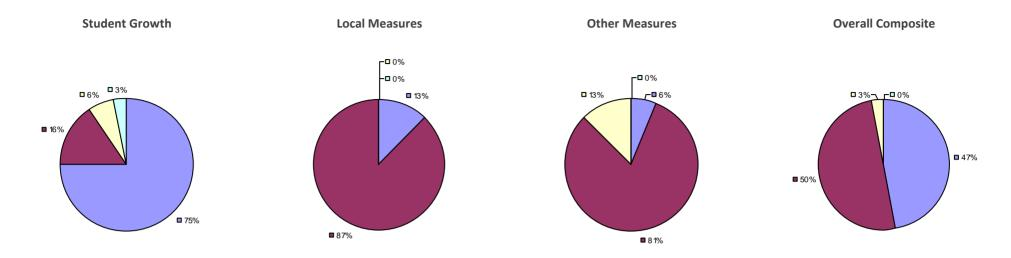


Other measures results not shown due to suppression*

Overall Composite



^{*} Data is suppressed if 100% of teachers/principals received the same rating or if the total teachers/principals in an LEA is less than five.

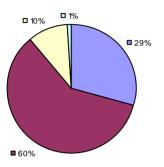


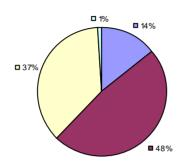
Student Growth

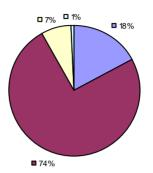
Local Measures

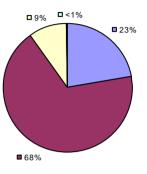
Other Measures

Overall Composite









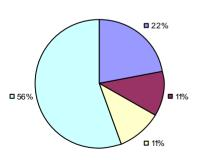
2014-15 PRINCIPAL EVALUATION RESULTS

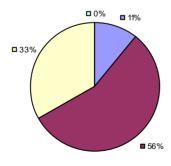
Student Growth

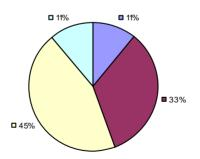


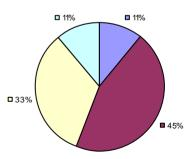
Other Measures

Overall Composite









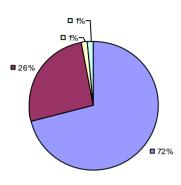
^{*} Data is suppressed if 100% of teachers/principals received the same rating or if the total teachers/principals in an LEA is less than five.

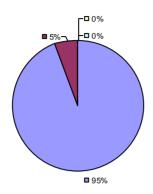
Student Growth

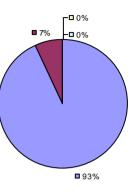


Other measures results not shown due to suppression*

Overall Composite





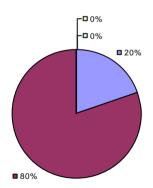



2014-15 PRINCIPAL EVALUATION RESULTS

Student Growth

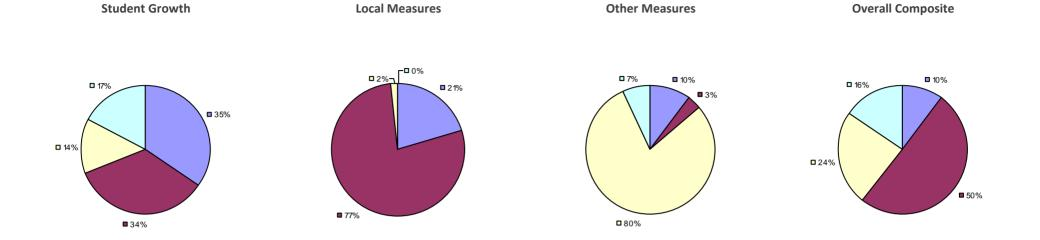
Local measures results not shown due to suppression* Other measures results not shown due to suppression*

Overall composite not shown due to suppression*





^{*} Data is suppressed if 100% of teachers/principals received the same rating or if the total teachers/principals in an LEA is less than five.

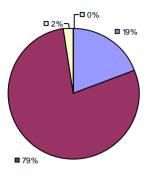


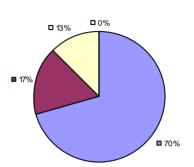
Student Growth

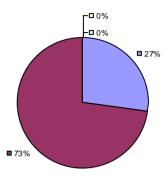
Local measures results not shown due to suppression*

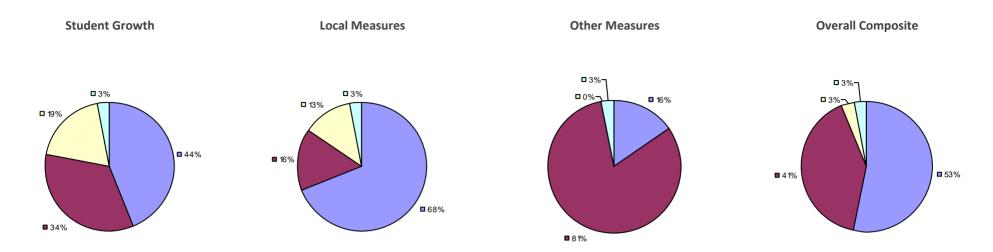
Other Measures

Overall Composite







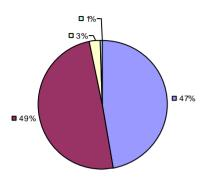


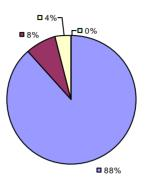
Student Growth

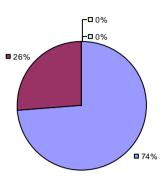
Local measures results not shown due to suppression*

Other Measures

Overall Composite







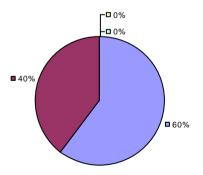
2014-15 PRINCIPAL EVALUATION RESULTS

Student growth results not shown due to suppression*

Local measures results not shown due to suppression*

Other measures results not shown due to suppression*

Overall Composite

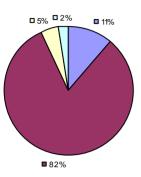


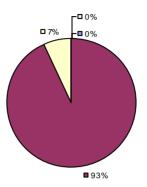
Student Growth

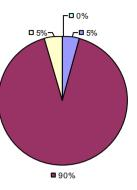
Local measures results not shown due to suppression*

Other Measures

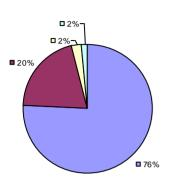
Overall Composite



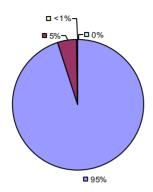




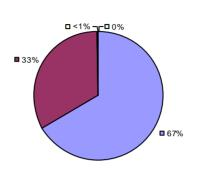
Student Growth



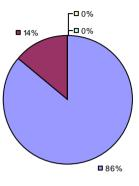
Local Measures



Other Measures

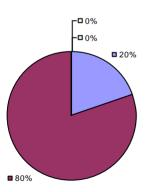


Overall Composite



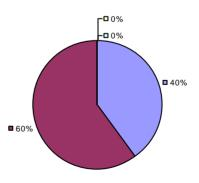
2014-15 PRINCIPAL EVALUATION RESULTS

Student Growth

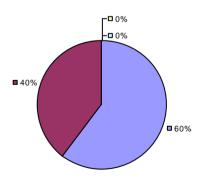


Local measures results not shown due to suppression*







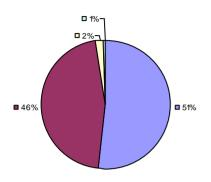


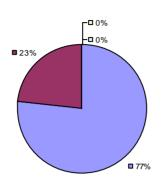
^{*} Data is suppressed if 100% of teachers/principals received the same rating or if the total teachers/principals in an LEA is less than five.

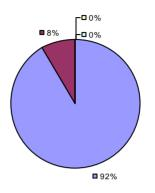
Student Growth Local Measures

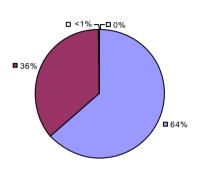


Overall Composite









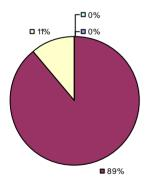
2014-15 PRINCIPAL EVALUATION RESULTS

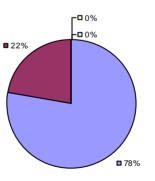
Student Growth

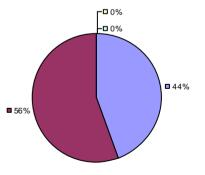
Local measures results not shown due to suppression*

Other Measures

Overall Composite

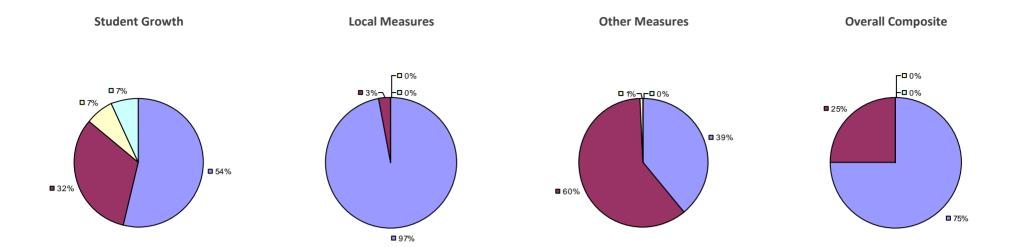


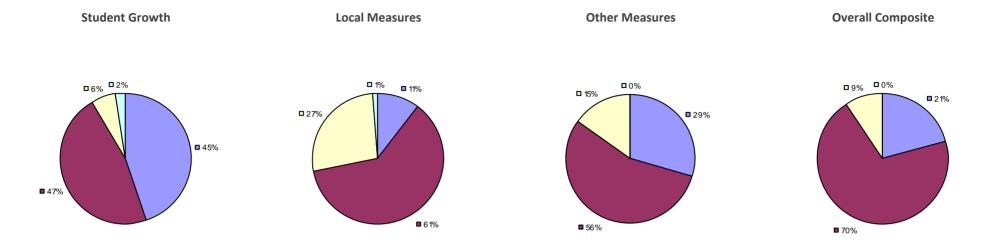




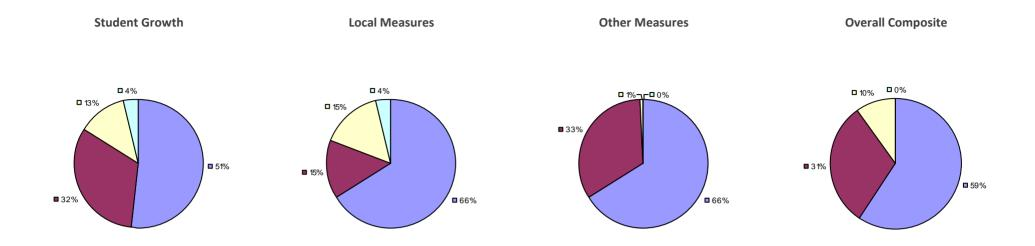
^{*} Data is suppressed if 100% of teachers/principals received the same rating or if the total teachers/principals in an LEA is less than five.

HIGHLAND CSD Education Law 3012-c

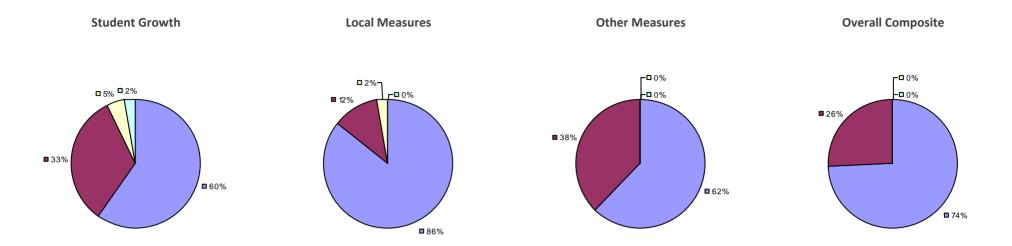




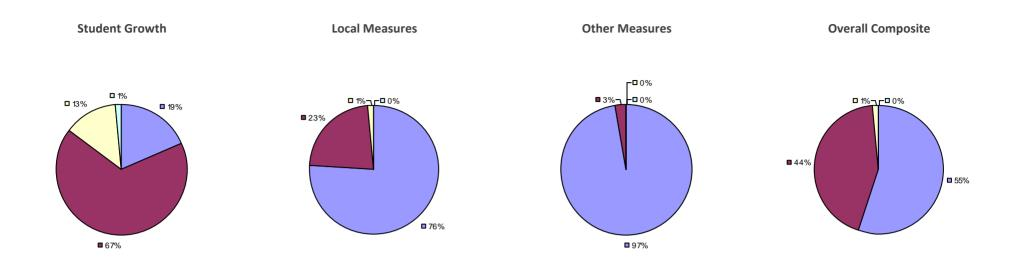
HILTON CSD Education Law 3012-c

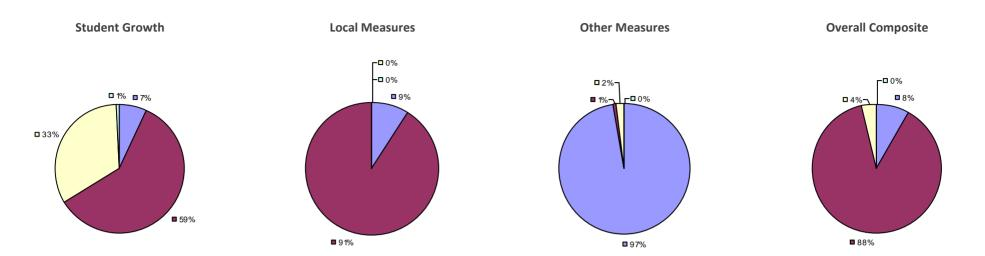


2014-15 PRINCIPAL EVALUATION RESULTS NOT SUBMITTED



HOLLAND CSD Education Law 3012-c



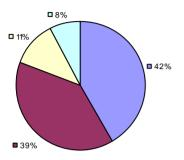


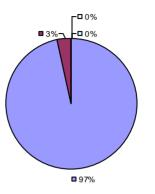
Student Growth

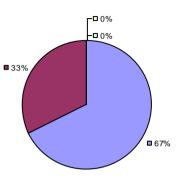
Local measures results not shown due to suppression*

Other Measures

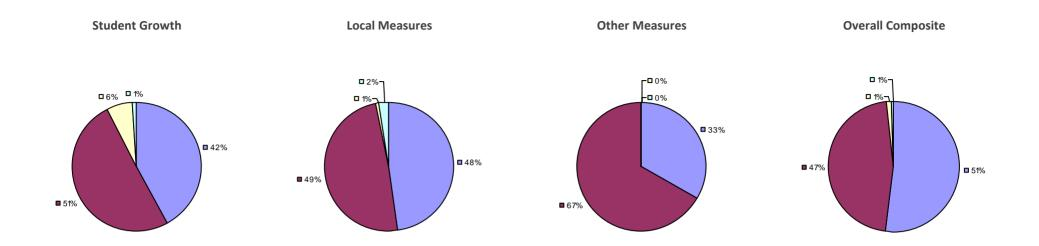
Overall Composite



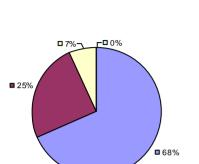




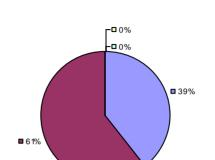
HOMER CSD Education Law 3012-c



Student Growth

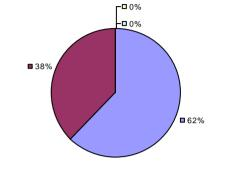


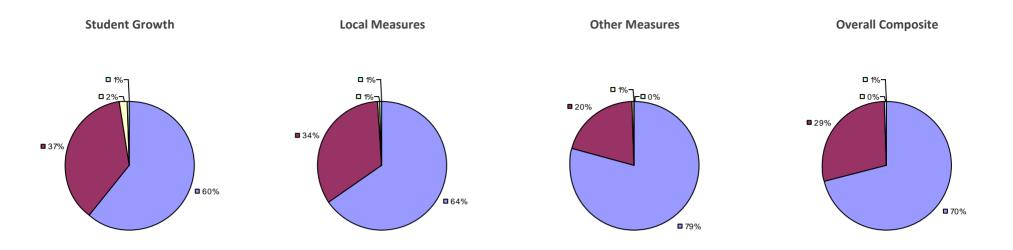
Local measures results not shown due to suppression*

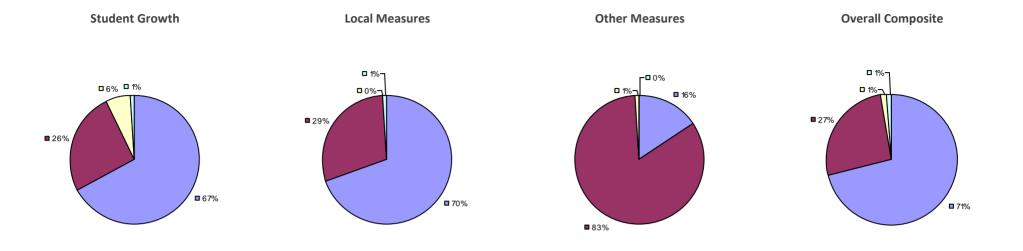


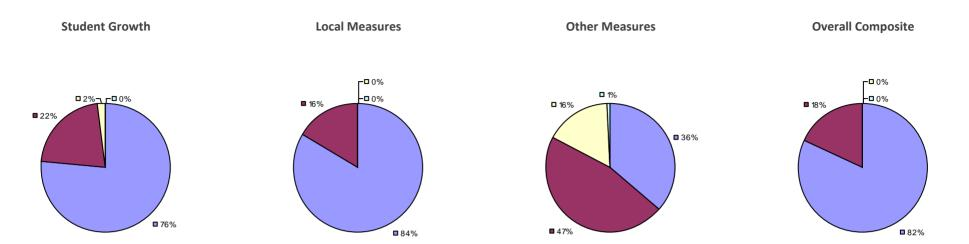
Other Measures

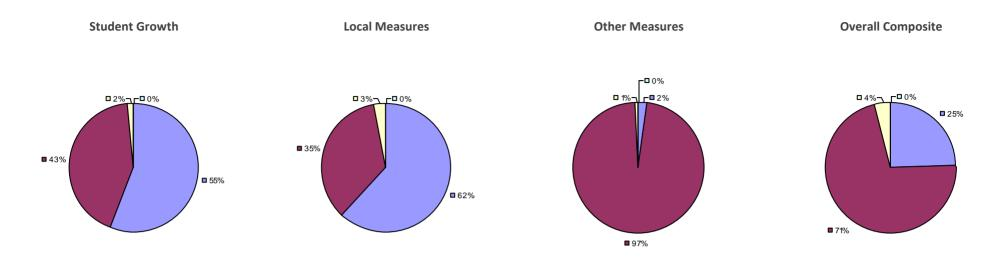
Overall Composite



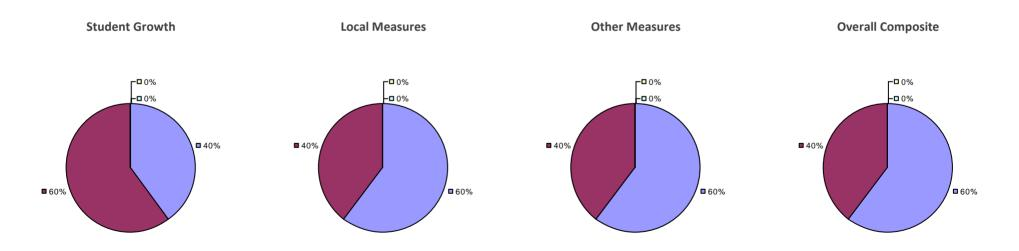




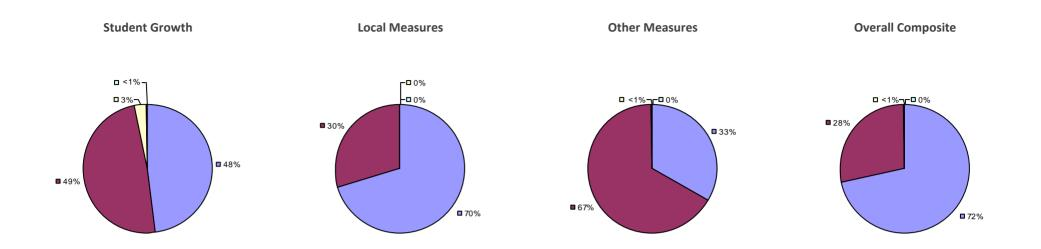




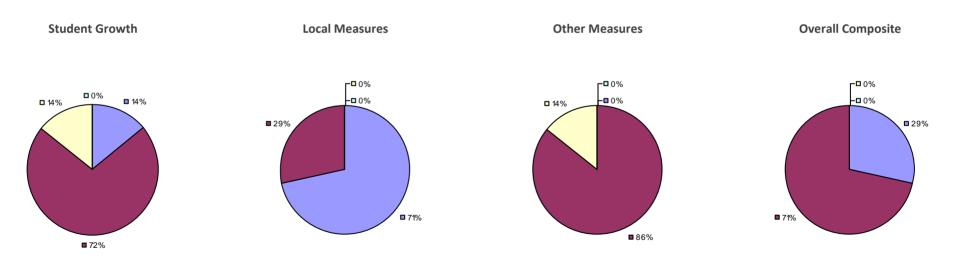
2014-15 PRINCIPAL EVALUATION RESULTS



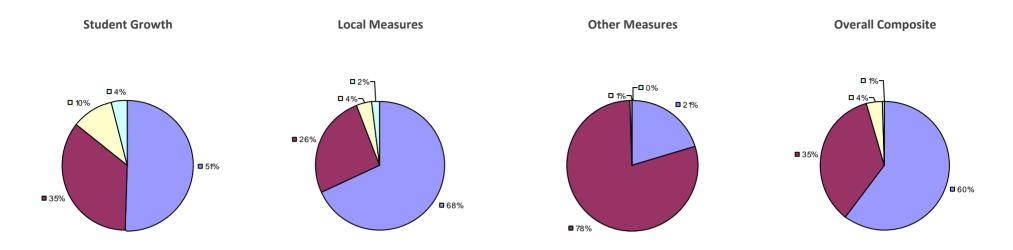
^{*} Data is suppressed if 100% of teachers/principals received the same rating or if the total teachers/principals in an LEA is less than five.



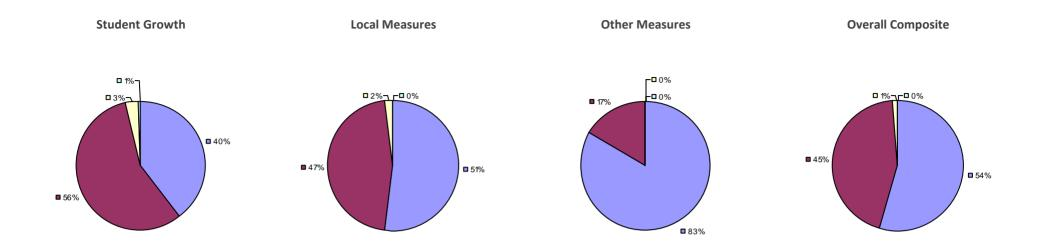
2014-15 PRINCIPAL EVALUATION RESULTS

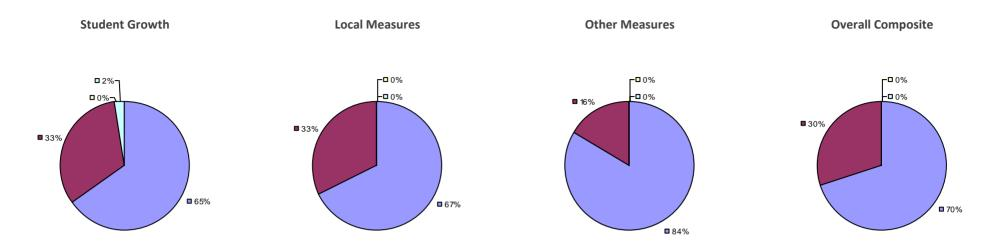


^{*} Data is suppressed if 100% of teachers/principals received the same rating or if the total teachers/principals in an LEA is less than five.



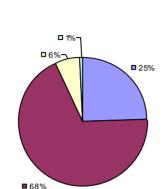
HUDSON FALLS CSD Education Law 3012-c



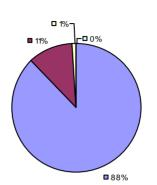


Student Growth

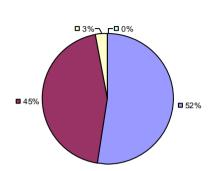
□ 7% □ 2% □ 47%



Local Measures



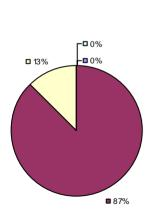
Other Measures

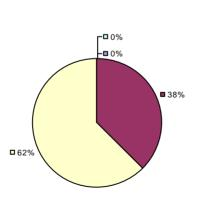


Overall Composite

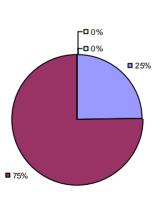
2014-15 PRINCIPAL EVALUATION RESULTS

Student Growth

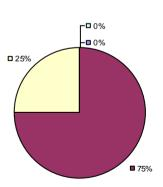




Local Measures



Other Measures



Overall Composite

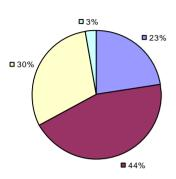
^{*} Data is suppressed if 100% of teachers/principals received the same rating or if the total teachers/principals in an LEA is less than five.

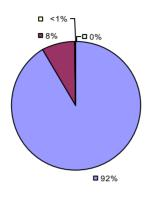


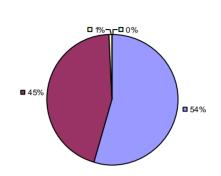
Local Measures

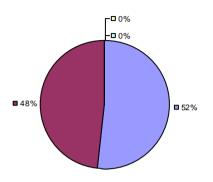
Other Measures

Overall Composite









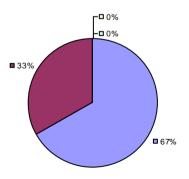
2014-15 PRINCIPAL EVALUATION RESULTS

Student growth results not shown due to suppression*

Local measures results not shown due to suppression*

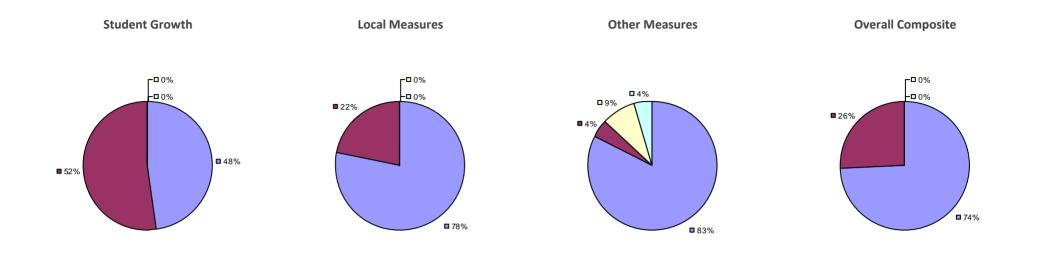
Other measures results not shown due to suppression*

Overall Composite



^{*} Data is suppressed if 100% of teachers/principals received the same rating or if the total teachers/principals in an LEA is less than five.

INDIAN LAKE CSD Education Law 3012-c



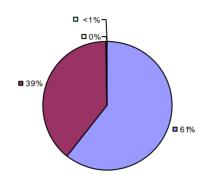
Student Growth

25%

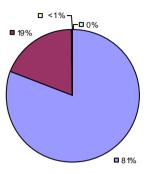


Local Measures

Other Measures



Overall Composite



2014-15 PRINCIPAL EVALUATION RESULTS

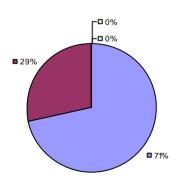
■ 69%

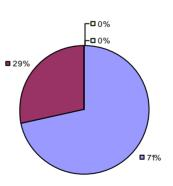
Student Growth

Local measures results not shown due to suppression*

Other Measures

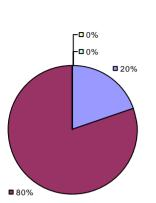
Overall composite not shown due to suppression*



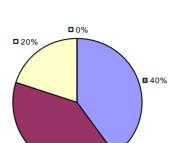


^{*} Data is suppressed if 100% of teachers/principals received the same rating or if the total teachers/principals in an LEA is less than five.

Student Growth



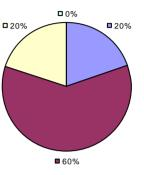
Local measures results not shown due to suppression*



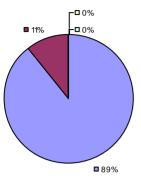
40%

Other Measures

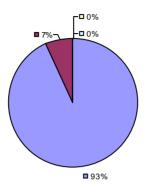
Overall Composite



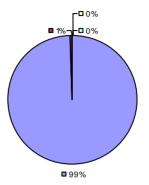
Student Growth



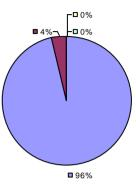
Local Measures



Other Measures



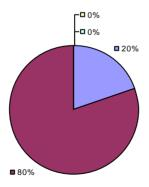
Overall Composite



2014-15 PRINCIPAL EVALUATION RESULTS

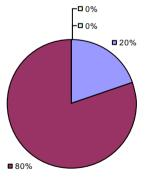
Student growth results not shown due to suppression*



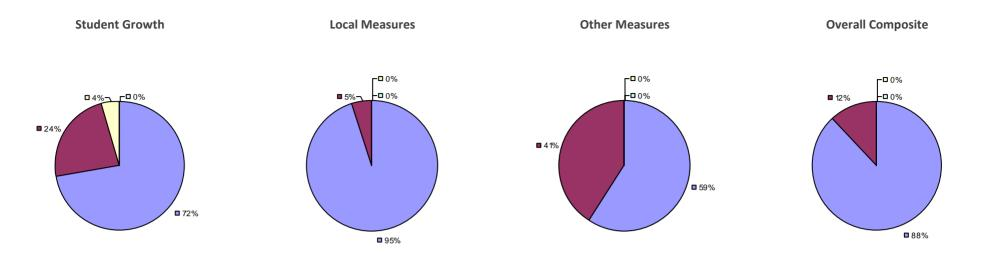


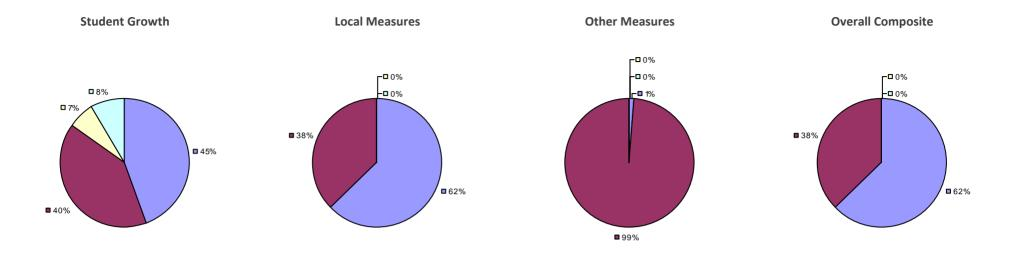
Other measures results not shown due to suppression*

Overall Composite

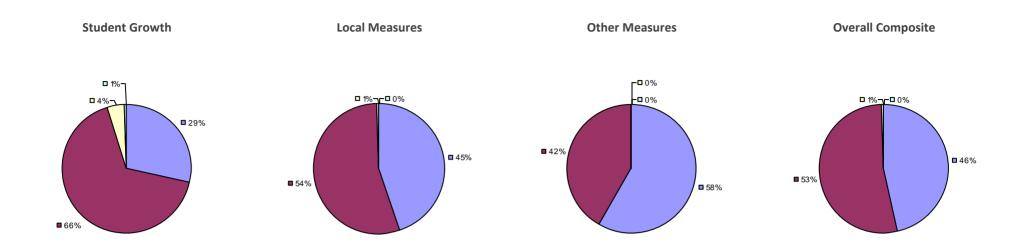


^{*} Data is suppressed if 100% of teachers/principals received the same rating or if the total teachers/principals in an LEA is less than five.



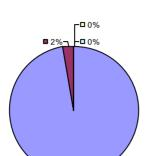


ISLAND TREES UFSD Education Law 3012-c



Student Growth

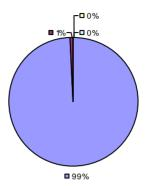
□ <1%-**y-□**0%



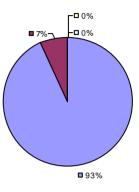
■ 98%

Local Measures

Other Measures



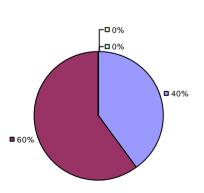
Overall Composite



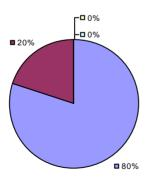
2014-15 PRINCIPAL EVALUATION RESULTS

Student Growth

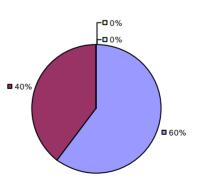
75%



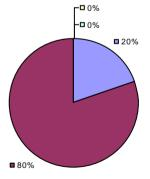
Local Measures



Other Measures



Overall Composite



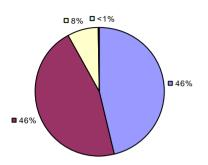
^{*} Data is suppressed if 100% of teachers/principals received the same rating or if the total teachers/principals in an LEA is less than five.

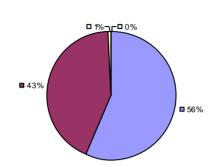
Student Growth

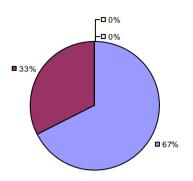
Local measures results not shown due to suppression*

Other Measures

Overall Composite



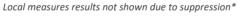




2014-15 PRINCIPAL EVALUATION RESULTS

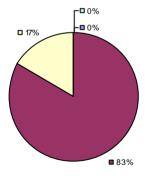
Student Growth

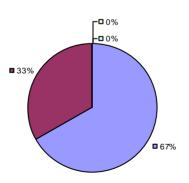


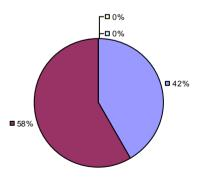


Other Measures

Overall Composite

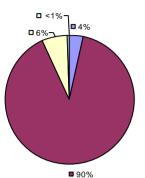




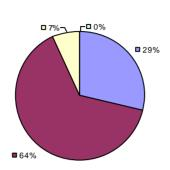


^{*} Data is suppressed if 100% of teachers/principals received the same rating or if the total teachers/principals in an LEA is less than five.

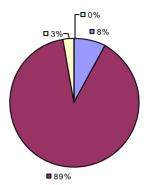
Student Growth



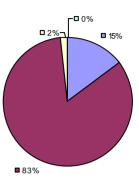
Local Measures



Other Measures

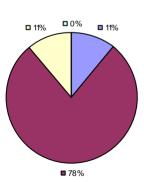


Overall Composite

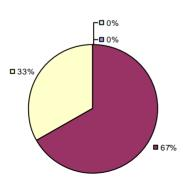


2014-15 PRINCIPAL EVALUATION RESULTS

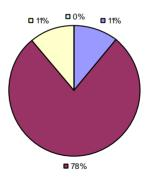
Student Growth



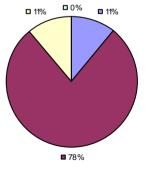
Local Measures



Other Measures



Overall Composite



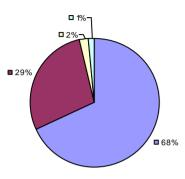
^{*} Data is suppressed if 100% of teachers/principals received the same rating or if the total teachers/principals in an LEA is less than five.

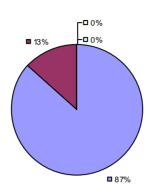
Student Growth

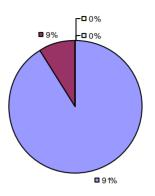
Local Measures

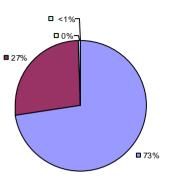
Other Measures

Overall Composite









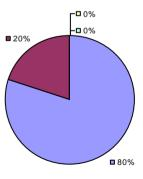
2014-15 PRINCIPAL EVALUATION RESULTS

Student growth results not shown due to suppression*

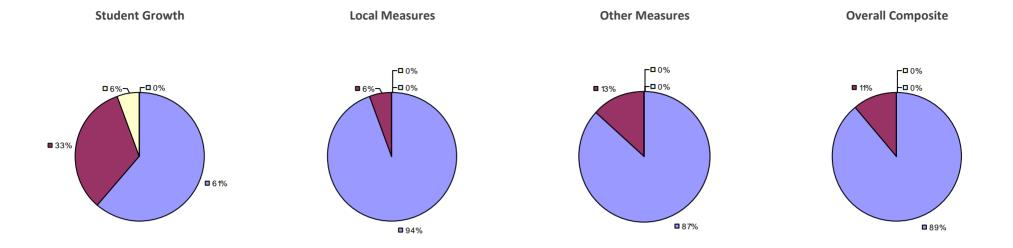
Local measures results not shown due to suppression*

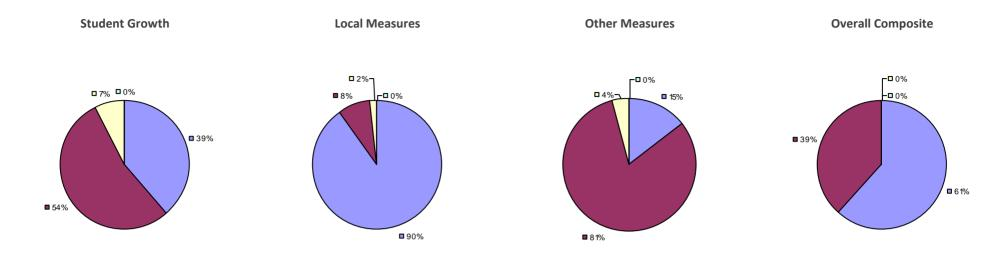
Other measures results not shown due to suppression*

Overall Composite



^{*} Data is suppressed if 100% of teachers/principals received the same rating or if the total teachers/principals in an LEA is less than five.



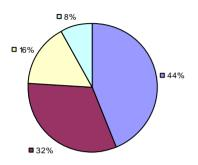


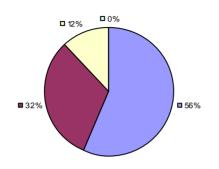
Student Growth

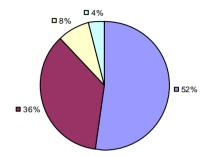
Local Measures

Other measures results not shown due to suppression*

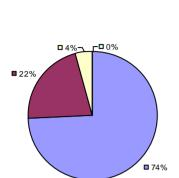
Overall Composite

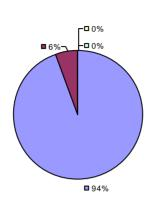




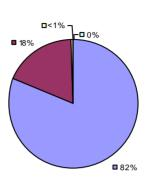


Student Growth

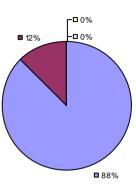




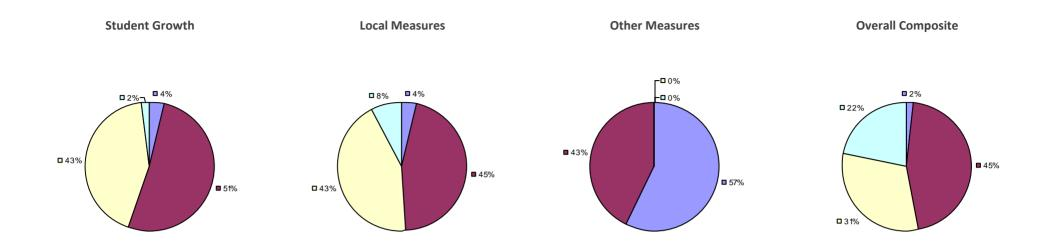
Local Measures



Other Measures



Overall Composite



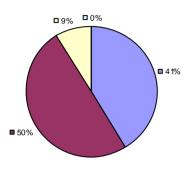
2014-15 PRINCIPAL EVALUATION RESULTS NOT SUBMITTED

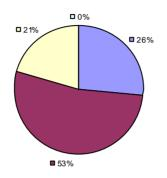


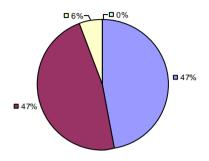
Local Measures

Other measures results not shown due to suppression*

Overall Composite







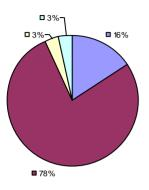
JOHNSON CITY CSD Education Law 3012-c

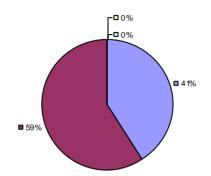


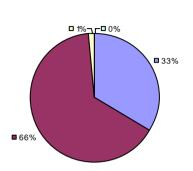
Local measures results not shown due to suppression*

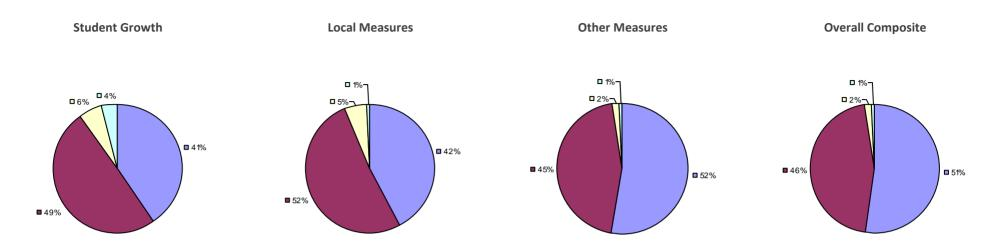
Other Measures

Overall Composite

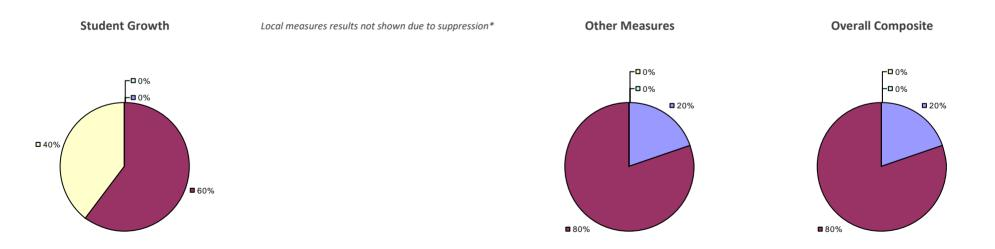








2014-15 PRINCIPAL EVALUATION RESULTS



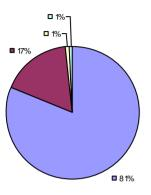
^{*} Data is suppressed if 100% of teachers/principals received the same rating or if the total teachers/principals in an LEA is less than five.

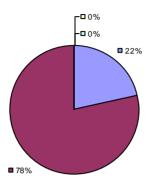
Student Growth

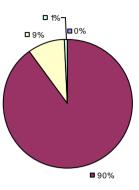
Local measures results not shown due to suppression*

Other Measures

Overall Composite





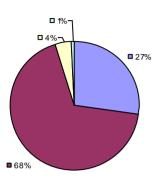


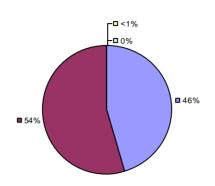
Student Growth

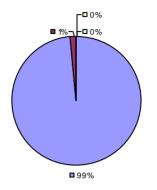
Local Measures

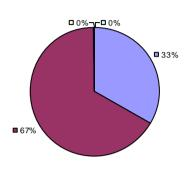
Other Measures

Overall Composite









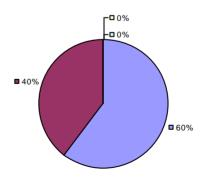
2014-15 PRINCIPAL EVALUATION RESULTS

Student growth results not shown due to suppression*

Local measures results not shown due to suppression*

Other Measures

Overall composite not shown due to suppression*



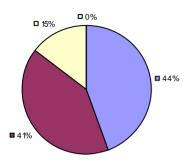
^{*} Data is suppressed if 100% of teachers/principals received the same rating or if the total teachers/principals in an LEA is less than five.

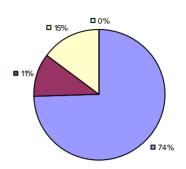
Student Growth

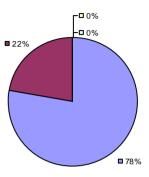
Local measures results not shown due to suppression*

Other Measures

Overall Composite





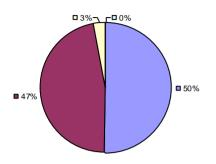


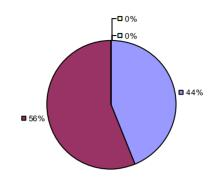


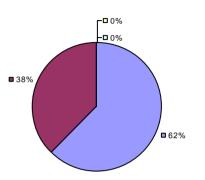
Local measures results not shown due to suppression*

Other Measures

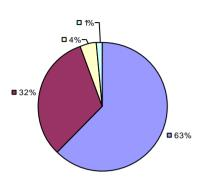
Overall Composite



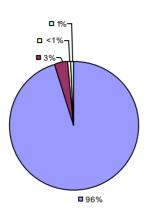




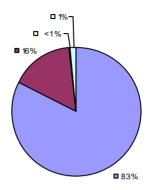
Student Growth



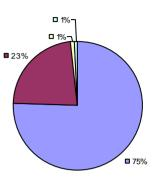
Local Measures



Other Measures



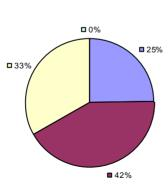
Overall Composite



2014-15 PRINCIPAL EVALUATION RESULTS

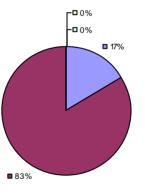
Student growth results not shown due to suppression*



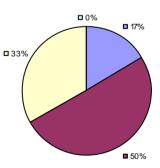


Local Measures

Other Measures



Overall Composite



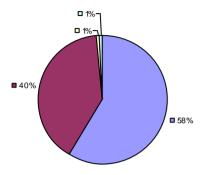
^{*} Data is suppressed if 100% of teachers/principals received the same rating or if the total teachers/principals in an LEA is less than five.

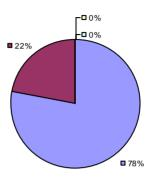
Student Growth

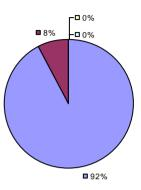
Local measures results not shown due to suppression*

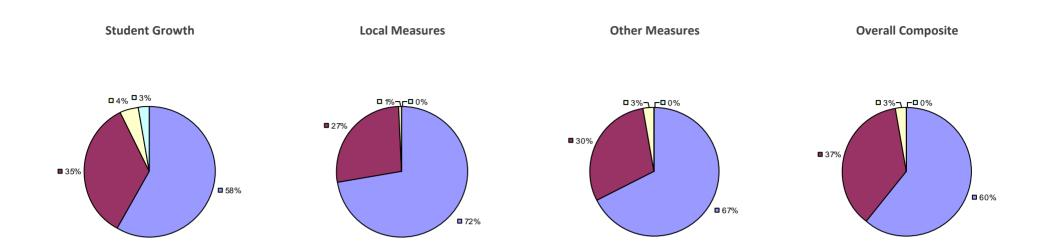
Other Measures

Overall Composite

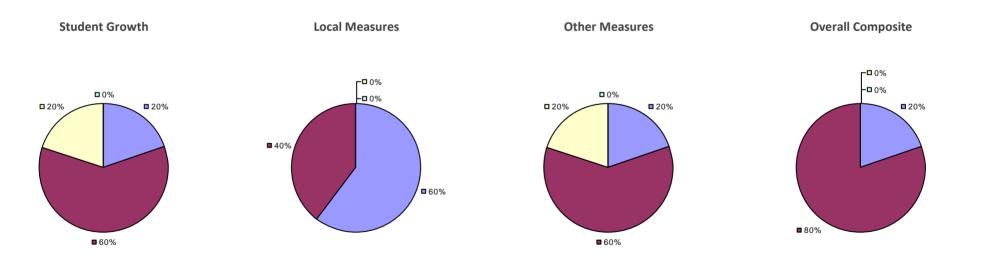








2014-15 PRINCIPAL EVALUATION RESULTS



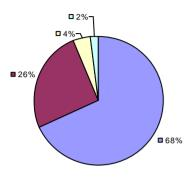
^{*} Data is suppressed if 100% of teachers/principals received the same rating or if the total teachers/principals in an LEA is less than five.

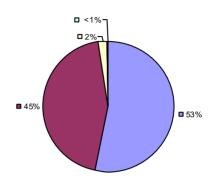
Student Growth

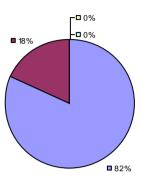
Local measures results not shown due to suppression*

Other Measures

Overall Composite







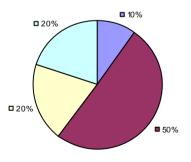
2014-15 PRINCIPAL EVALUATION RESULTS

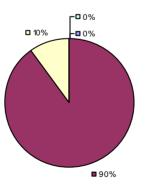
Student Growth

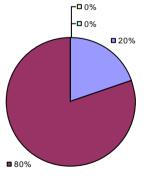
Local measures results not shown due to suppression*

Other Measures

Overall Composite



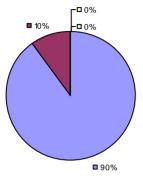




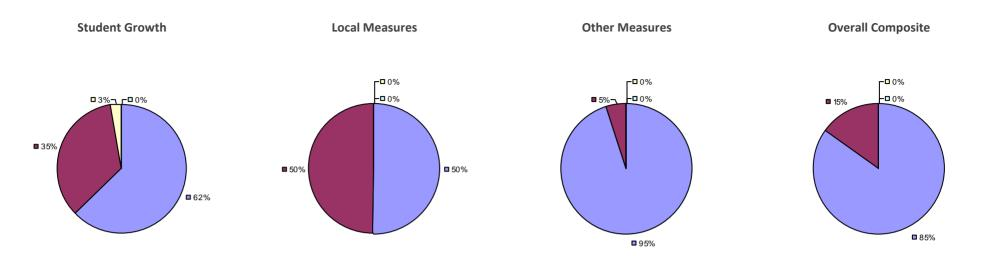
^{*} Data is suppressed if 100% of teachers/principals received the same rating or if the total teachers/principals in an LEA is less than five.

Student Growth

Local measures results not shown due to suppression* Other measures results not shown due to supporession* Overall composite not shown due to suppression*

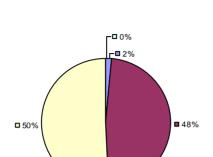


2014-15 PRINCIPAL EVALUATION RESULTS NOT SUBMITTED

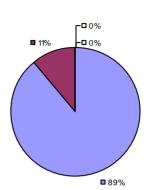


Student Growth

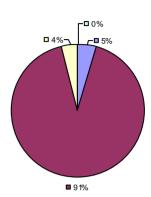
1 40%



Local Measures



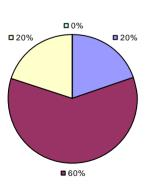
Other Measures



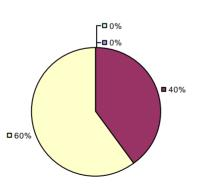
Overall Composite

2014-15 PRINCIPAL EVALUATION RESULTS

Student Growth

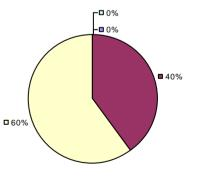






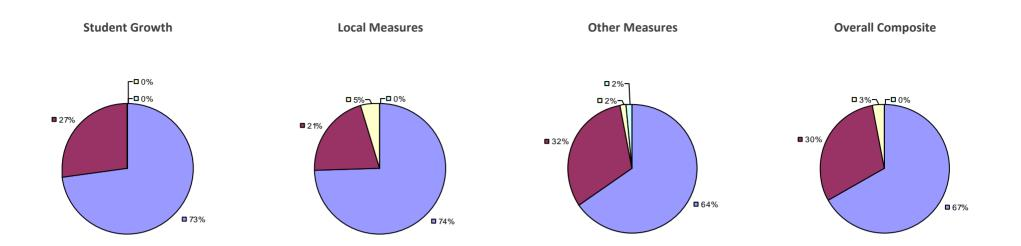
Other measures results not shown due to suppression*

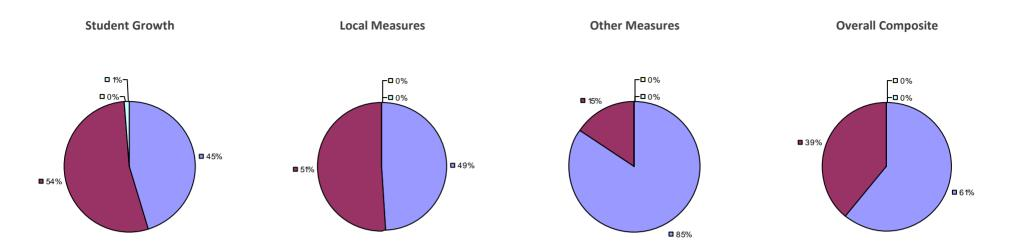
Overall Composite

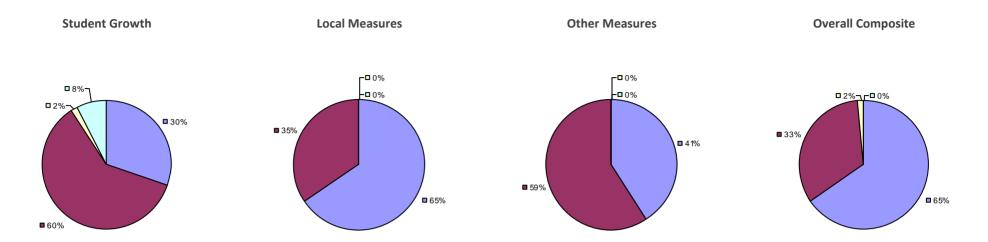


^{*} Data is suppressed if 100% of teachers/principals received the same rating or if the total teachers/principals in an LEA is less than five.

LAFAYETTE CSD Education Law 3012-c



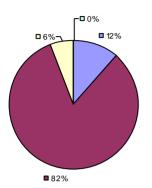


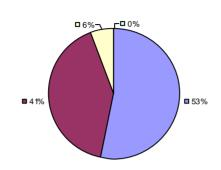


Student Growth

Local Measures

Other measures results not shown due to suppression* Overall composite not shown due to suppression*

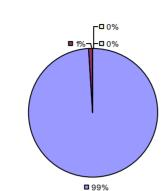




Student Growth

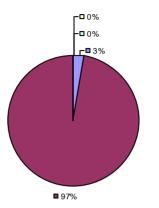
□ 7%

■ 37%

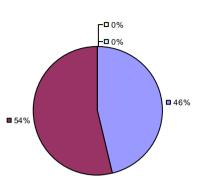


Local Measures

Other Measures



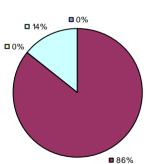
Overall Composite



2014-15 PRINCIPAL EVALUATION RESULTS

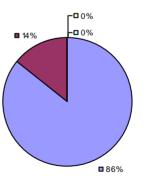
40%

Student Growth

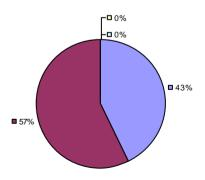


Local measures results not shown due to suppression*

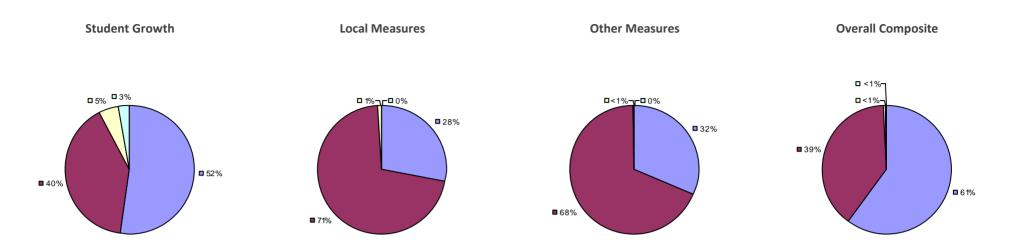




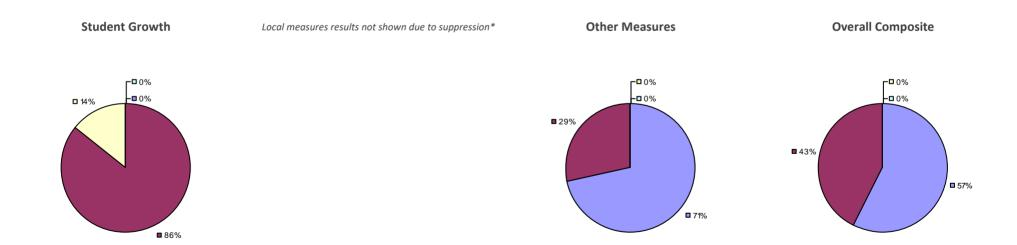
Overall Composite



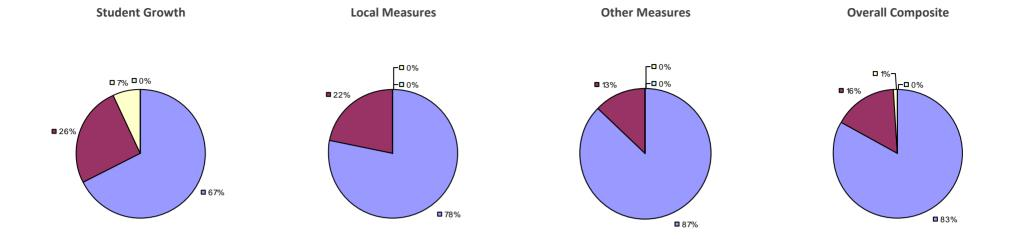
^{*} Data is suppressed if 100% of teachers/principals received the same rating or if the total teachers/principals in an LEA is less than five.

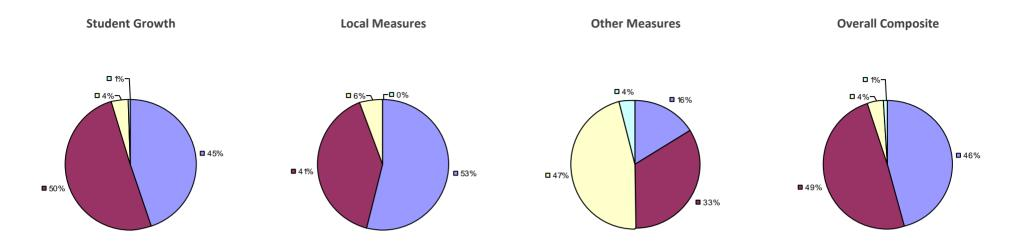


2014-15 PRINCIPAL EVALUATION RESULTS



^{*} Data is suppressed if 100% of teachers/principals received the same rating or if the total teachers/principals in an LEA is less than five.





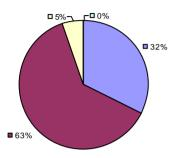
LAURENS CSD Education Law 3012-c

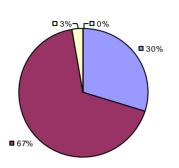


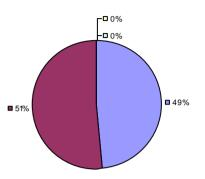
Local measures results not shown due to suppression*

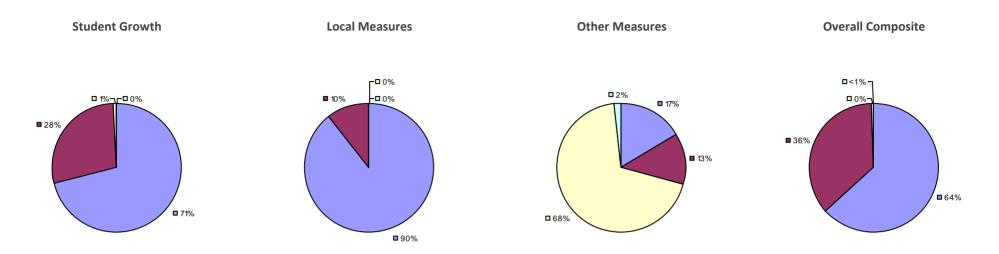
Other Measures

Overall Composite









2014-15 PRINCIPAL EVALUATION RESULTS NOT SUBMITTED

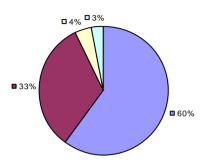
LE ROY CSD Education Law 3012-c

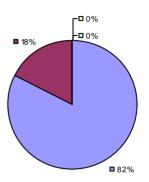
Student Growth

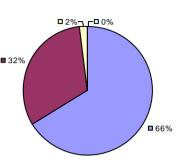
Local measures results not shown due to suppression*

Other Measures

Overall Composite





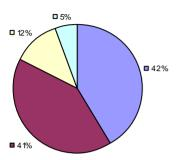


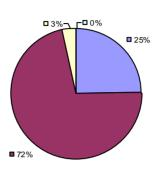
Student Growth

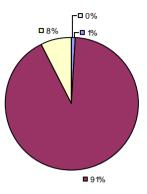
Local measures results not shown due to suppression*

Other Measures

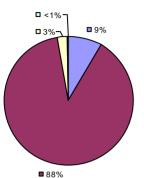
Overall Composite



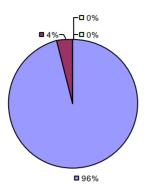




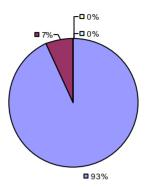
Student Growth



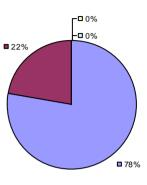
Local Measures



Other Measures

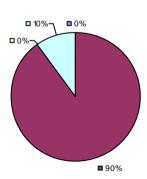


Overall Composite

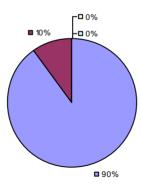


2014-15 PRINCIPAL EVALUATION RESULTS

Student Growth

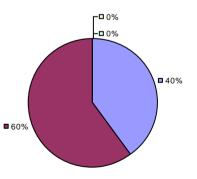


Local Measures



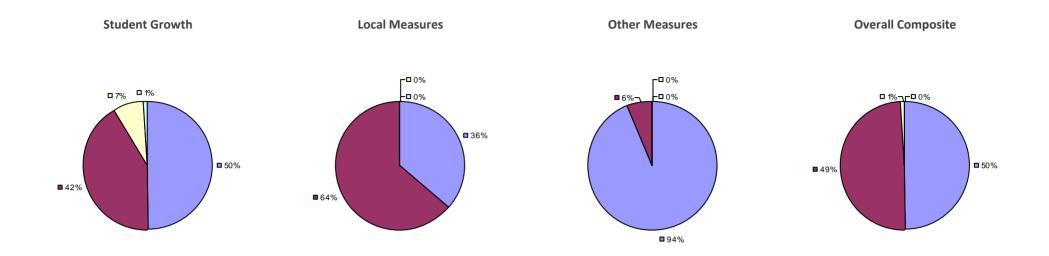
Other measures results not shown due to suppression*

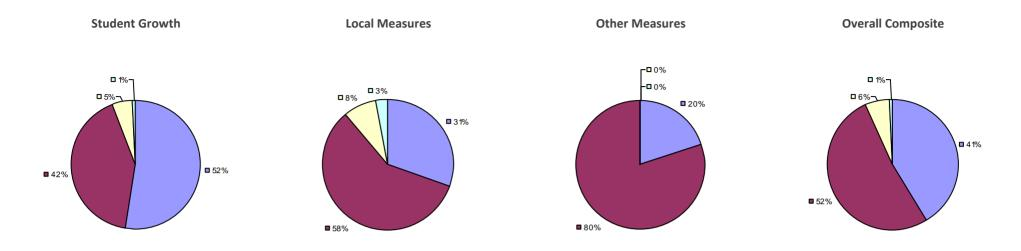
Overall Composite



^{*} Data is suppressed if 100% of teachers/principals received the same rating or if the total teachers/principals in an LEA is less than five.

LEWISTON-PORTER CSD Education Law 3012-c



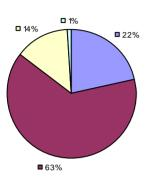


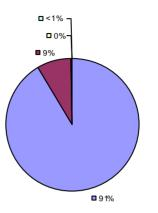
Student Growth

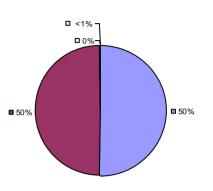
Local measures results not shown due to suppression*

Other Measures

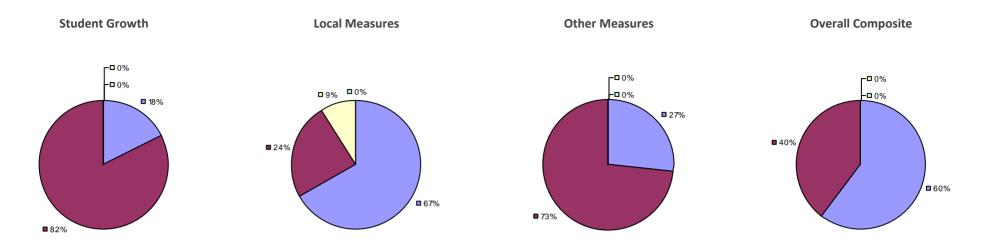
Overall Composite







2014-15 PRINCIPAL EVALUATION RESULTS NOT SUBMITTED

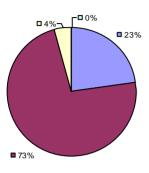


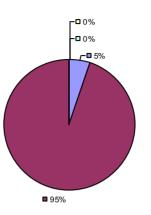
Student Growth

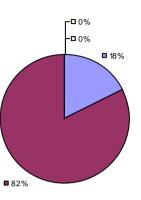
Local measures results not shown due to suppression*

Other Measures

Overall Composite







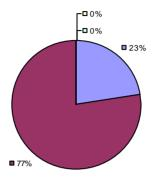
LITTLE FLOWER UFSD Education Law 3012-c

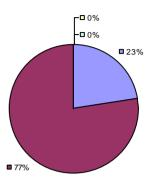
Student growth results not shown due to suppression*

Local measures results not shown due to suppression*

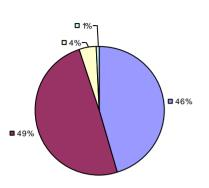
Other Measures

Overall Composite

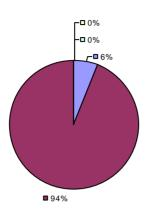




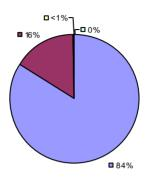
Student Growth



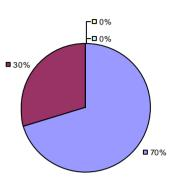
Local Measures



Other Measures

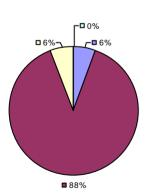


Overall Composite

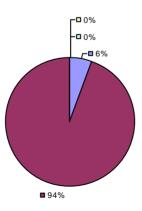


2014-15 PRINCIPAL EVALUATION RESULTS

Student Growth

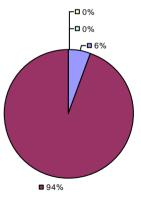


Local Measures

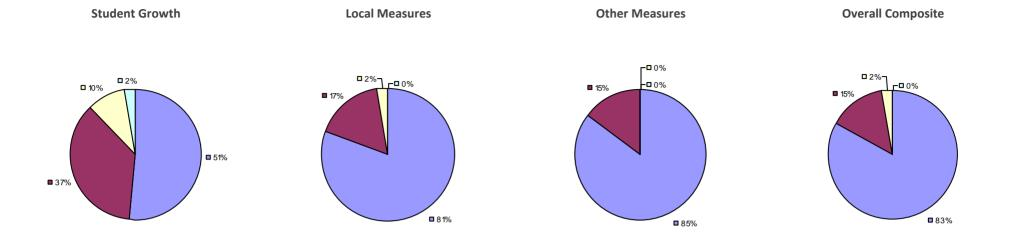


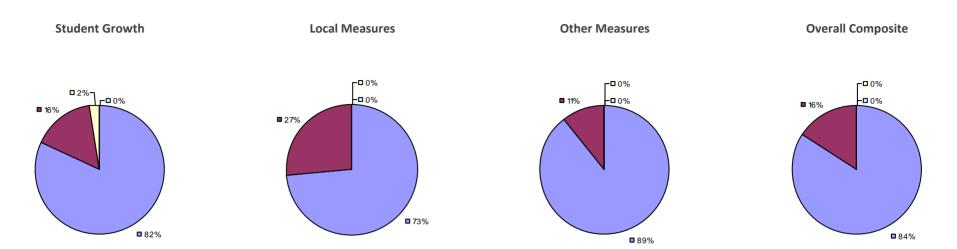
Other measures results not shown due to suppression*

Overall Composite

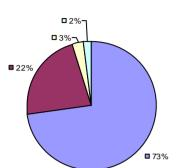


^{*} Data is suppressed if 100% of teachers/principals received the same rating or if the total teachers/principals in an LEA is less than five.

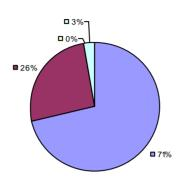




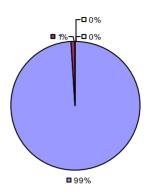
Student Growth



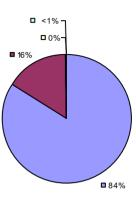
Local Measures



Other Measures

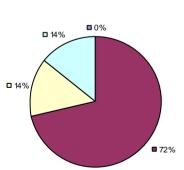


Overall Composite

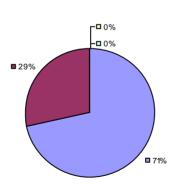


2014-15 PRINCIPAL EVALUATION RESULTS

Student Growth



Local Measures



Other measures results not shown due to suppression* Overall composite not shown due to suppression*

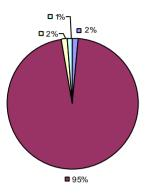
^{*} Data is suppressed if 100% of teachers/principals received the same rating or if the total teachers/principals in an LEA is less than five.

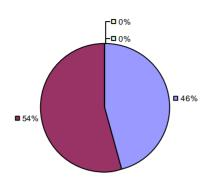


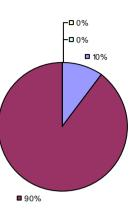


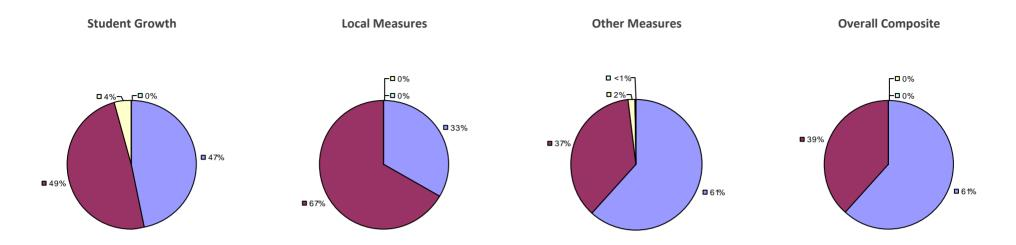
Other measures results not shown due to suppression*



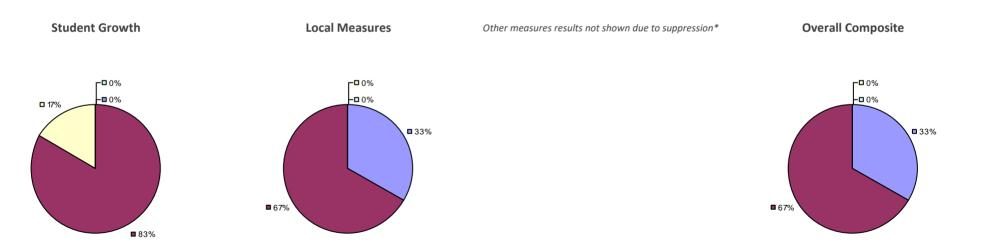








2014-15 PRINCIPAL EVALUATION RESULTS



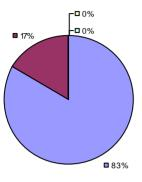
^{*} Data is suppressed if 100% of teachers/principals received the same rating or if the total teachers/principals in an LEA is less than five.

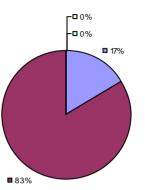
Student Growth

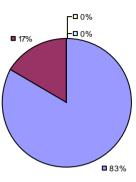
Local measures results not shown due to suppression*

Other Measures

Overall Composite

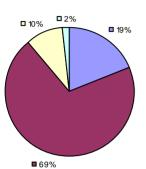




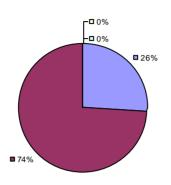


2014-15 PRINCIPAL EVALUATION RESULTS NOT SUBMITTED

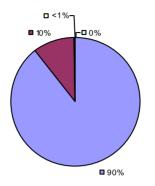
Student Growth



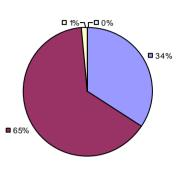
Local Measures



Other Measures

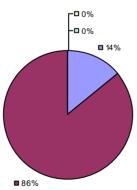


Overall Composite

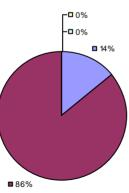


2014-15 PRINCIPAL EVALUATION RESULTS

Student growth results not shown due to suppression*

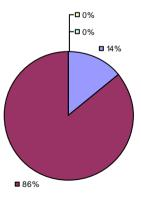


Local Measures

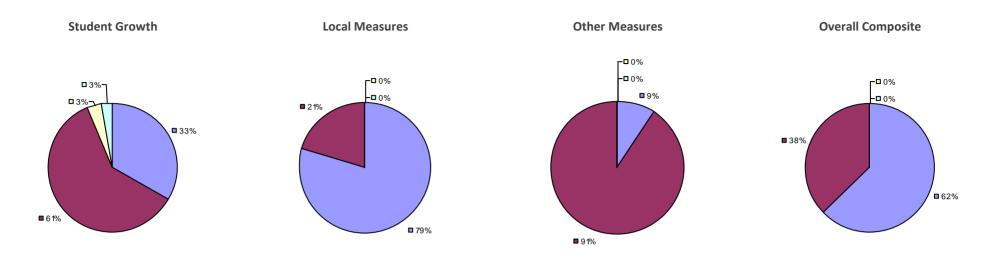


Other measures results not shown due to suppression*

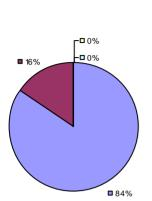
Overall Composite

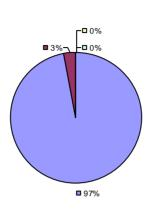


^{*} Data is suppressed if 100% of teachers/principals received the same rating or if the total teachers/principals in an LEA is less than five.

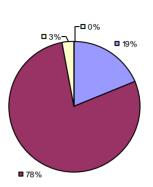


Student Growth

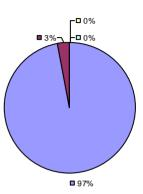




Local Measures

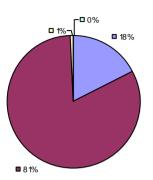


Other Measures

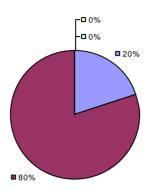


Overall Composite

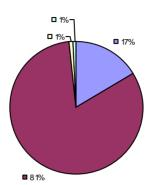
Student Growth



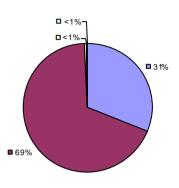
Local Measures



Other Measures

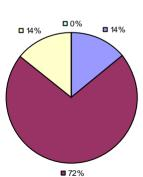


Overall Composite

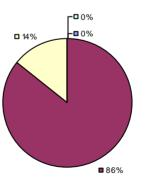


2014-15 PRINCIPAL EVALUATION RESULTS

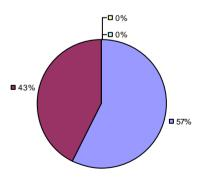
Student Growth



Local measures results not shown due to suppression*

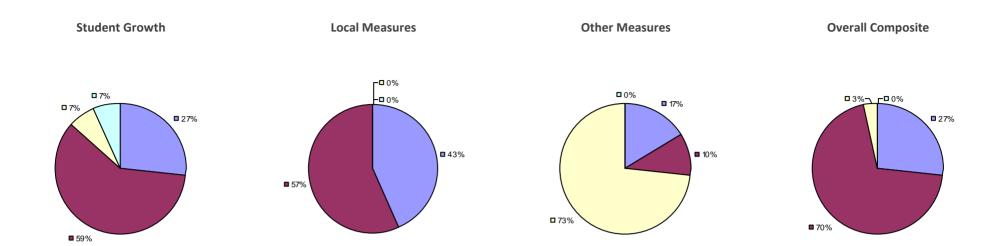


Other Measures Overall Composite

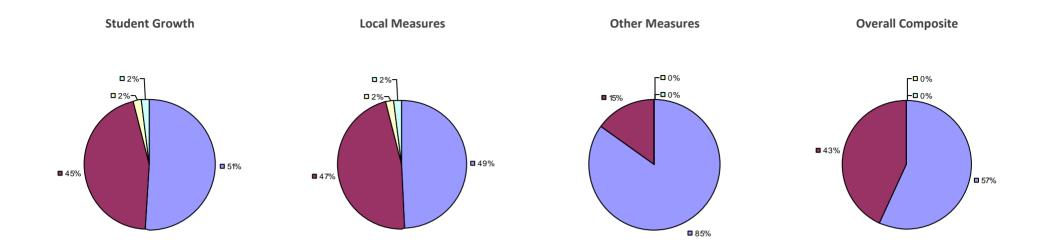


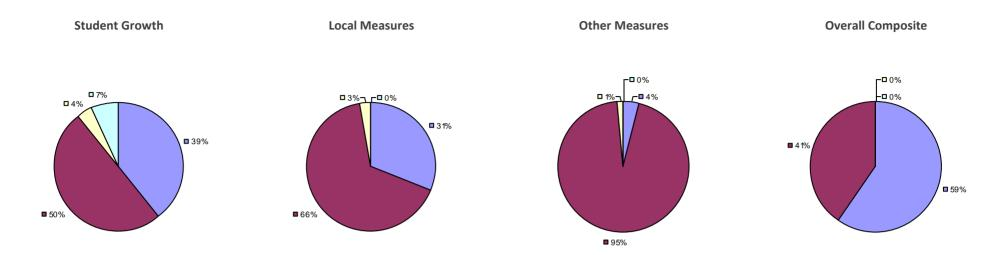
^{*} Data is suppressed if 100% of teachers/principals received the same rating or if the total teachers/principals in an LEA is less than five.

LYNCOURT UFSD Education Law 3012-c

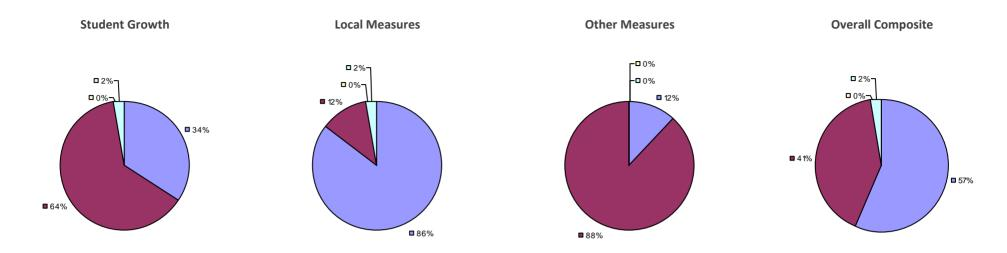


LYNDONVILLE CSD Education Law 3012-c

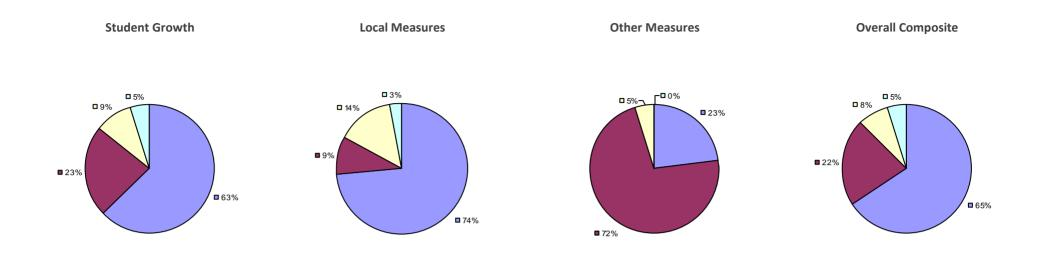


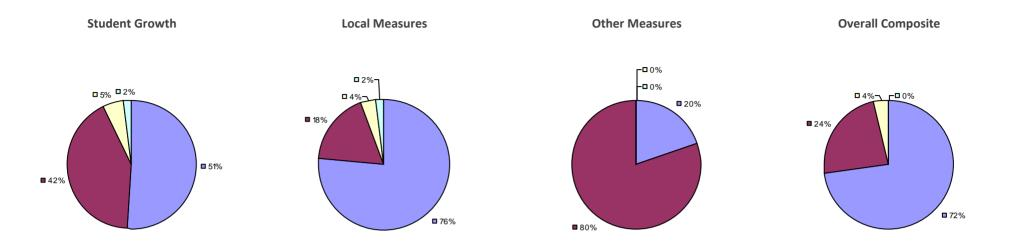


2014-15 PRINCIPAL EVALUATION RESULTS NOT SUBMITTED

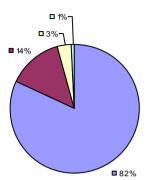


MADISON-ONEIDA BOCES Education Law 3012-c

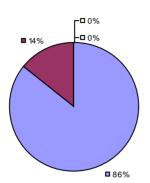




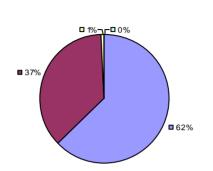
Student Growth



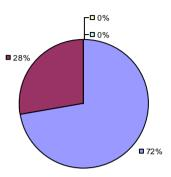
Local Measures



Other Measures



Overall Composite



2014-15 PRINCIPAL EVALUATION RESULTS

Student Growth

Local measures results not shown due to suppression*

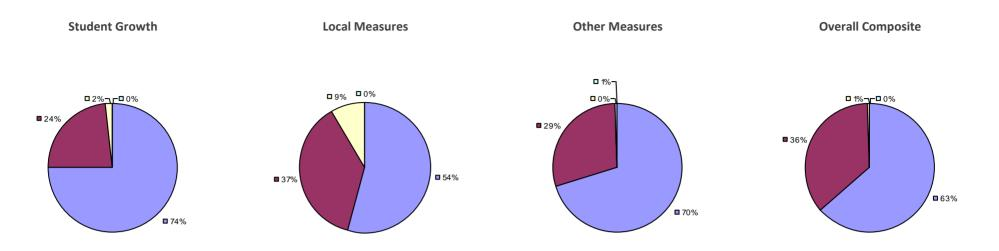
Other measures results not shown due to suppression*

Overall Composite

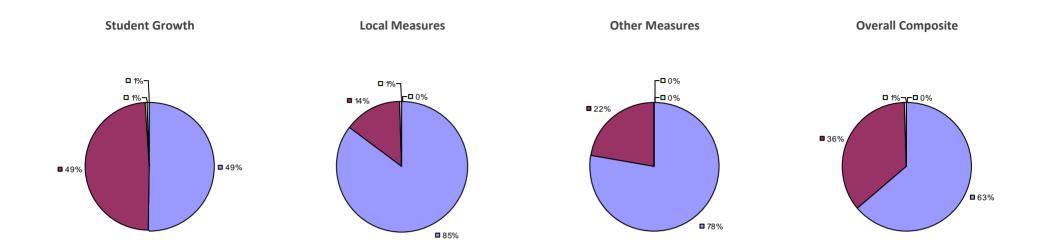


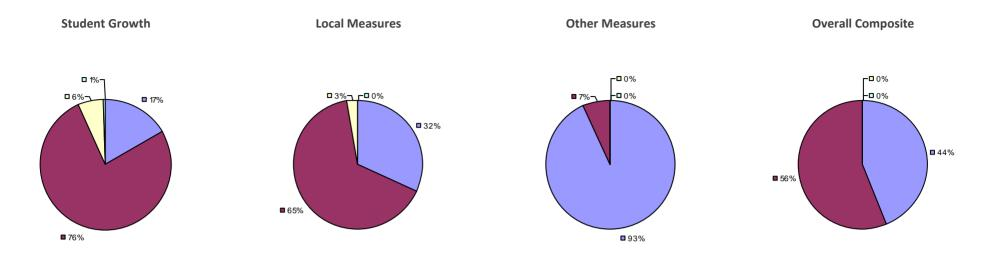
^{0%}

^{*} Data is suppressed if 100% of teachers/principals received the same rating or if the total teachers/principals in an LEA is less than five.



MALONE CSD Education Law 3012-c



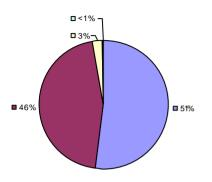


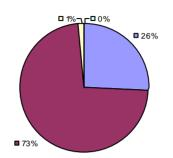
Student Growth

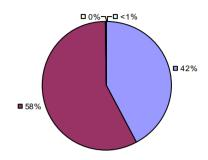
Local measures results not shown due to suppression*

Other Measures

Overall Composite







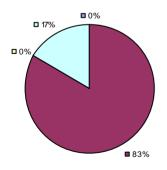
2014-15 PRINCIPAL EVALUATION RESULTS

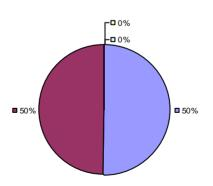
Student Growth

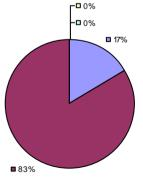
 ${\it Local\ measures\ results\ not\ shown\ due\ to\ suppression*}$



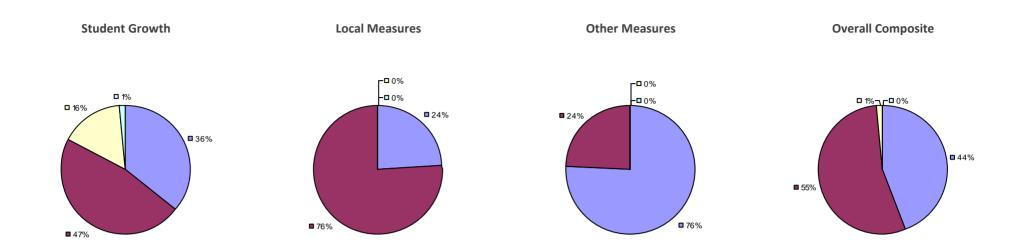
Overall Composite



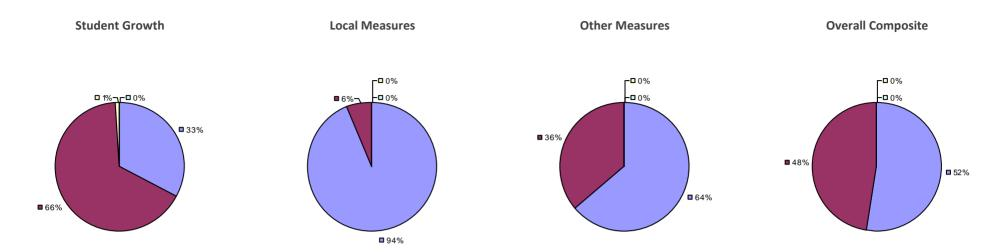




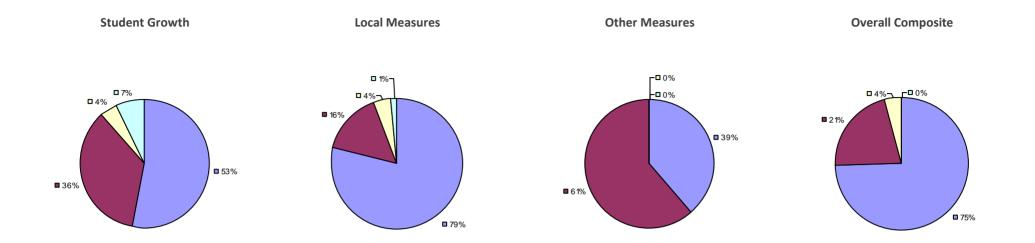
^{*} Data is suppressed if 100% of teachers/principals received the same rating or if the total teachers/principals in an LEA is less than five.



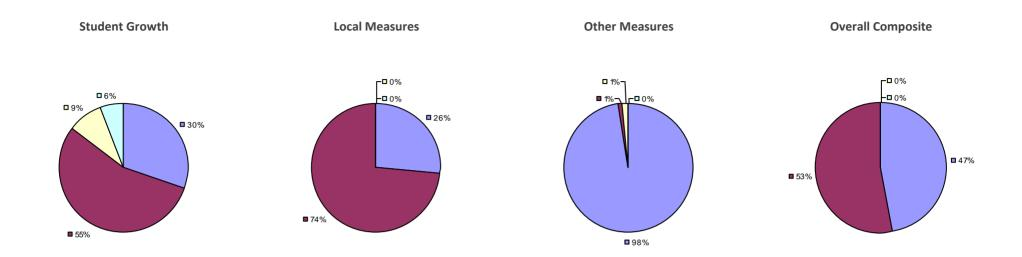
2014-15 PRINCIPAL EVALUATION RESULTS NOT SUBMITTED



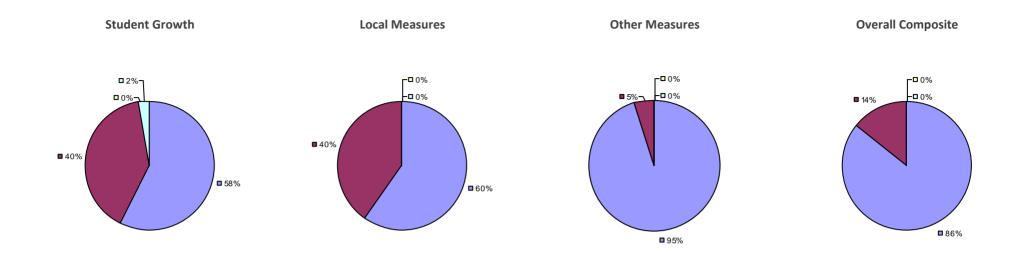
MARATHON CSD Education Law 3012-c



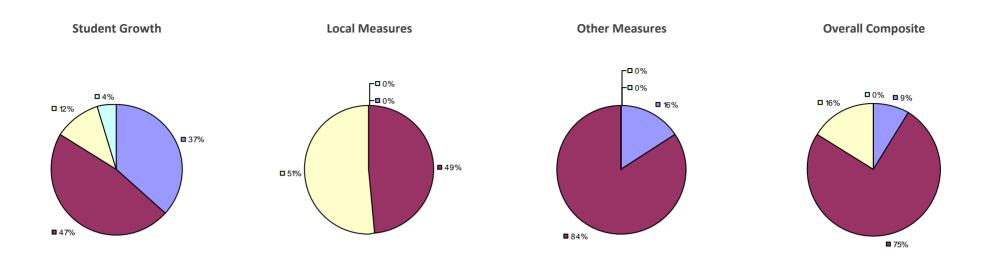
MARCELLUS CSD Education Law 3012-c

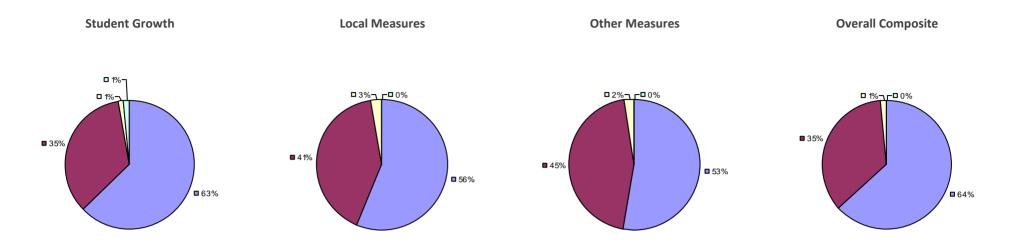


MARGARETVILLE CSD Education Law 3012-c

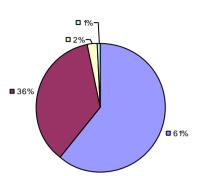


MARION CSD Education Law 3012-c

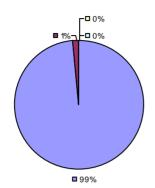




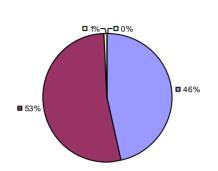
Student Growth



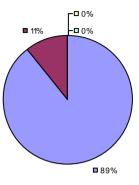
Local Measures



Other Measures

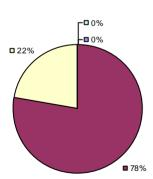


Overall Composite

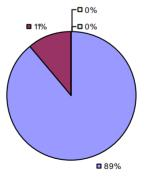


2014-15 PRINCIPAL EVALUATION RESULTS

Student Growth




Local measures results not shown due to suppression*

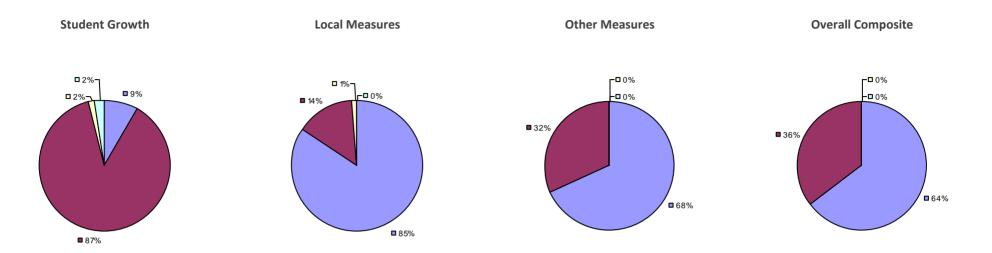


Other Measures

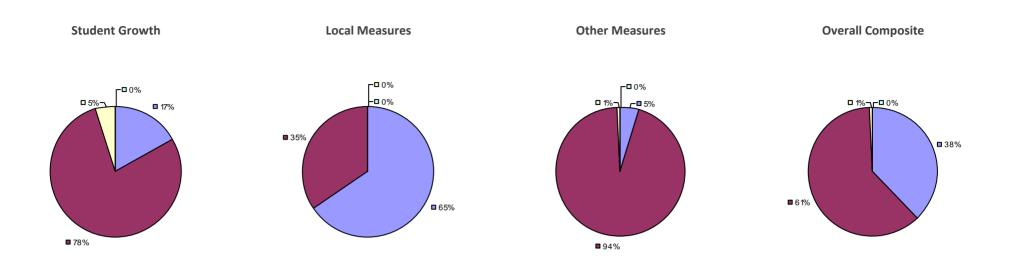
Overall Composite

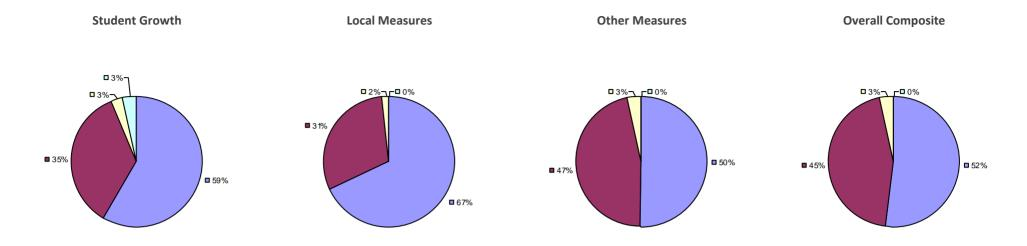


^{*} Data is suppressed if 100% of teachers/principals received the same rating or if the total teachers/principals in an LEA is less than five.



MATTITUCK-CUTCHOGUE UFSD Education Law 3012-c



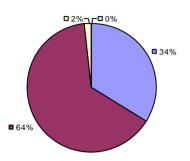


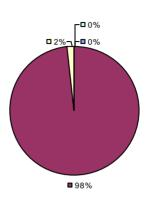
Student Growth

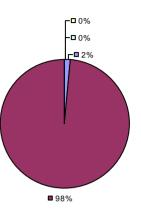
Local measures results not shown due to suppression*

Other Measures

Overall Composite





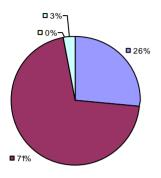


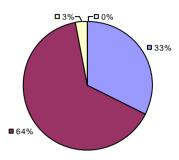
Student Growth

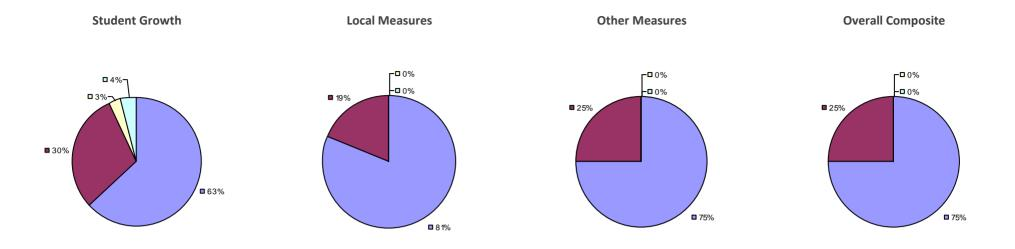
Local measures results not shown due to suppression*

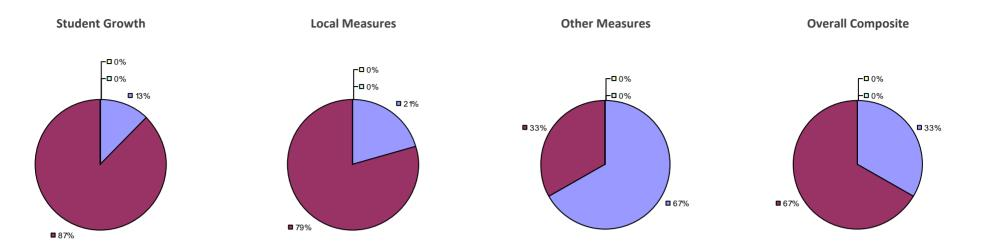
Other measures results not shown due to suppression*

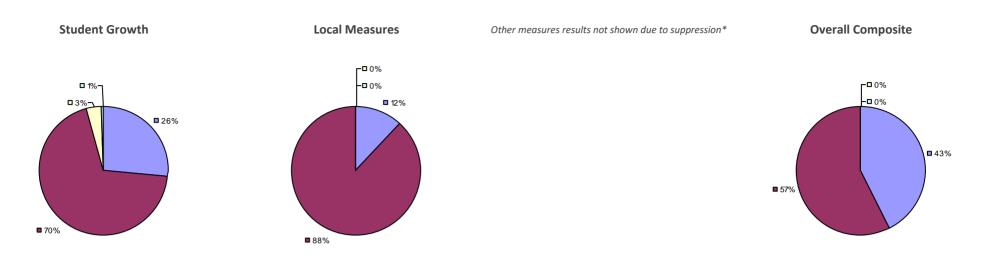
Overall Composite



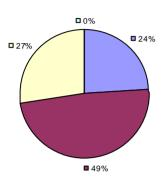




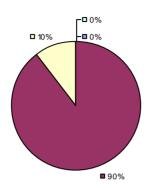




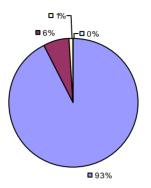
Student Growth



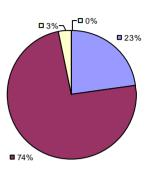
Local Measures



Other Measures



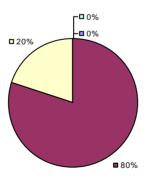
Overall Composite



2014-15 PRINCIPAL EVALUATION RESULTS

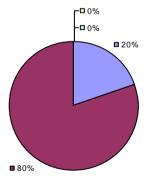
Student growth results not shown due to suppression*





Other measures results not shown due to suppression*

Overall Composite



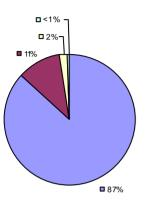
^{*} Data is suppressed if 100% of teachers/principals received the same rating or if the total teachers/principals in an LEA is less than five.

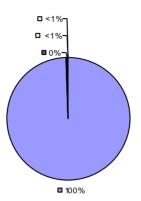
Student Growth

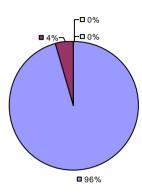
Local measures results not shown due to suppression*

Other Measures

Overall Composite







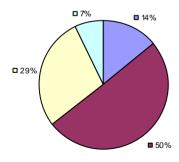
2014-15 PRINCIPAL EVALUATION RESULTS

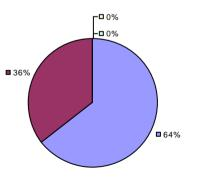
Student Growth

Local measures results not shown due to suppression*

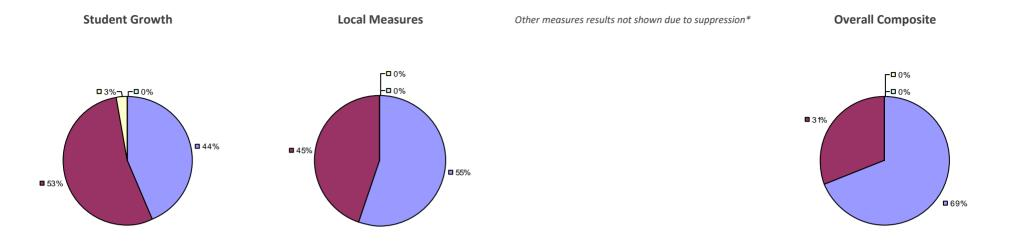
Other measures results not shown due to suppression*

Overall Composite

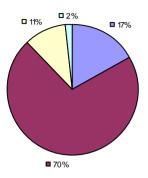


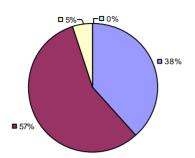


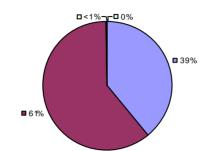
^{*} Data is suppressed if 100% of teachers/principals received the same rating or if the total teachers/principals in an LEA is less than five.

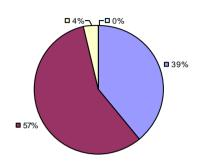


Student Growth Local Measures Other Measures Overall Composite



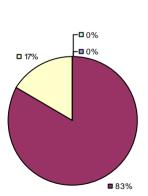


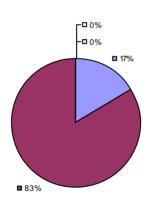




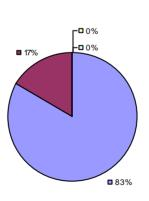
2014-15 PRINCIPAL EVALUATION RESULTS

Student Growth

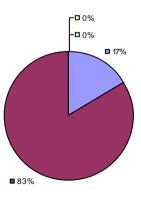




Local Measures

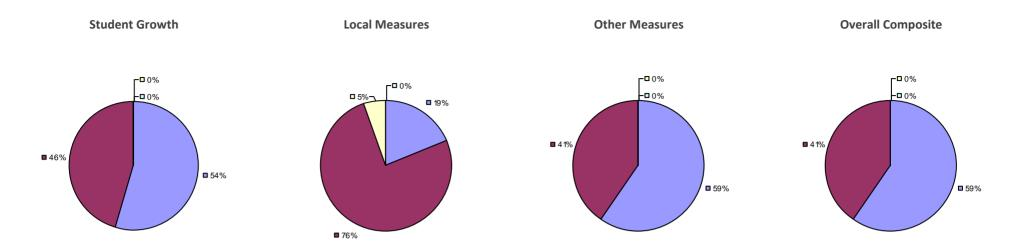


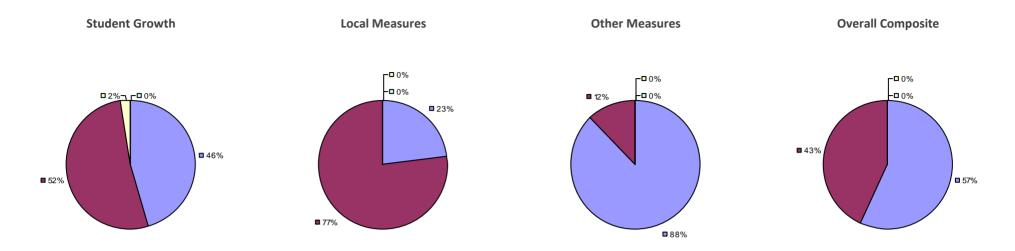
Other Measures

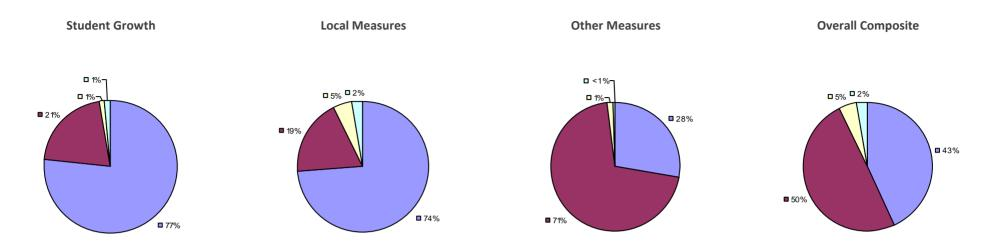


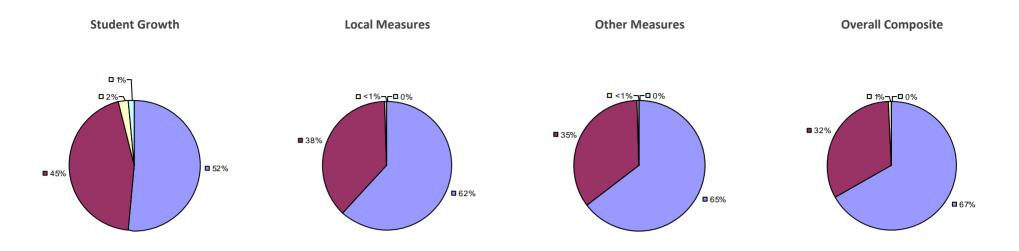
Overall Composite

^{*} Data is suppressed if 100% of teachers/principals received the same rating or if the total teachers/principals in an LEA is less than five.

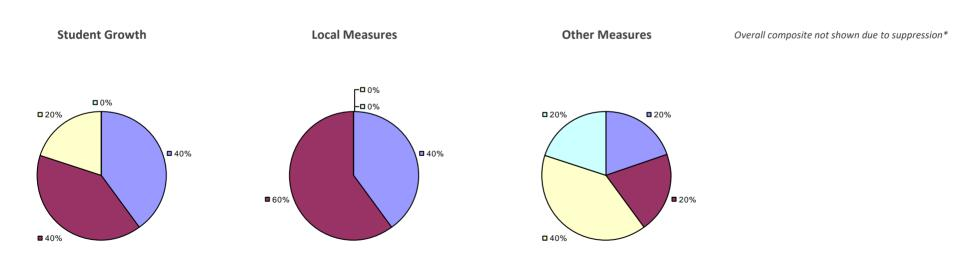








2014-15 PRINCIPAL EVALUATION RESULTS



^{*} Data is suppressed if 100% of teachers/principals received the same rating or if the total teachers/principals in an LEA is less than five.

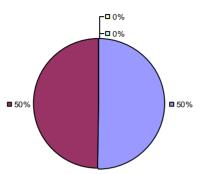
MINERVA CSD Education Law 3012-c

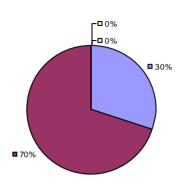
Student growth results not shown due to suppression*

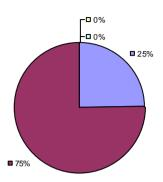
Local Measures

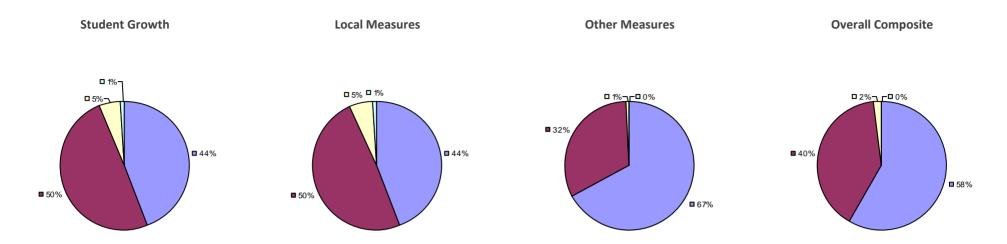
Other Measures

Overall Composite









2014-15 PRINCIPAL EVALUATION RESULTS NOT SUBMITTED

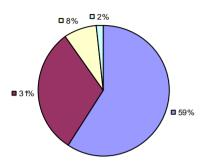
MONROE 1 BOCES Education Law 3012-c

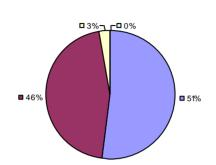


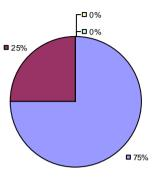
Local measures results not shown due to suppression*

Other Measures

Overall Composite



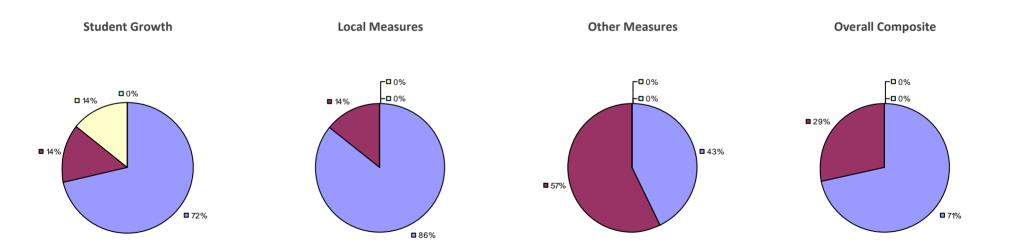




2014-15 PRINCIPAL EVALUATION RESULTS NOT SUBMITTED

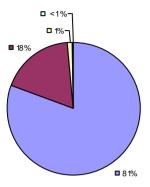
Student Growth Local Measures Other Measures Overall Composite

2014-15 PRINCIPAL EVALUATION RESULTS

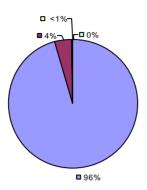


^{*} Data is suppressed if 100% of teachers/principals received the same rating or if the total teachers/principals in an LEA is less than five.

Student Growth

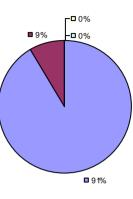


Local Measures



Other measures results not shown due to suppression*

Overall Composite

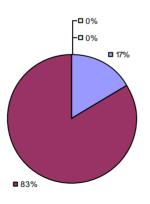


2014-15 PRINCIPAL EVALUATION RESULTS

Student growth reuslts not shown due to suppression*

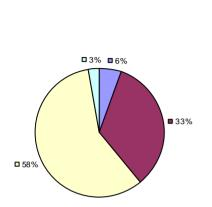


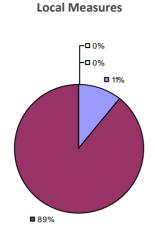
Other measures results not shown due to suppression* Overall composite not shown due to suppression*



^{*} Data is suppressed if 100% of teachers/principals received the same rating or if the total teachers/principals in an LEA is less than five.

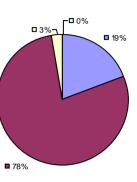
Student Growth





Other measures results not shown due to suppression*



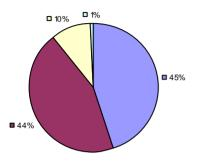


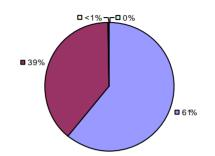
Student Growth

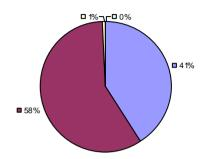
Local measures results not shown due to suppression*

Other Measures

Overall Composite







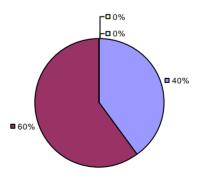
2014-15 PRINCIPAL EVALUATION RESULTS

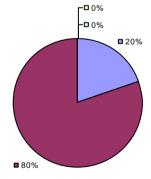
Student growth results not shown due to suppression*

Local measures results not shown due to suppression*









^{*} Data is suppressed if 100% of teachers/principals received the same rating or if the total teachers/principals in an LEA is less than five.

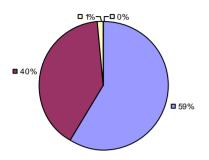
MORAVIA CSD Education Law 3012-c

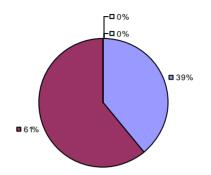


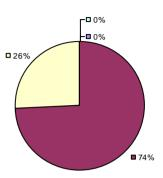
Local measures results not shown due to suppression*

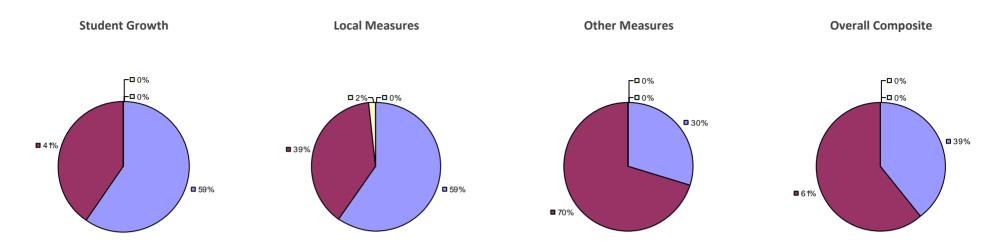
Other Measures

Overall Composite

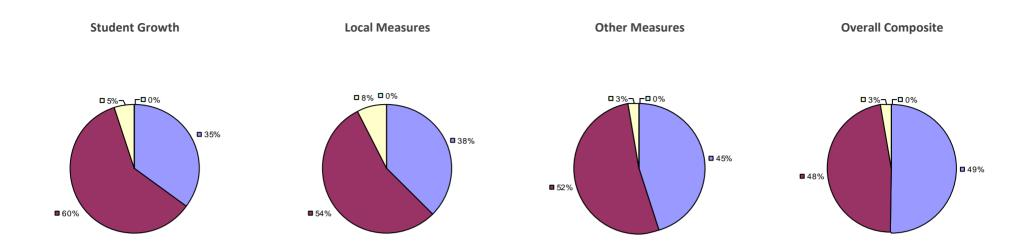








MORRIS CSD Education Law 3012-c

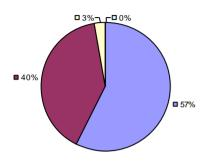


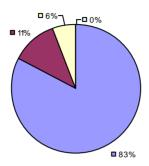
Student Growth

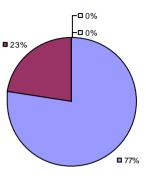
Local Measures

Other measures results not shown due to suppression*

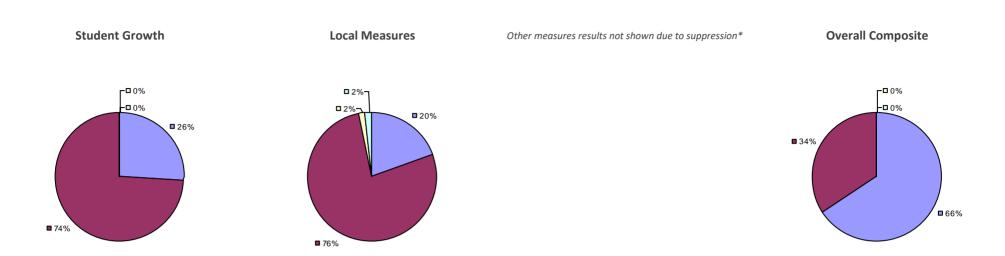
Overall Composite

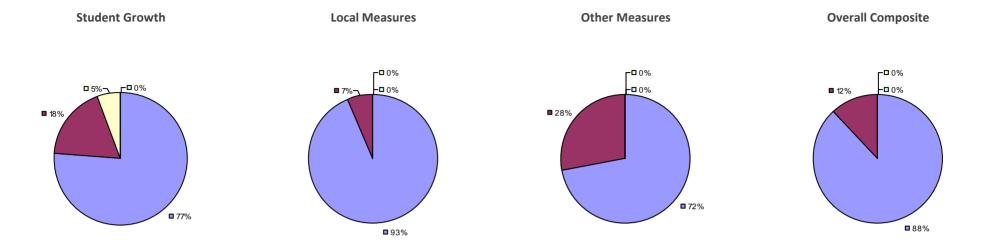


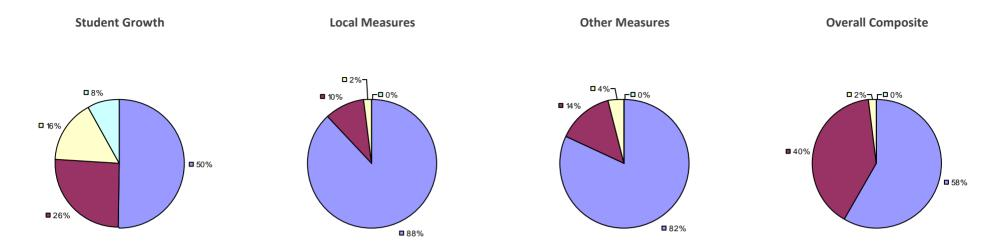




2014-15 PRINCIPAL EVALUATION RESULTS NOT SUBMITTED







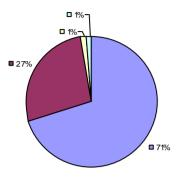
MT PLEASANT CSD Education Law 3012-c

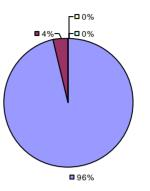


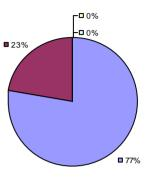
Local measures results not shown due to suppression*

Other Measures

Overall Composite



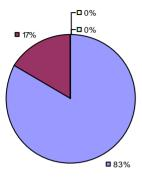


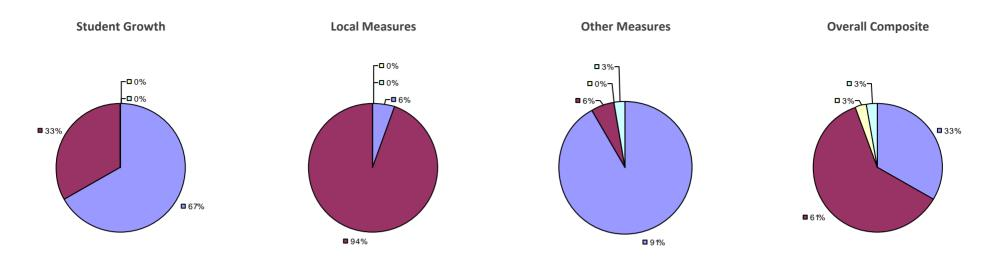


Student Growth

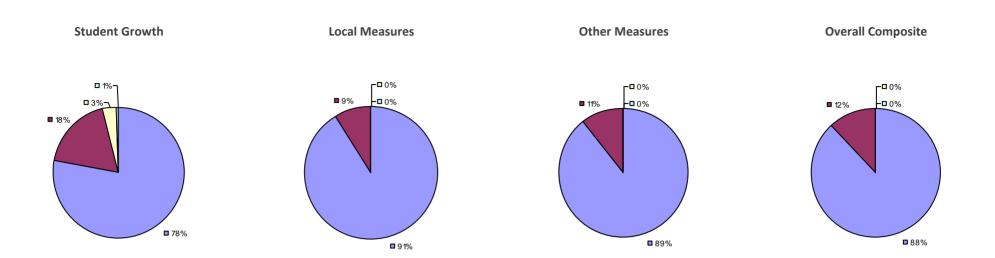
Local measures results not shown due to suppression* Other measures results not shown due to suppression*

Overall composite not shown due to suppression*





MT SINAI UFSD Education Law 3012-c

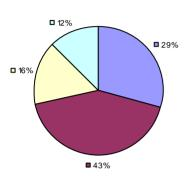


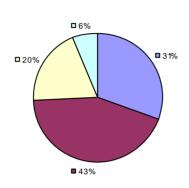
Student Growth

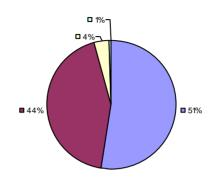
Local Measures

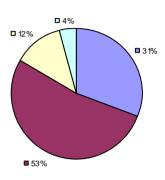
Other Measures

Overall Composite



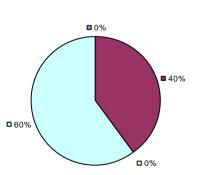




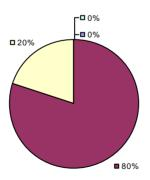


2014-15 PRINCIPAL EVALUATION RESULTS

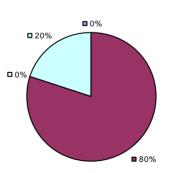
Student Growth



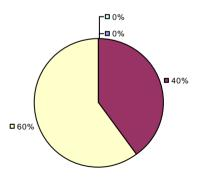
Local Measures



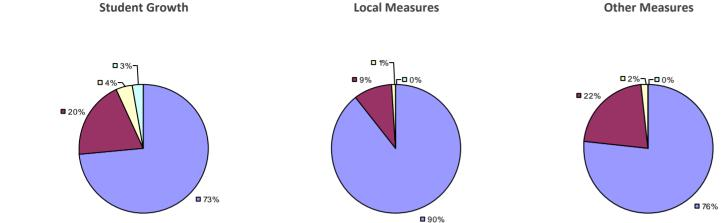
Other Measures

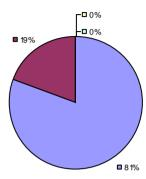


Overall Composite



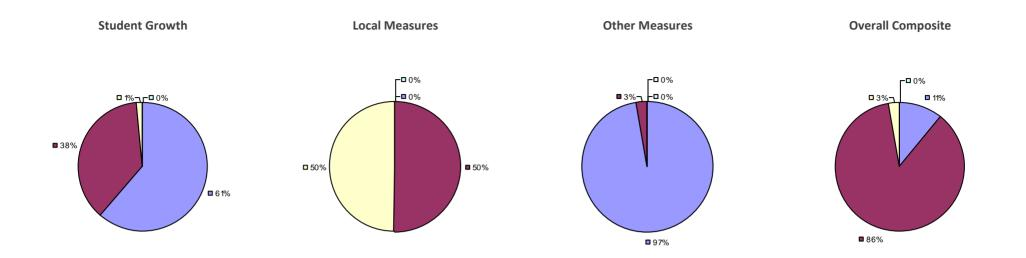
^{*} Data is suppressed if 100% of teachers/principals received the same rating or if the total teachers/principals in an LEA is less than five.





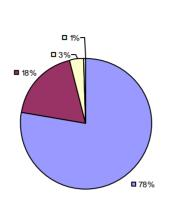
Overall Composite

NAPLES CSD Education Law 3012-c

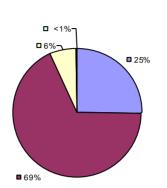


Student Growth

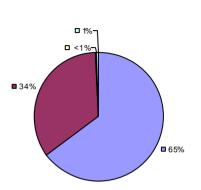
- <1%-- 1%-



Local Measures



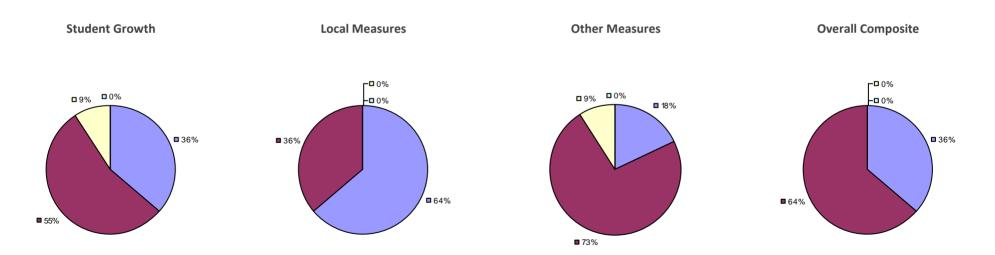
Other Measures



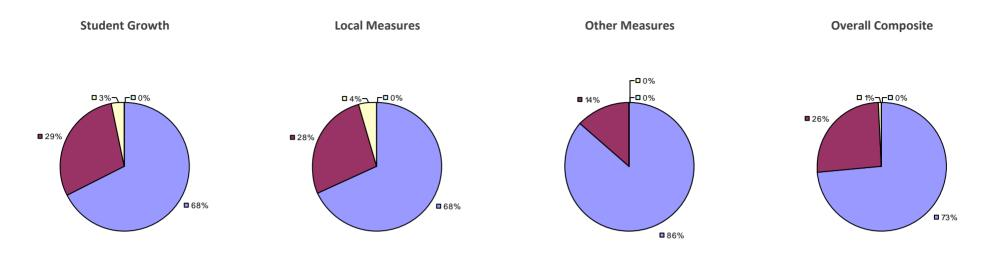
Overall Composite

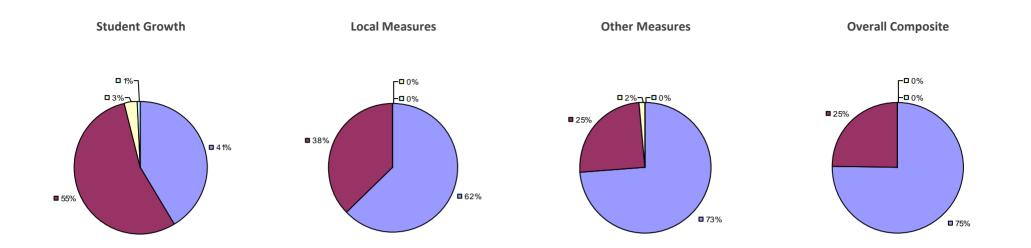
2014-15 PRINCIPAL EVALUATION RESULTS

■ 80%



^{*} Data is suppressed if 100% of teachers/principals received the same rating or if the total teachers/principals in an LEA is less than five.



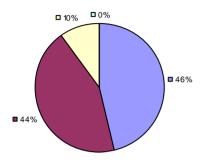


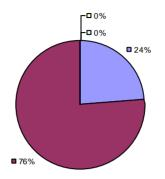


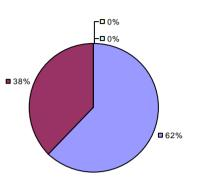
Local measures results not shown due to suppression*

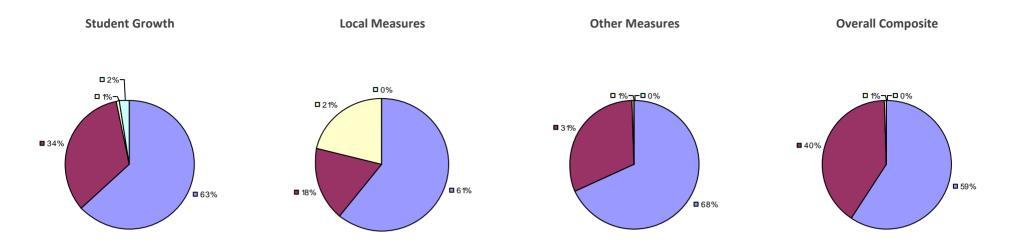
Other Measures

Overall Composite







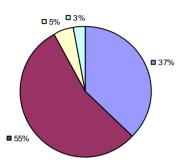


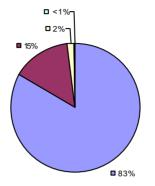
Student Growth

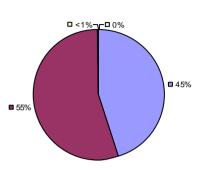
Local measures results not shown due to suppression*

Other Measures

Overall Composite







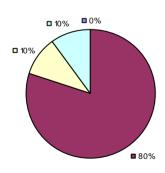
2014-15 PRINCIPAL EVALUATION RESULTS

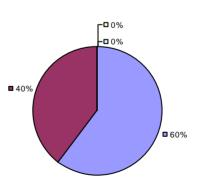
Student Growth

Local measures results not shown due to suppression*

Other Measures

Overall composite not shown due to suppression*





^{*} Data is suppressed if 100% of teachers/principals received the same rating or if the total teachers/principals in an LEA is less than five.

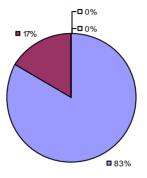
NEW SUFFOLK COMN SD Education Law 3012-c

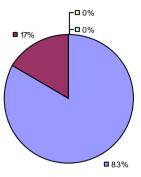
Student growth results not shown due to suppression*

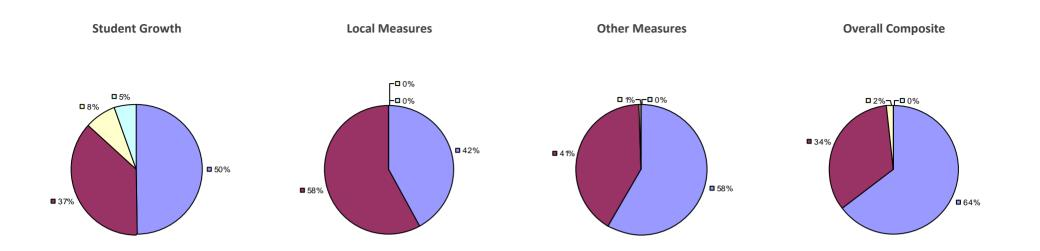
Local measures results not shown due to suppression*

Other Measures

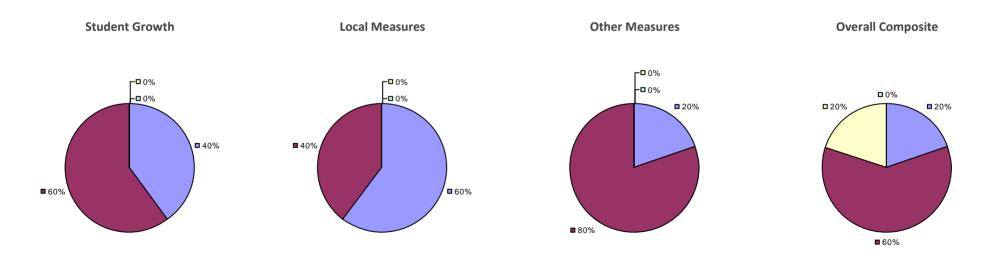
Overall Composite



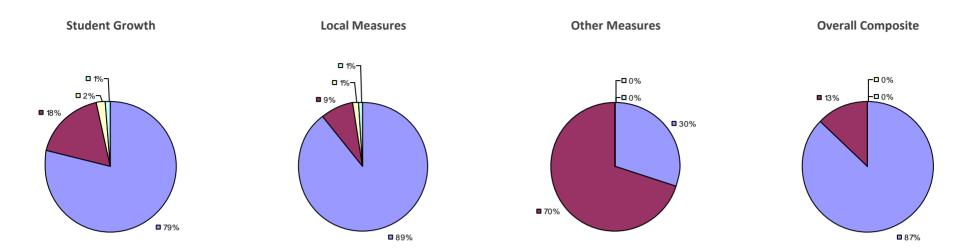


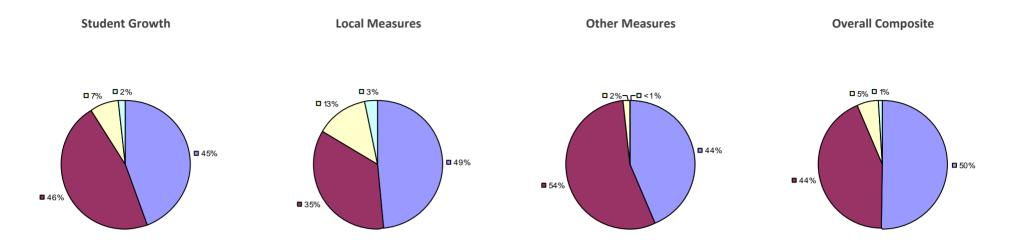


2014-15 PRINCIPAL EVALUATION RESULTS

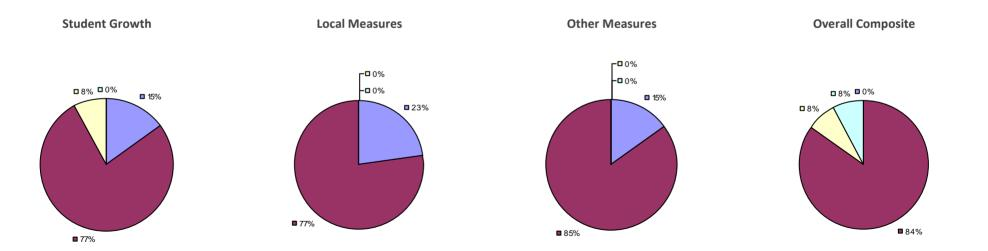


^{*} Data is suppressed if 100% of teachers/principals received the same rating or if the total teachers/principals in an LEA is less than five.





2014-15 PRINCIPAL EVALUATION RESULTS



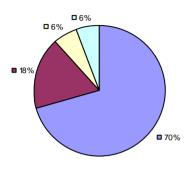
^{*} Data is suppressed if 100% of teachers/principals received the same rating or if the total teachers/principals in an LEA is less than five.

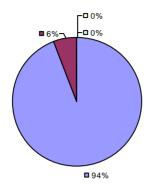
Student Growth

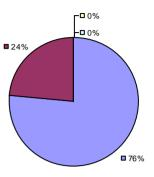
Local Measures

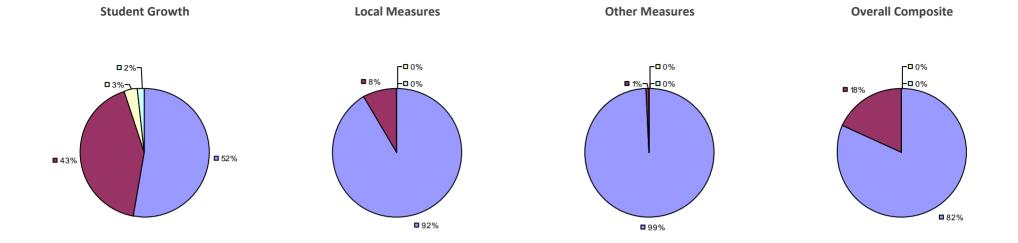
Other measures results not shown due to suppression*

Overall Composite

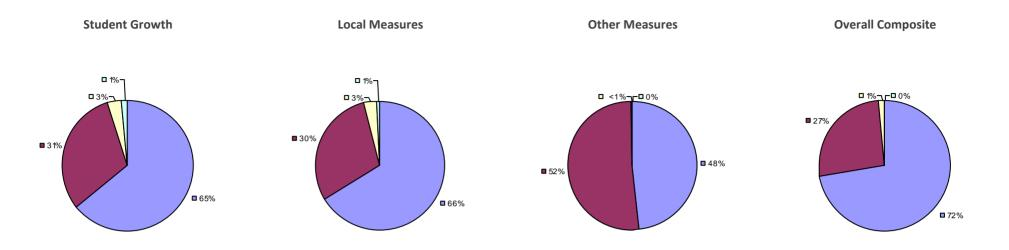




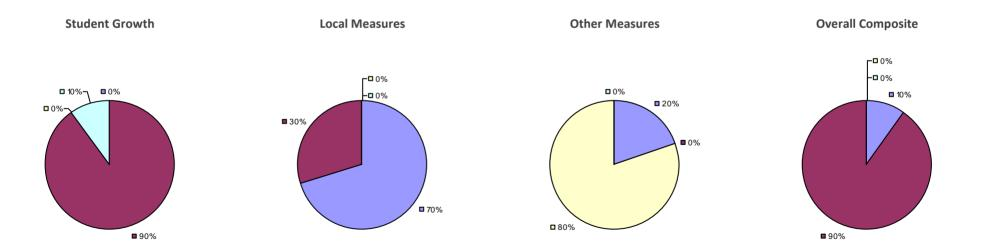








2014-15 PRINCIPAL EVALUATION RESULTS



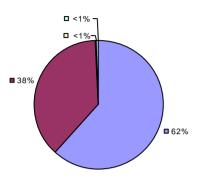
^{*} Data is suppressed if 100% of teachers/principals received the same rating or if the total teachers/principals in an LEA is less than five.

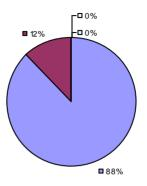
Student Growth

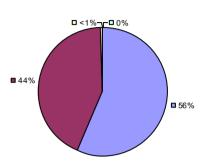
Local measures results not shown due to suppression*

Other Measures

Overall Composite







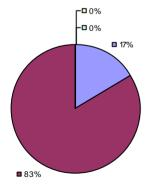
2014-15 PRINCIPAL EVALUATION RESULTS

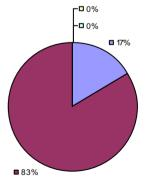
Student Growth

Local measures results not shown due to suppression*

Other measures results not shown due to suppression*

Overall Composite





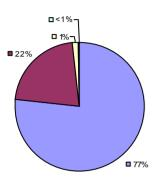
^{*} Data is suppressed if 100% of teachers/principals received the same rating or if the total teachers/principals in an LEA is less than five.

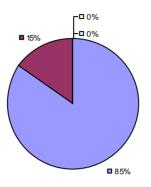
Student Growth

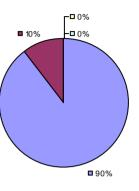
owth Local Measures

Other measures results not shown due to suppression*

Overall Composite







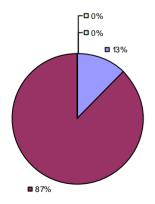
2014-15 PRINCIPAL EVALUATION RESULTS

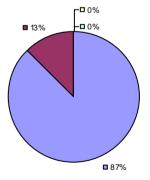
Student Growth

Local measures results not shown due to suppression*

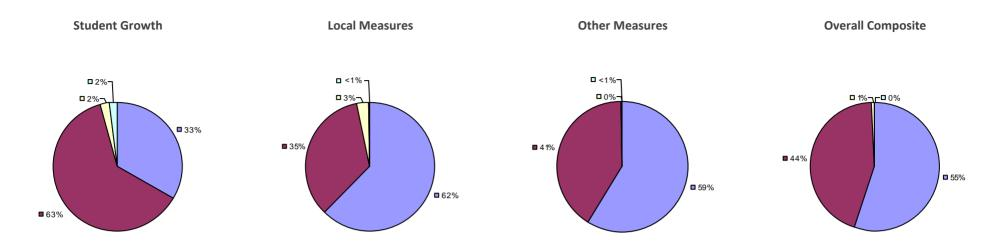
Other measures results not shown due to suppression*

Overall Composite

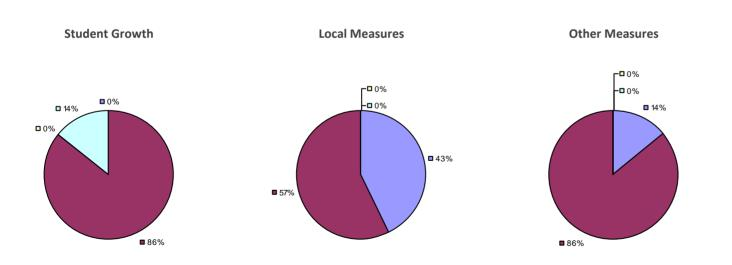




^{*} Data is suppressed if 100% of teachers/principals received the same rating or if the total teachers/principals in an LEA is less than five.



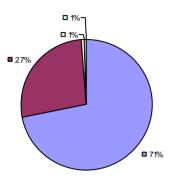
2014-15 PRINCIPAL EVALUATION RESULTS



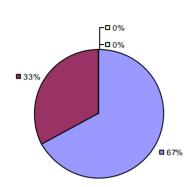
Overall composite not shown due to suppression*

^{*} Data is suppressed if 100% of teachers/principals received the same rating or if the total teachers/principals in an LEA is less than five.

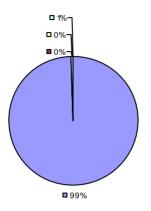
Student Growth



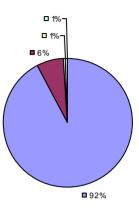
Local Measures



Other Measures



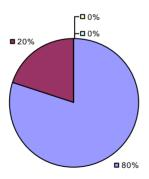
Overall Composite



2014-15 PRINCIPAL EVALUATION RESULTS

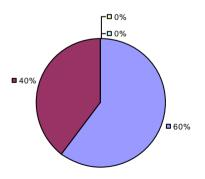
Student growth results not shown due to suppression*

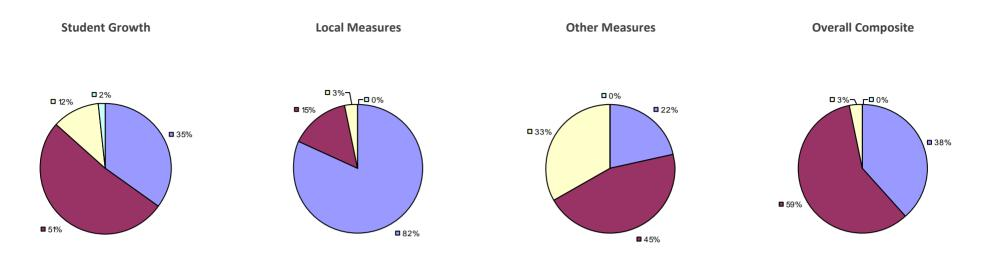




Other measures results not shown due to suppression*

Overall Composite





NORTH COLONIE CSD Education Law 3012-c

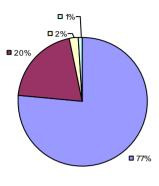


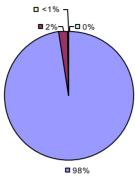


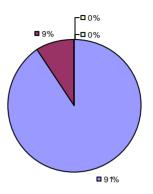
Local Measures

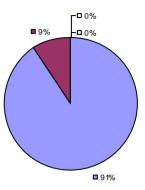
Other Measures

Overall Composite

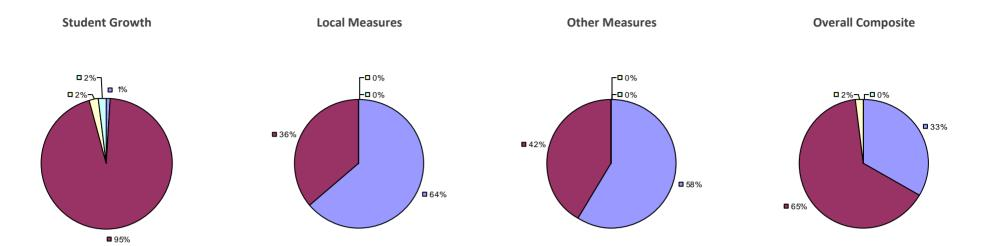








NORTH GREENBUSH COMN SD (WILLIAMS)	Education Law 3012-c
2014-15 TEACHER EVALUATION RESULTS NOT SHOWN DUE TO SUPPRESSION*	
2014-15 PRINCIPAL EVALUATION RESULTS NOT SUBMITTED	

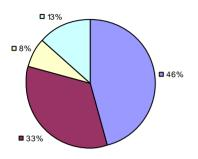


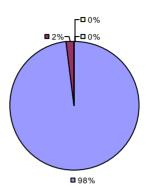
Student Growth

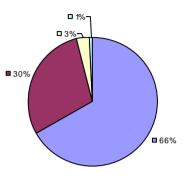
Local measures results not shown due to suppression*

Other Measures

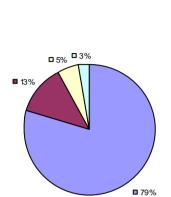
Overall Composite

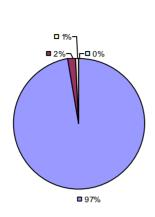




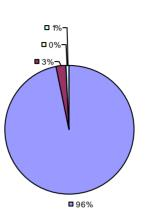


Student Growth

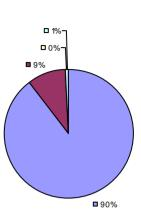




Local Measures



Other Measures



Overall Composite

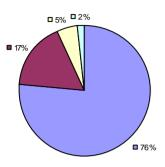


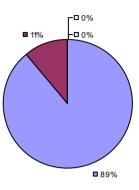
Student Growth

Local measures results not shown due to suppression*

Other measures results not shown due to suppression*

Overall Composite





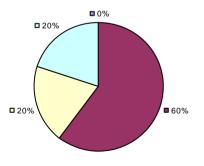
2014-15 PRINCIPAL EVALUATION RESULTS

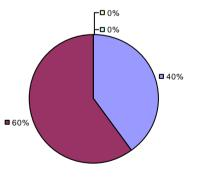
Student Growth

Local measures results not shown due to suppression*

Other measures results not shown due to suppression*

Overall Composite

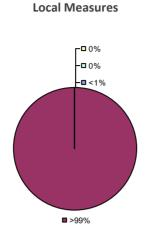


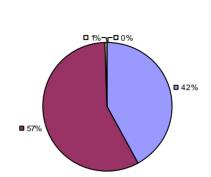


^{*} Data is suppressed if 100% of teachers/principals received the same rating or if the total teachers/principals in an LEA is less than five.

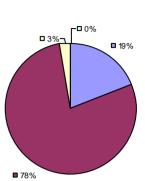
Student Growth

32%





Other Measures



Overall Composite

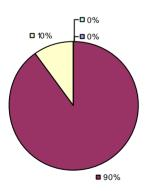
2014-15 PRINCIPAL EVALUATION RESULTS

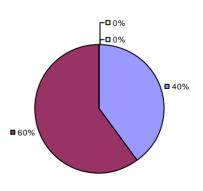


Local measures results not shown due to suppression*

Other Measures

Overall composite not shown due to suppression*





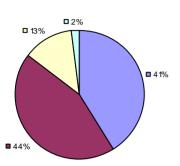
^{*} Data is suppressed if 100% of teachers/principals received the same rating or if the total teachers/principals in an LEA is less than five.

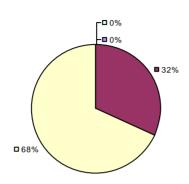
Student Growth

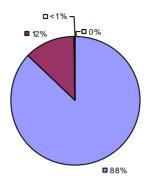
Local Measures

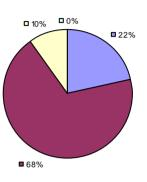
Other Measures

Overall Composite



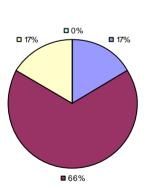




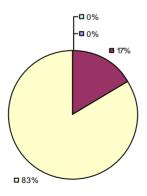


2014-15 PRINCIPAL EVALUATION RESULTS

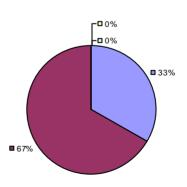
Student Growth



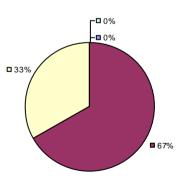
Local Measures



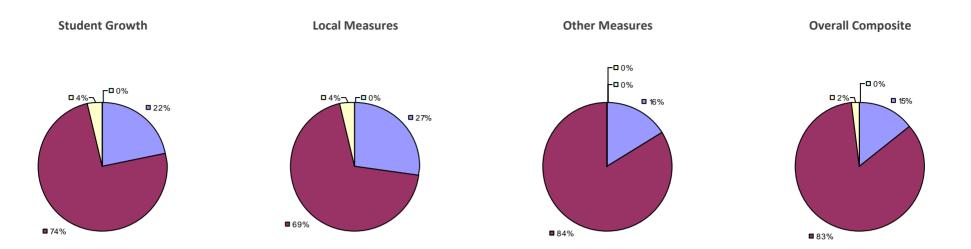
Other Measures



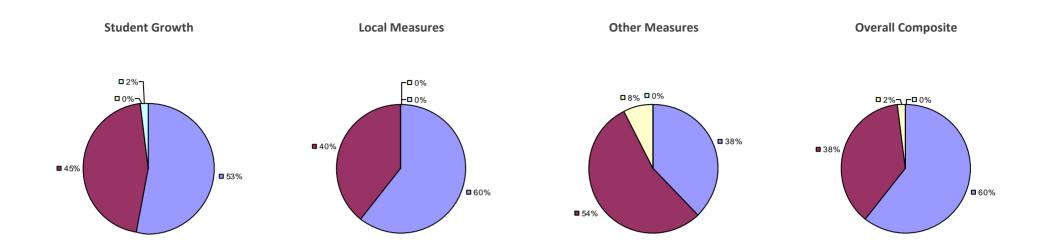
Overall Composite



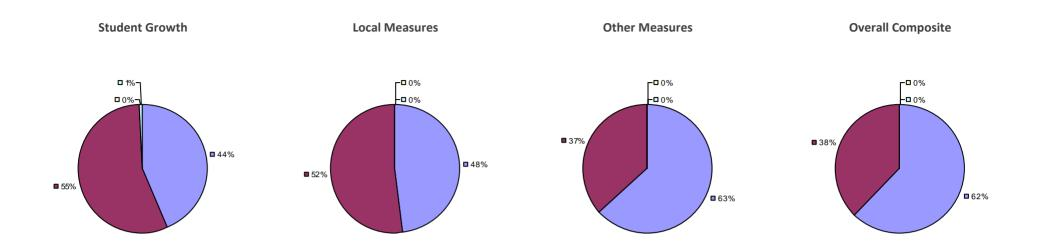
^{*} Data is suppressed if 100% of teachers/principals received the same rating or if the total teachers/principals in an LEA is less than five.



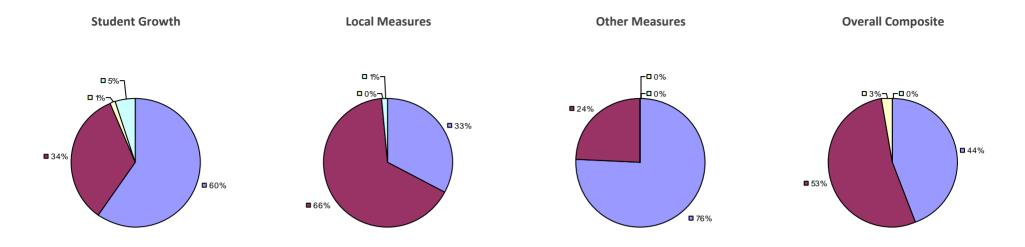
NORTHEAST CSD Education Law 3012-c

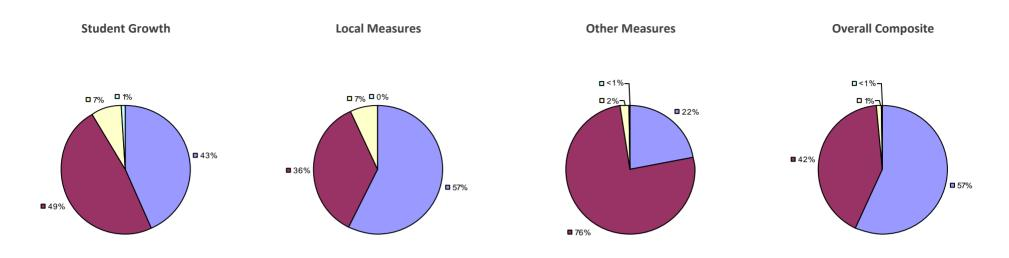


NORTHEASTERN CLINTON CSD Education Law 3012-c

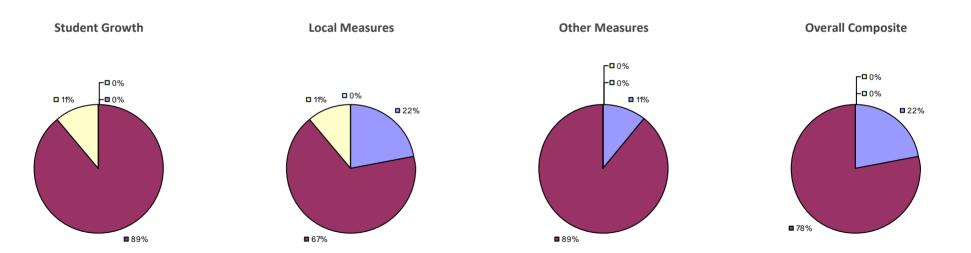


2014-15 PRINCIPAL EVALUATION RESULTS NOT SUBMITTED



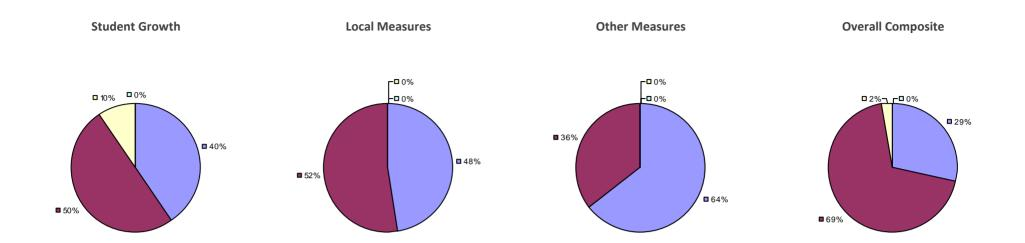


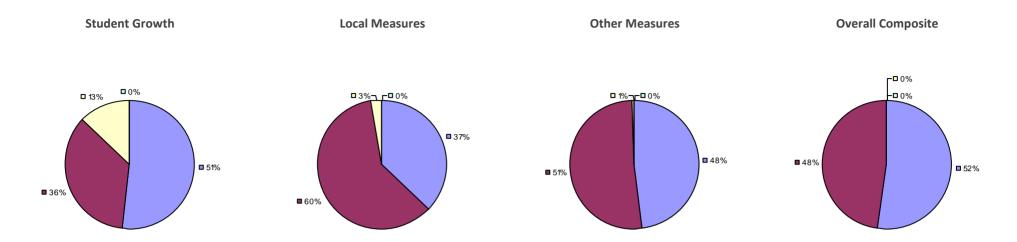
2014-15 PRINCIPAL EVALUATION RESULTS



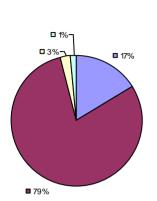
^{*} Data is suppressed if 100% of teachers/principals received the same rating or if the total teachers/principals in an LEA is less than five.

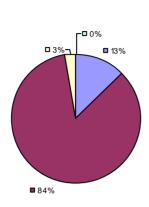
NORTHVILLE CSD Education Law 3012-c



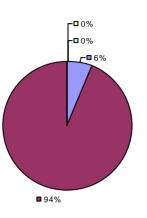


Student Growth

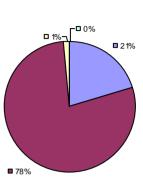




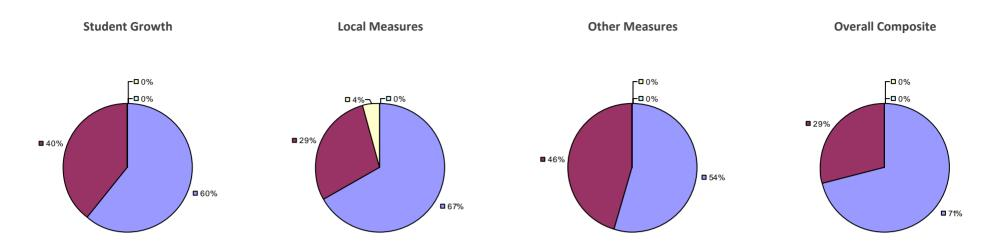
Local Measures



Other Measures



Overall Composite

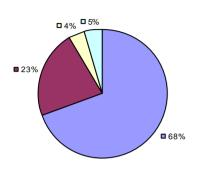


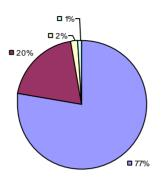


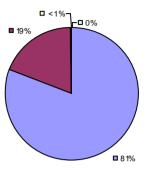
Local Measures

Other measures results not shown due to suppression*

Overall Composite







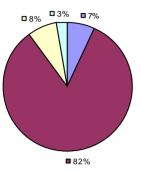


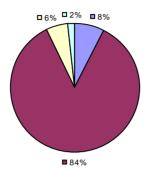
Student Growth

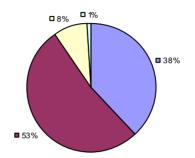
Local Measures

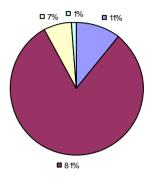
Other Measures

Overall Composite



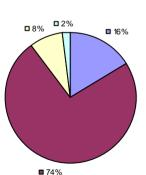




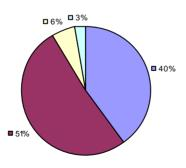


2014-15 PRINCIPAL EVALUATION RESULTS

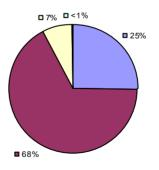
Student Growth



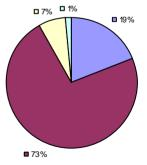
Local Measures



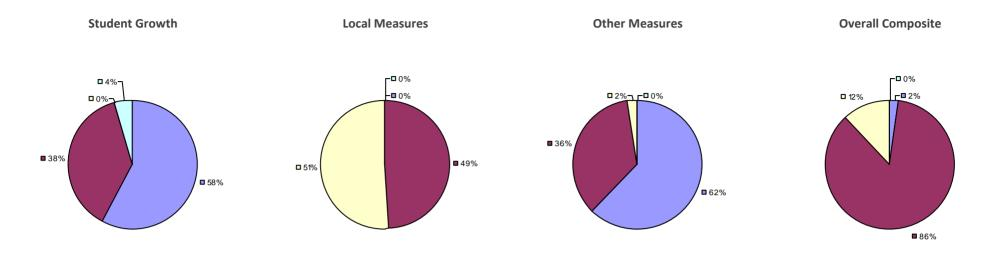
Other Measures



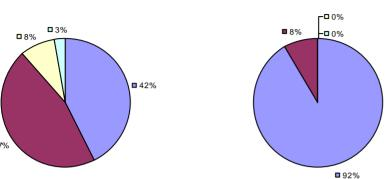
Overall Composite



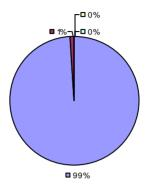
^{*} Data is suppressed if 100% of teachers/principals received the same rating or if the total teachers/principals in an LEA is less than five.



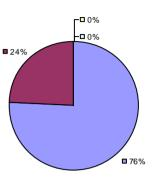
Student Growth



Other Measures

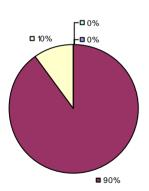


Overall Composite



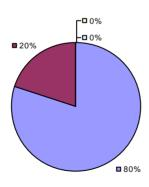
2014-15 PRINCIPAL EVALUATION RESULTS

Student Growth



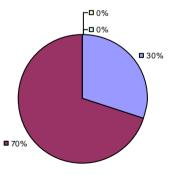
Local Measures

Local Measures



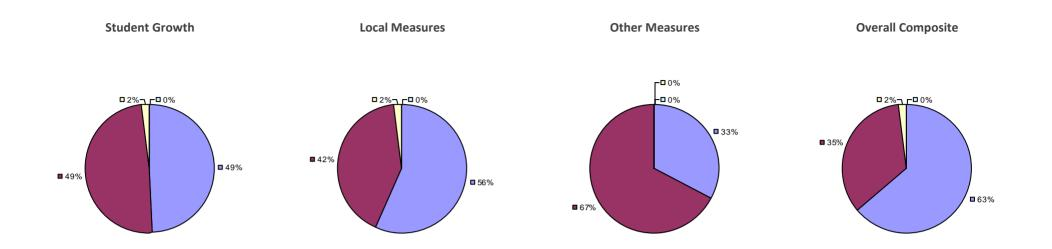
Other measures results not shown due to suppression*

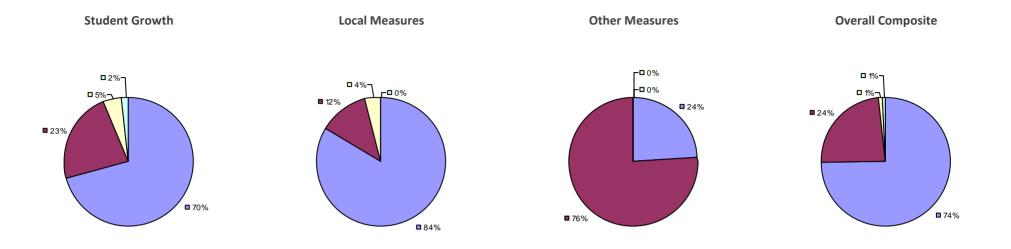
Overall Composite



^{*} Data is suppressed if 100% of teachers/principals received the same rating or if the total teachers/principals in an LEA is less than five.

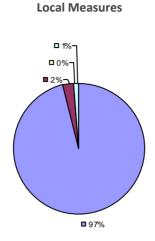
ODESSA-MONTOUR CSD Education Law 3012-c

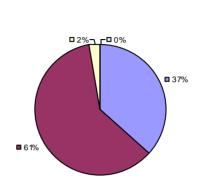




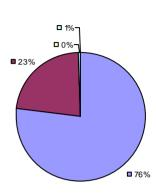
Student Growth

7% 3%





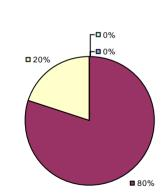
Other Measures



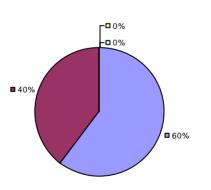
Overall Composite

2014-15 PRINCIPAL EVALUATION RESULTS

Student Growth



Local measures results not shown due to suppression*



Other Measures

0% -0%

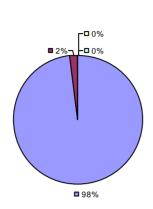
■80%

Overall Composite

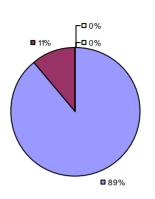
^{*} Data is suppressed if 100% of teachers/principals received the same rating or if the total teachers/principals in an LEA is less than five.

Student Growth

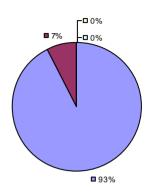
19%



Local Measures

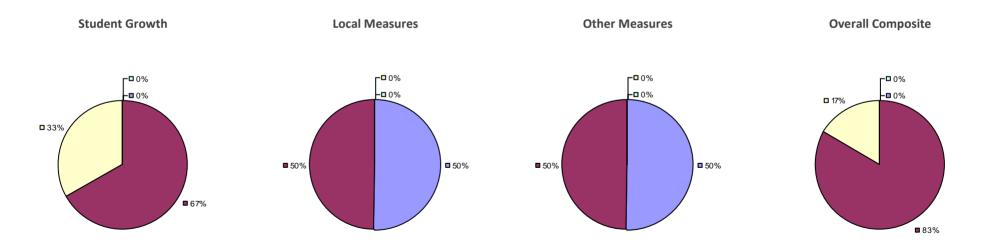


Other Measures



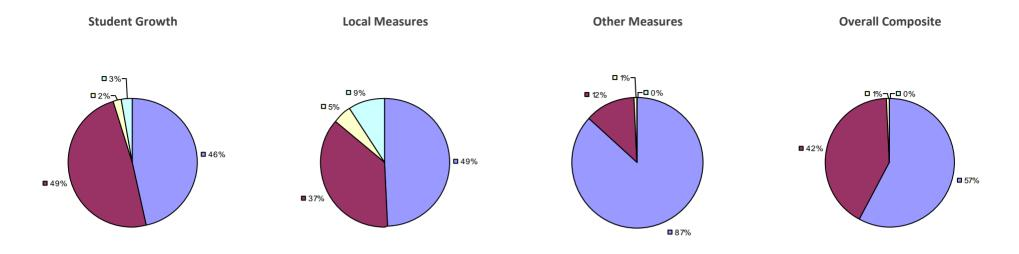
Overall Composite

2014-15 PRINCIPAL EVALUATION RESULTS





^{*} Data is suppressed if 100% of teachers/principals received the same rating or if the total teachers/principals in an LEA is less than five.

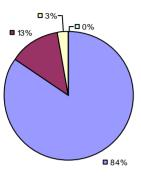


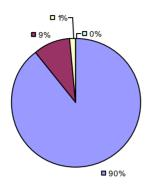
Student Growth

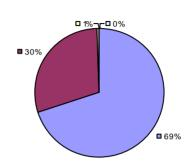
Local Measures

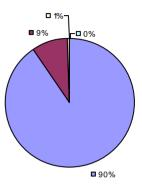
Other Measures

Overall Composite









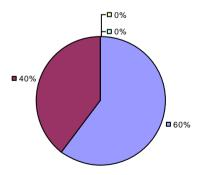
2014-15 PRINCIPAL EVALUATION RESULTS

Student growth results not shown due to suppression*

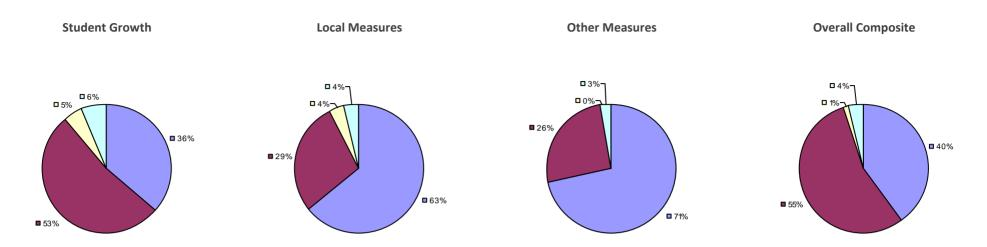
Local measures results not shown due to suppression*

Other measures results not shown due to suppression*

Overall Composite



^{*} Data is suppressed if 100% of teachers/principals received the same rating or if the total teachers/principals in an LEA is less than five.

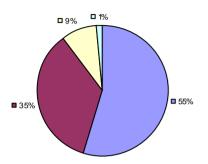


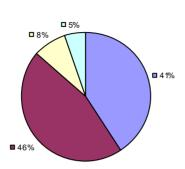
Student Growth

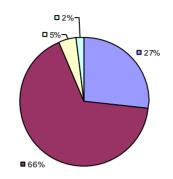


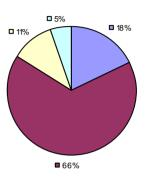
Other Measures

Overall Composite



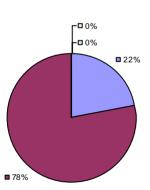




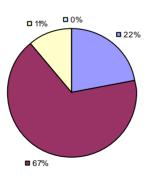


2014-15 PRINCIPAL EVALUATION RESULTS

Student Growth

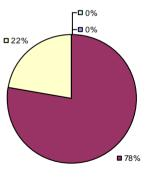






Other measures results not shown due to suppression*

Overall Composite



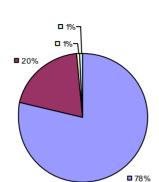
^{*} Data is suppressed if 100% of teachers/principals received the same rating or if the total teachers/principals in an LEA is less than five.

14%

2014-15 TEACHER EVALUATION RESULTS

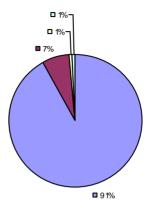
Student Growth

3%

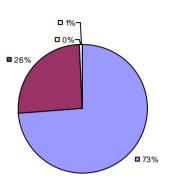


Local Measures

Other Measures



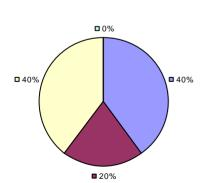
Overall Composite



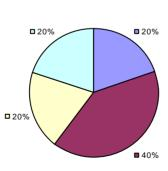
2014-15 PRINCIPAL EVALUATION RESULTS

Student Growth

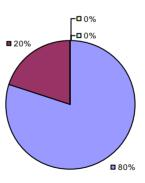
57%



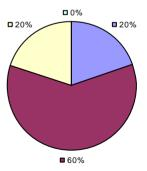




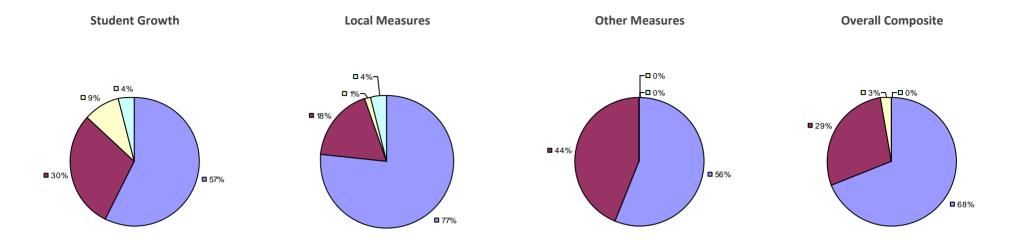
Other Measures



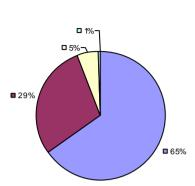
Overall Composite



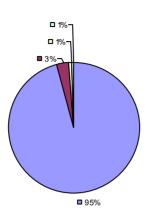
^{*} Data is suppressed if 100% of teachers/principals received the same rating or if the total teachers/principals in an LEA is less than five.



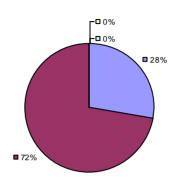
Student Growth



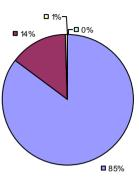
Local Measures



Other Measures



Overall Composite



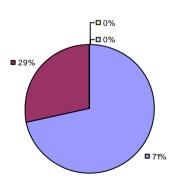
2014-15 PRINCIPAL EVALUATION RESULTS

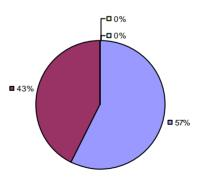
Student Growth

Local measures results not shown due to suppression*

Other Measures

Overall composite not shown due to suppression*

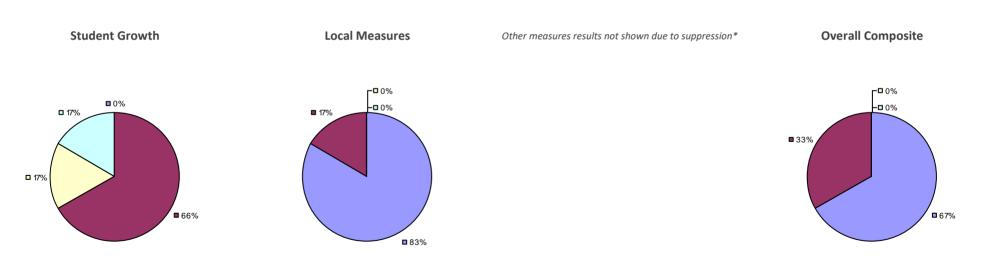




^{*} Data is suppressed if 100% of teachers/principals received the same rating or if the total teachers/principals in an LEA is less than five.

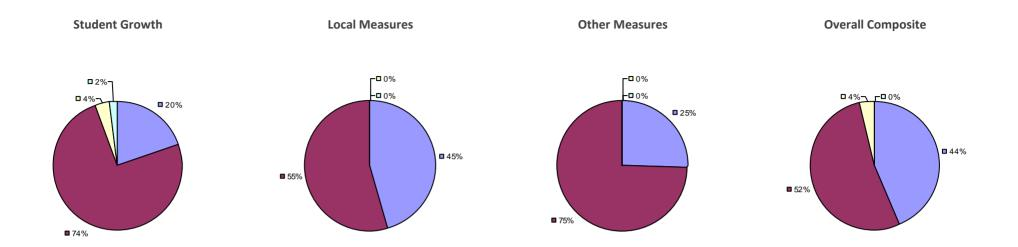
Overall Composite Student Growth Local Measures Other Measures -□0% **-**□0% **2**% -□ 0% -□0% **□**<1% **¬,−□** 0% **2**0% ■ 30% **40% 43**% **60% 35**% ■ 82%

2014-15 PRINCIPAL EVALUATION RESULTS

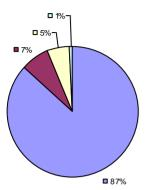


^{*} Data is suppressed if 100% of teachers/principals received the same rating or if the total teachers/principals in an LEA is less than five.

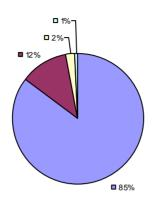
ORISKANY CSD Education Law 3012-c



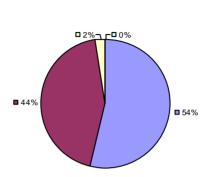
Student Growth



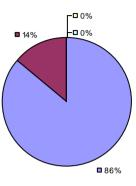
Local Measures



Other Measures

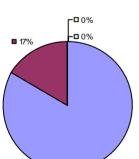


Overall Composite



2014-15 PRINCIPAL EVALUATION RESULTS

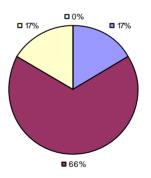
Student Growth



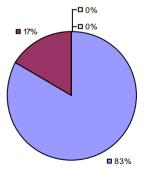
■ 83%

Local measures results not shown due to suppression*

Other Measures

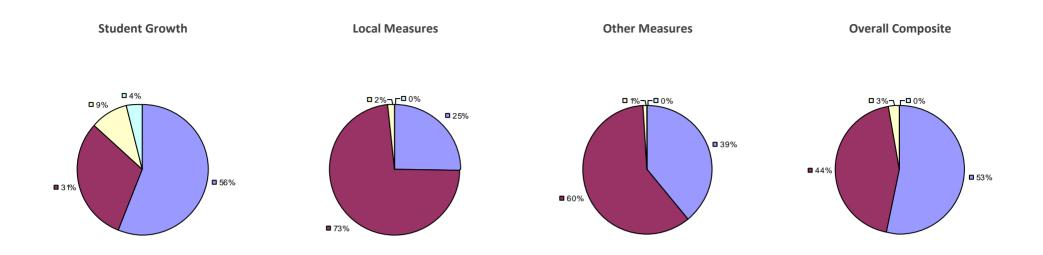


Overall Composite

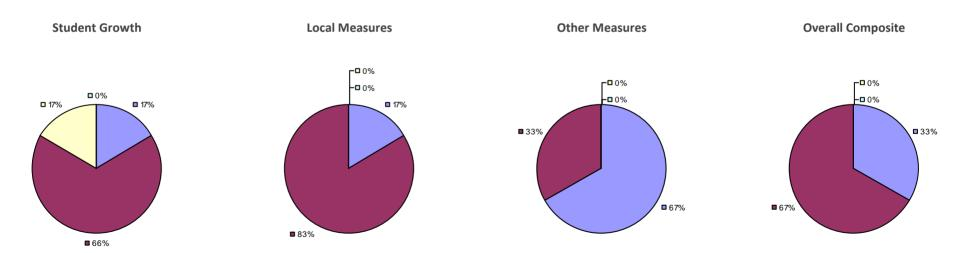


^{*} Data is suppressed if 100% of teachers/principals received the same rating or if the total teachers/principals in an LEA is less than five.

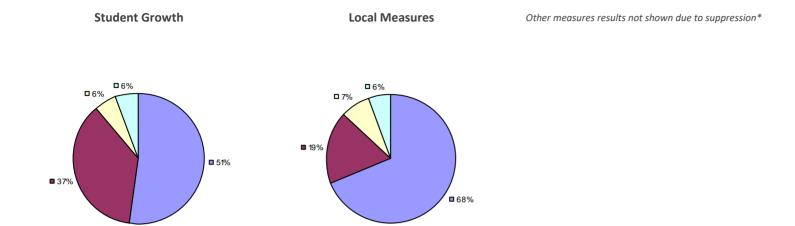
OSSINING UFSD Education Law 3012-c

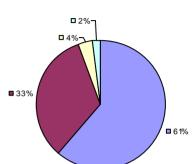


2014-15 PRINCIPAL EVALUATION RESULTS



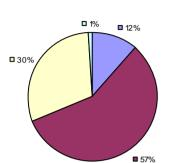
^{*} Data is suppressed if 100% of teachers/principals received the same rating or if the total teachers/principals in an LEA is less than five.



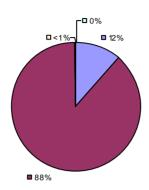


Overall Composite

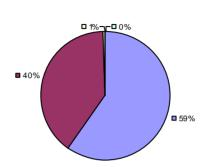
Student Growth



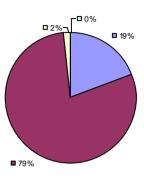
Local Measures



Other Measures

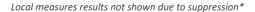


Overall Composite



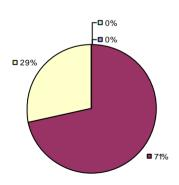
2014-15 PRINCIPAL EVALUATION RESULTS

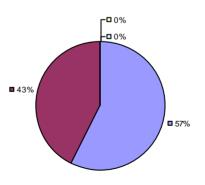
Student Growth



Other Measures

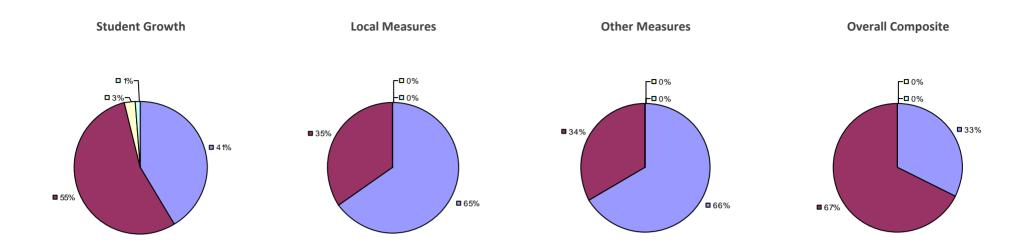
Overall composite not shown due to suppression*

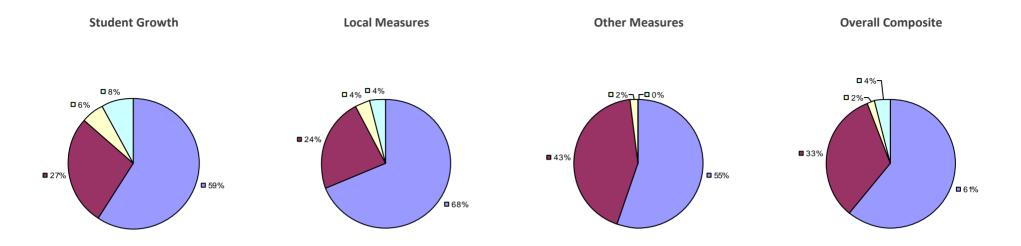




^{*} Data is suppressed if 100% of teachers/principals received the same rating or if the total teachers/principals in an LEA is less than five.

OTEGO-UNADILLA CSD Education Law 3012-c





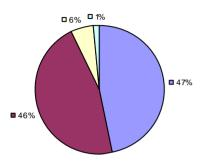
OWEGO-APALACHIN CSD Education Law 3012-c

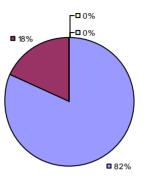
Student Growth

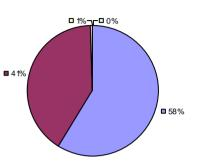
Local measures results not shown due to suppression*

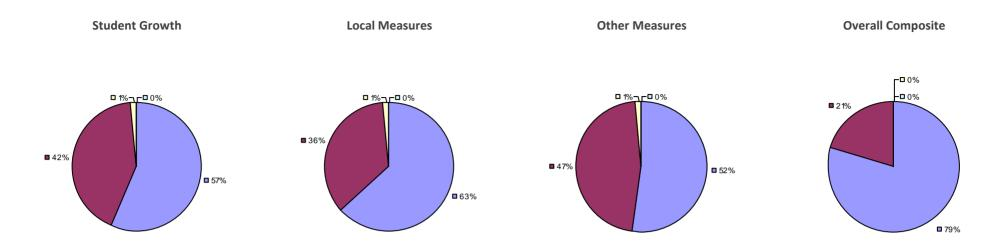
Other Measures

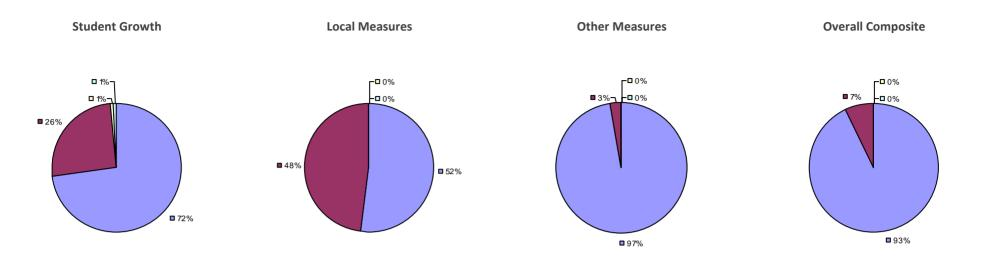
Overall Composite









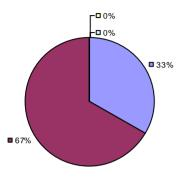


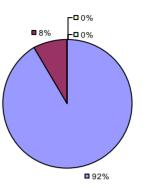
Student Growth

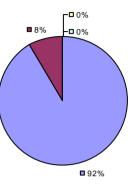
Local measures results not shown due to suppression*

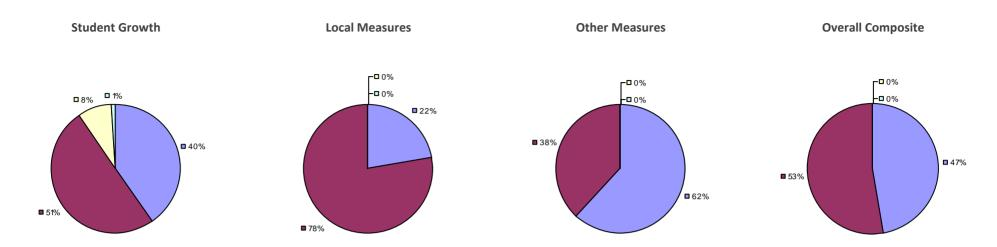
Other Measures

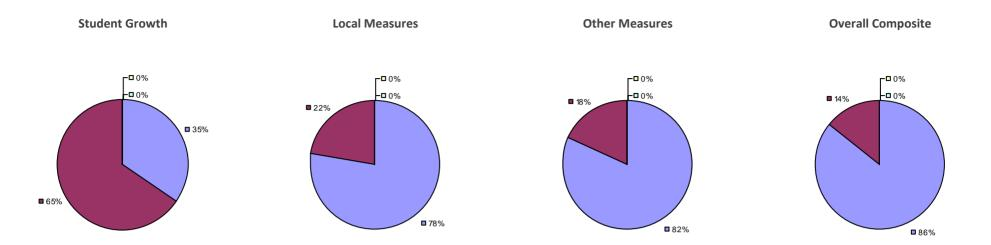
Overall Composite









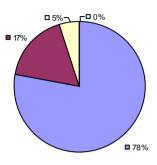


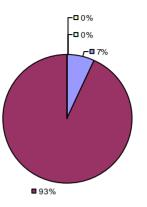
Student Growth

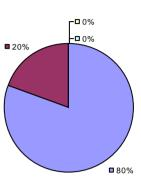
Local measures results not shown due to suppression*

Other Measures

Overall Composite







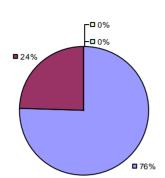
Student Growth

20%

48%

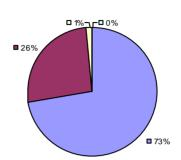
18%

14%

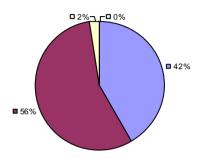


Local Measures

Other Measures

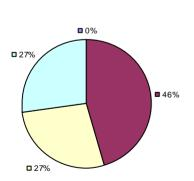


Overall Composite

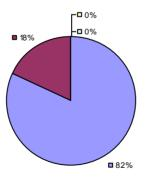


2014-15 PRINCIPAL EVALUATION RESULTS

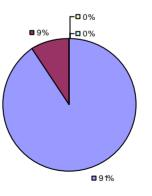
Student Growth



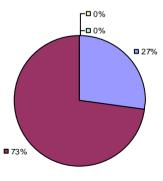
Local Measures



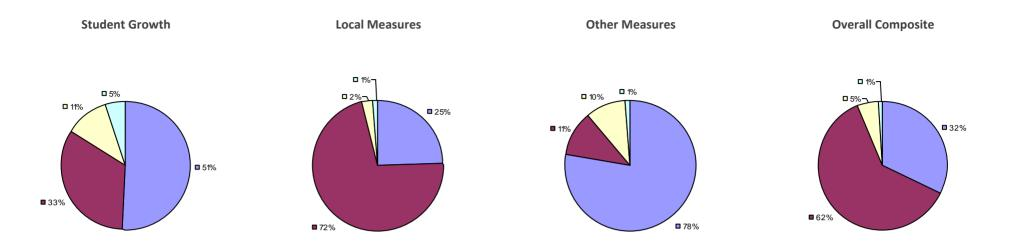
Other Measures

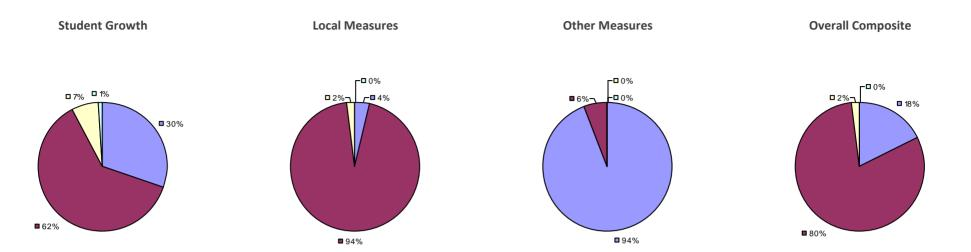


Overall Composite



^{*} Data is suppressed if 100% of teachers/principals received the same rating or if the total teachers/principals in an LEA is less than five.



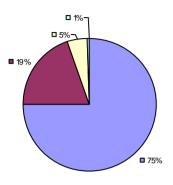


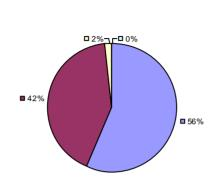
Student Growth

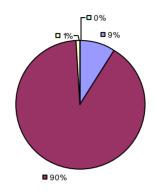


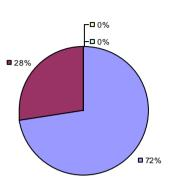
Other Measures

Overall Composite



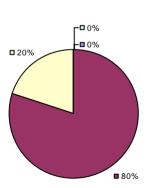




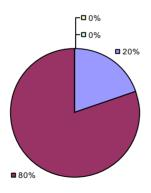


2014-15 PRINCIPAL EVALUATION RESULTS

Student Growth

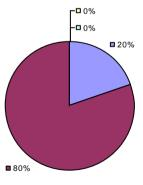


Local Measures



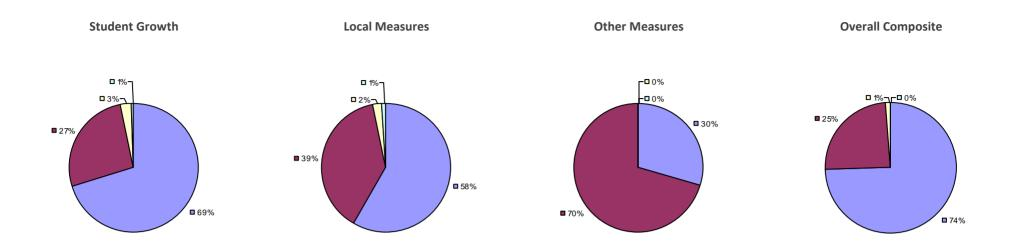
Other measures results not shown due to suppression*

Overall Composite



^{*} Data is suppressed if 100% of teachers/principals received the same rating or if the total teachers/principals in an LEA is less than five.

PEEKSKILL CITY SD Education Law 3012-c



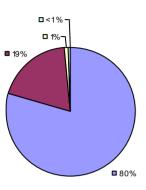
2014-15 PRINCIPAL EVALUATION RESULTS NOT SUBMITTED

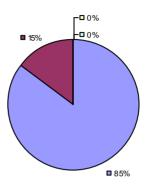
Student Growth

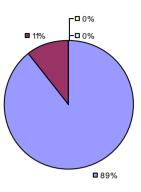
Local measures results not shown due to suppression*

Other Measures

Overall Composite







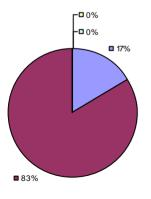
2014-15 PRINCIPAL EVALUATION RESULTS

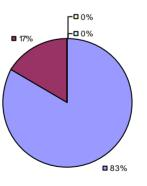
Student Growth

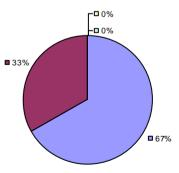
Local measures results not shown due to suppression*

Other Measures

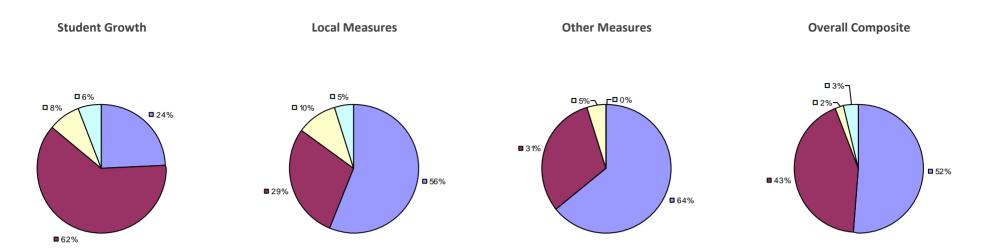
Overall Composite

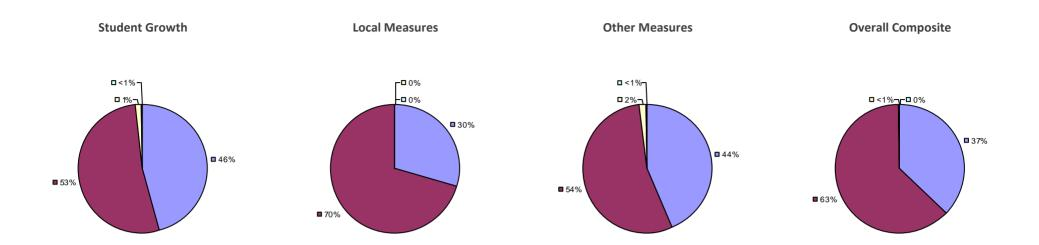






^{*} Data is suppressed if 100% of teachers/principals received the same rating or if the total teachers/principals in an LEA is less than five.

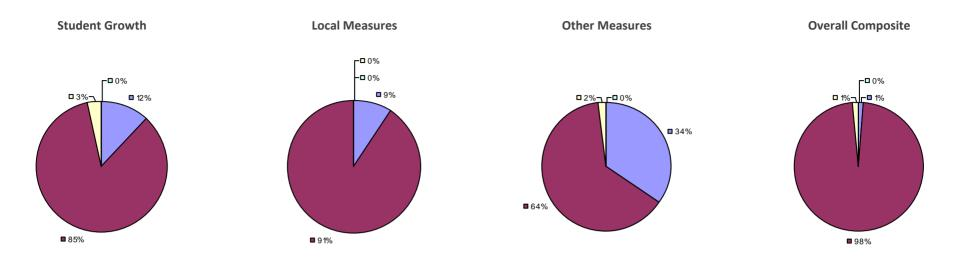




2014-15 PRINCIPAL EVALUATION RESULTS



^{*} Data is suppressed if 100% of teachers/principals received the same rating or if the total teachers/principals in an LEA is less than five.

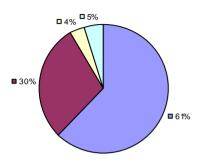


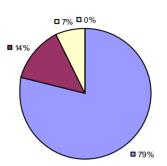
Student Growth

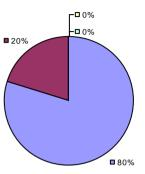
Local measures results not shown due to suppression*

Other Measures

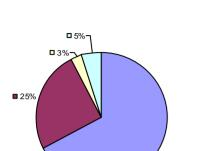
Overall Composite







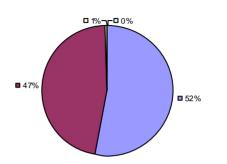
Student Growth

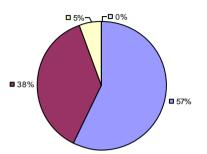


Local measures results not shown due to suppression*

Other Measures

Overall Composite



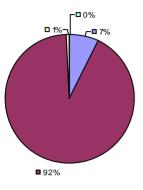


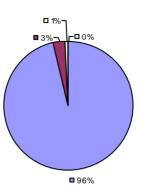
Student Growth

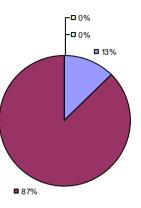
Local measures results not shown due to suppression*

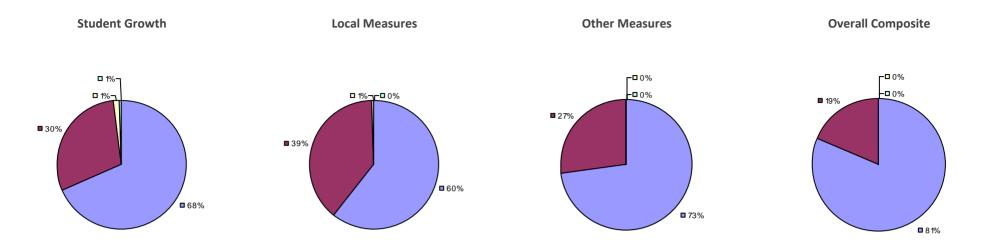
Other Measures

Overall Composite

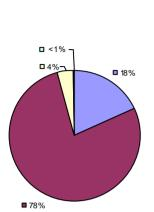


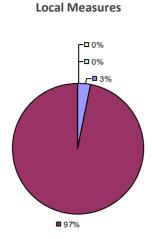


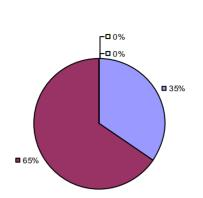




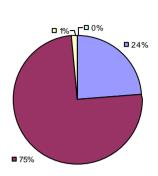
Student Growth







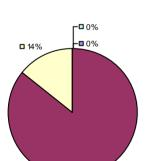
Other Measures



Overall Composite

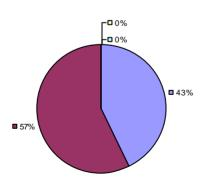
2014-15 PRINCIPAL EVALUATION RESULTS

Student Growth



■86%

Local measures results not shown due to suppression*

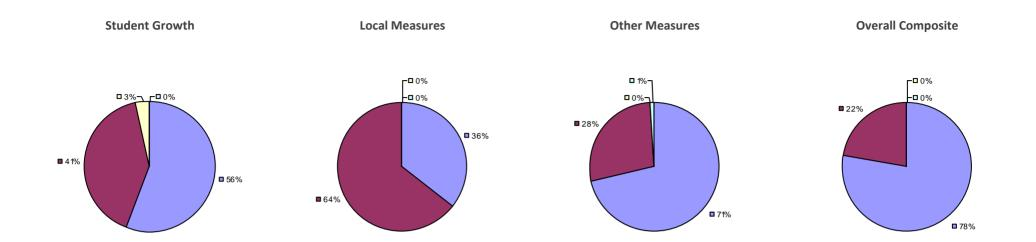


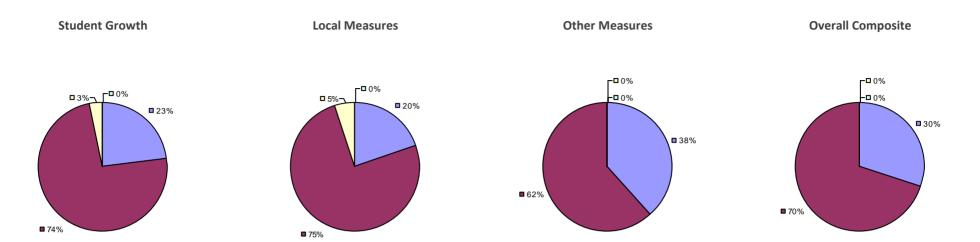
Other Measures

Overall composite not shown due to suppression*

^{*} Data is suppressed if 100% of teachers/principals received the same rating or if the total teachers/principals in an LEA is less than five.

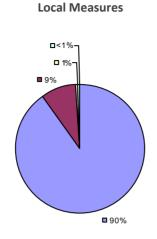
PINE PLAINS CSD Education Law 3012-c

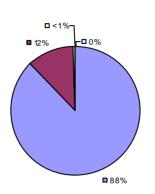




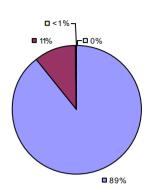
Student Growth

1% 3 3% 1 45%



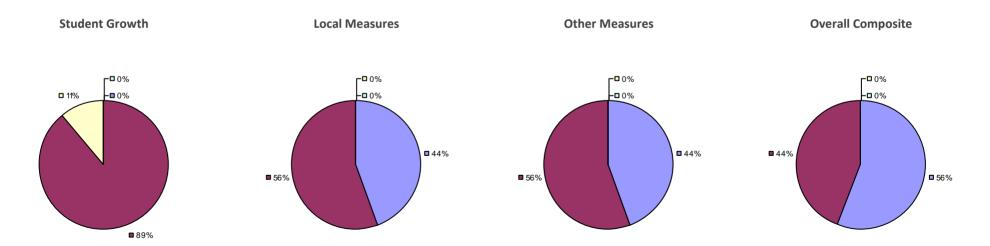


Other Measures



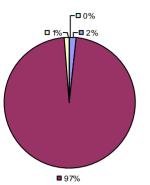
Overall Composite

2014-15 PRINCIPAL EVALUATION RESULTS

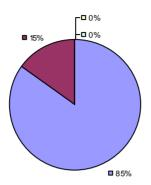


^{*} Data is suppressed if 100% of teachers/principals received the same rating or if the total teachers/principals in an LEA is less than five.

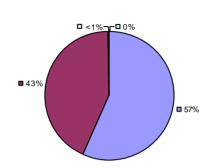
Student Growth



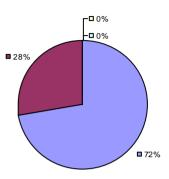
Local Measures



Other Measures



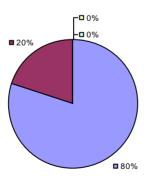
Overall Composite



2014-15 PRINCIPAL EVALUATION RESULTS

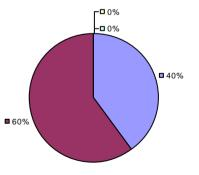
Student growth results not shown due to suppression*





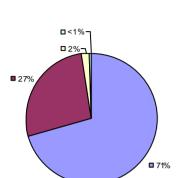
Other measures results not shown due to suppression*

Overall Composite

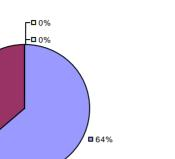


^{*} Data is suppressed if 100% of teachers/principals received the same rating or if the total teachers/principals in an LEA is less than five.

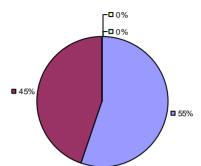
Student Growth



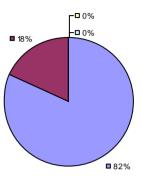
Local Measures



Other Measures

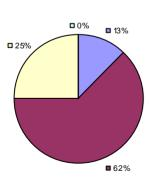


Overall Composite

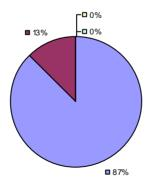


2014-15 PRINCIPAL EVALUATION RESULTS

Student Growth

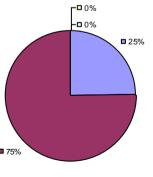


Local Measures



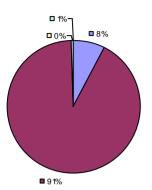
Other measures results not shown due to suppression*



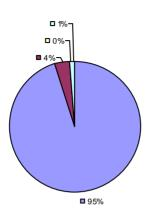


^{*} Data is suppressed if 100% of teachers/principals received the same rating or if the total teachers/principals in an LEA is less than five.

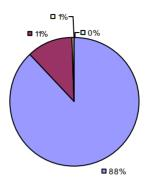
Student Growth



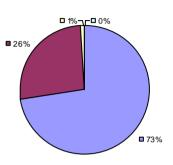
Local Measures



Other Measures



Overall Composite



2014-15 PRINCIPAL EVALUATION RESULTS

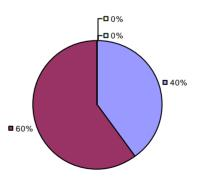
Student growth results not shown due to suppression*

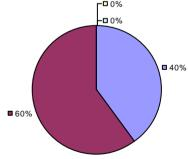
Local measures results not shown due to suppression*

Other Measures

-□ 0%

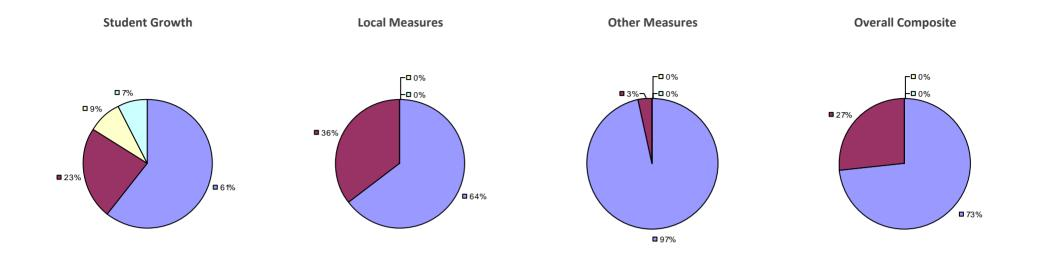
Overall Composite





^{*} Data is suppressed if 100% of teachers/principals received the same rating or if the total teachers/principals in an LEA is less than five.

PLEASANTVILLE UFSD Education Law 3012-c



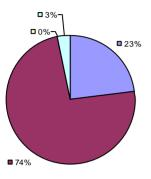
POCANTICO HILLS CSD Education Law 3012-c

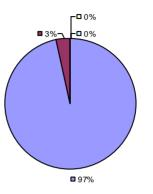


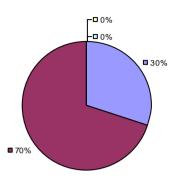
Local measures results not shown due to suppression*

Other Measures

Overall Composite





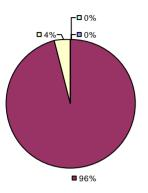


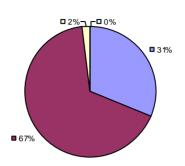
Student Growth

Local measures results not shown due to suppression*

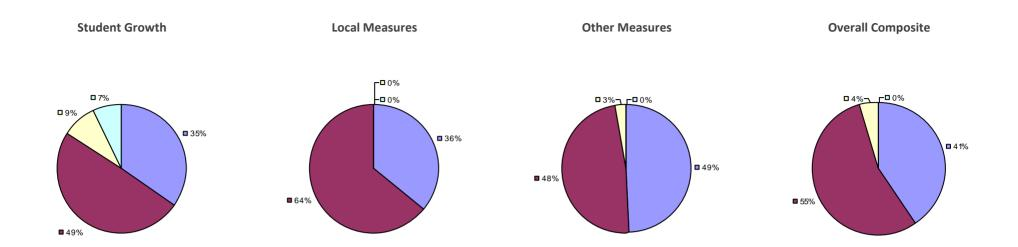
Other Measures

Overall composite not shown due to suppression*





PORT BYRON CSD Education Law 3012-c

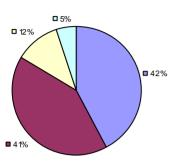


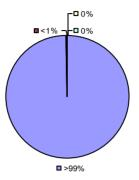
Student Growth

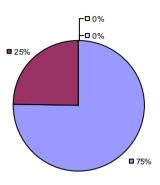
Local measures results not shown due to suppression*

Other Measures

Overall Composite







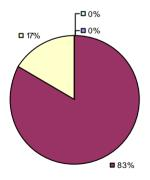
2014-15 PRINCIPAL EVALUATION RESULTS

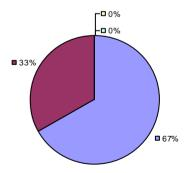
Student Growth

Local measures results not shown due to suppression*

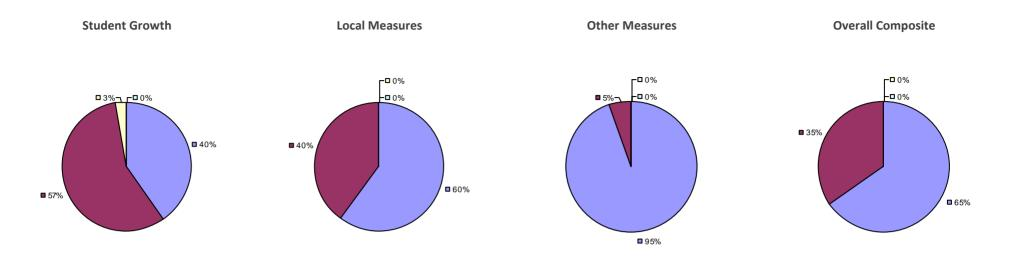
Other measures results not shown due to suppression*

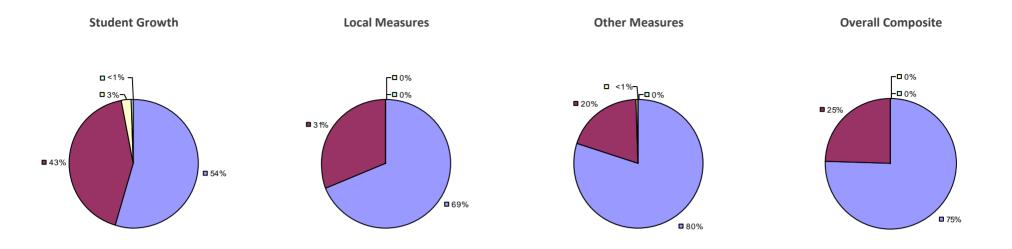
Overall Composite



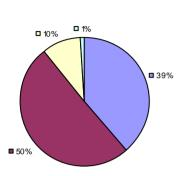


^{*} Data is suppressed if 100% of teachers/principals received the same rating or if the total teachers/principals in an LEA is less than five.

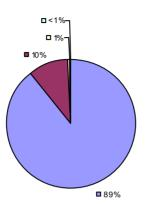




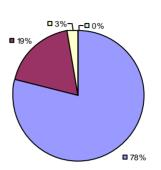
Student Growth



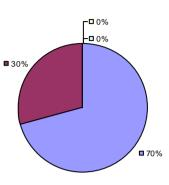
Local Measures



Other Measures

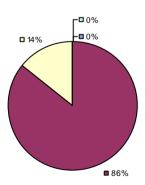


Overall Composite

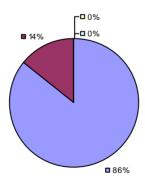


2014-15 PRINCIPAL EVALUATION RESULTS

Student Growth

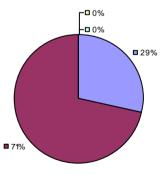


Local Measures

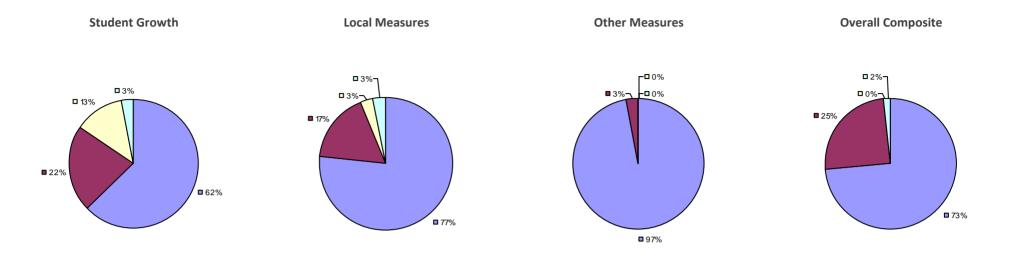


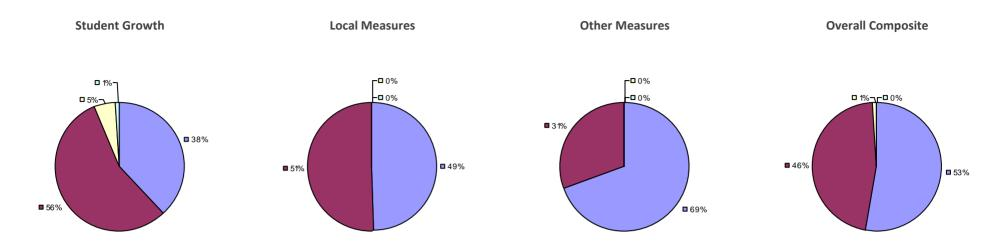
Other measures results not shown due to suppression*

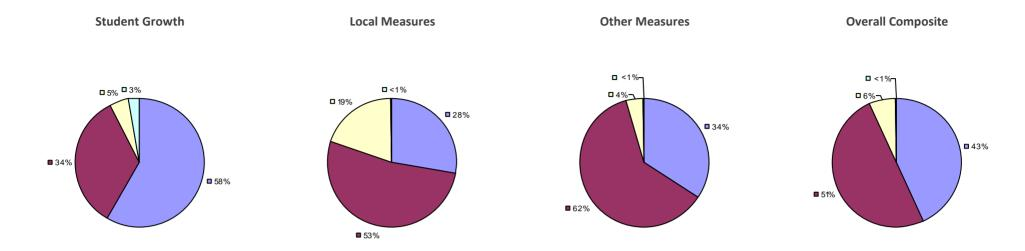
Overall Composite



^{*} Data is suppressed if 100% of teachers/principals received the same rating or if the total teachers/principals in an LEA is less than five.







2014-15 PRINCIPAL EVALUATION RESULTS NOT SUBMITTED

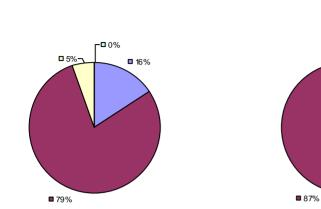
Local Measures

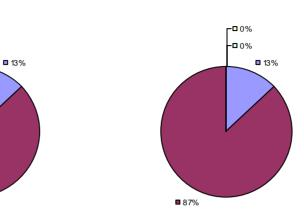
┌□ 0%

-0%

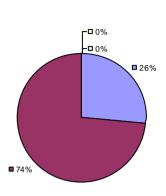
2014-15 TEACHER EVALUATION RESULTS

Student Growth





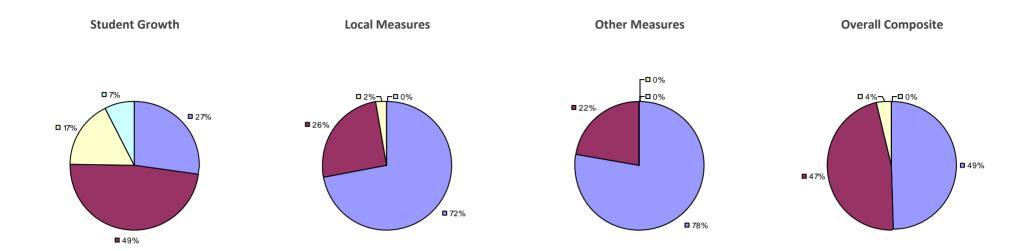
Other Measures

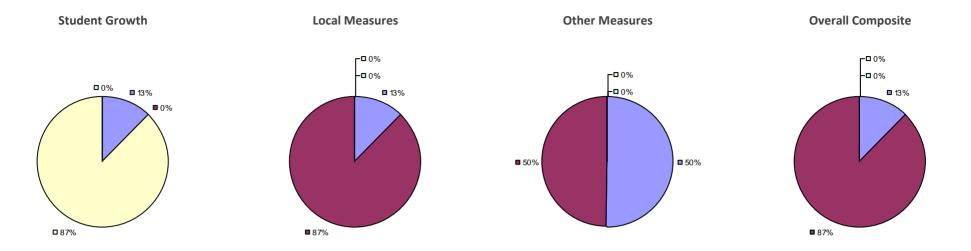


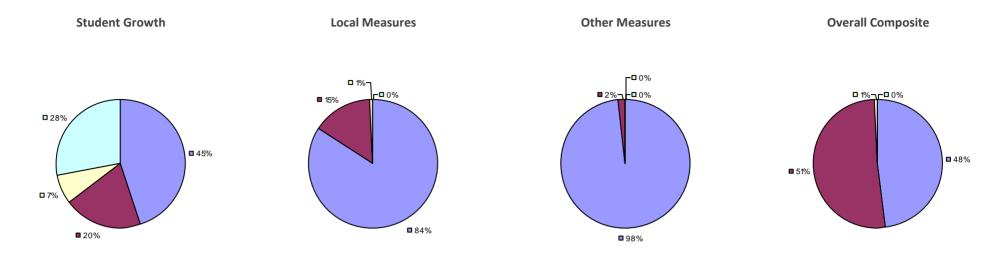
Overall Composite

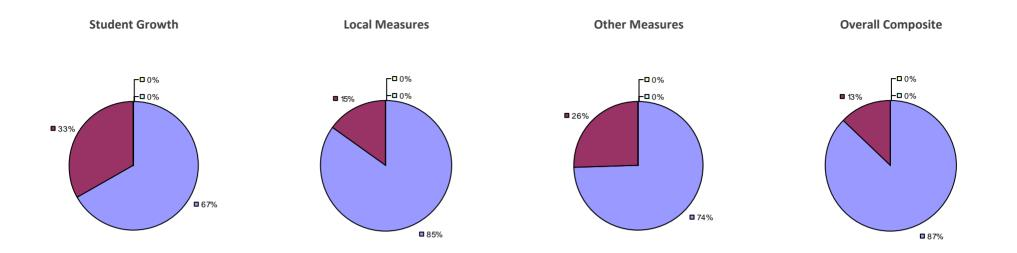
2014-15 PRINCIPAL EVALUATION RESULTS NOT SUBMITTED

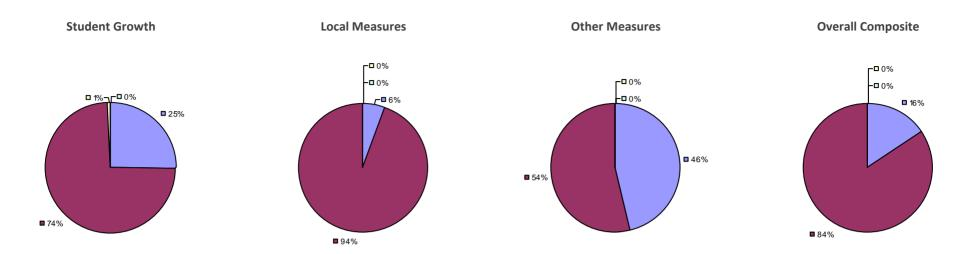
PULASKI CSD Education Law 3012-c

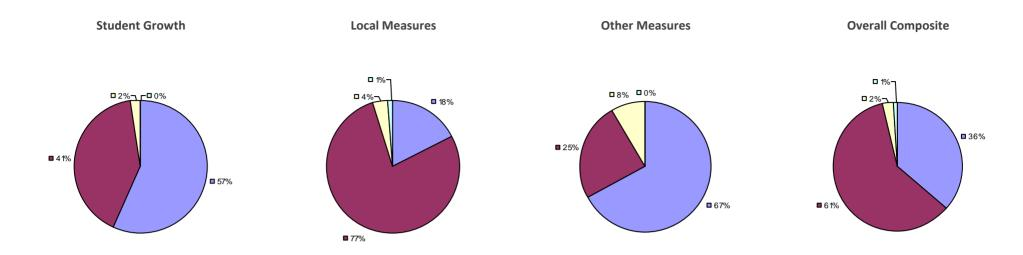




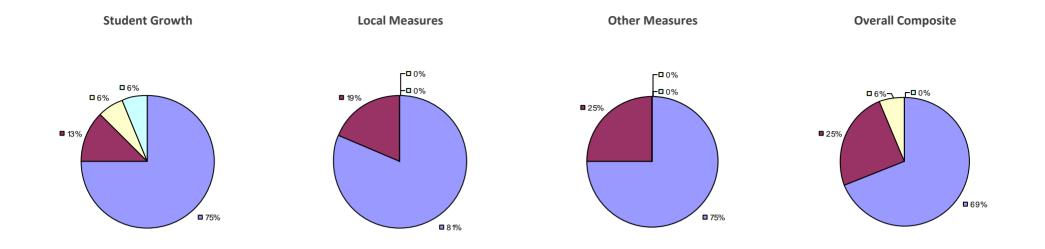




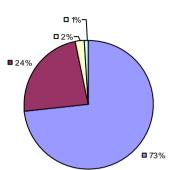




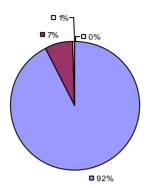
QUOGUE UFSD Education Law 3012-c



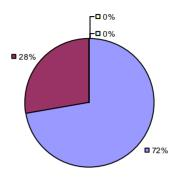
Student Growth



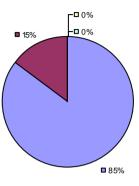
Local Measures



Other Measures



Overall Composite

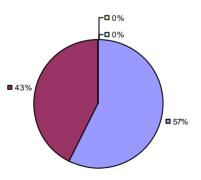


2014-15 PRINCIPAL EVALUATION RESULTS

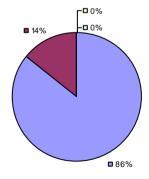
Student growth results not shown due to suppression*

Local measures results not shown due to suppression*





Overall Composite



^{*} Data is suppressed if 100% of teachers/principals received the same rating or if the total teachers/principals in an LEA is less than five.

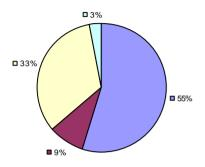
RANDOLPH ACAD UFSD Education Law 3012-c

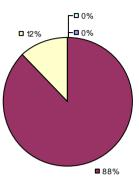
Student Growth

Local measures results not shown due to suppression*

Other measures results not shown due to suppression*

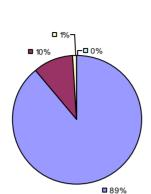
Overall Composite



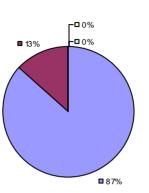


Student Growth

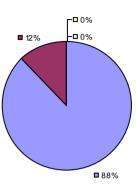
■ 20% ■ 20%



Local Measures



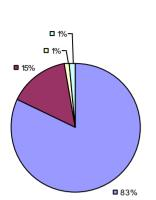
Other Measures

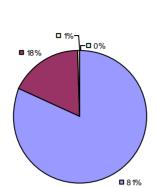


Overall Composite

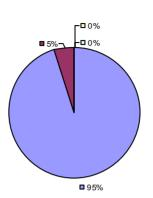
2014-15 PRINCIPAL EVALUATION RESULTS NOT SUBMITTED

Student Growth

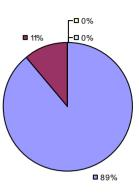




Local Measures



Other Measures



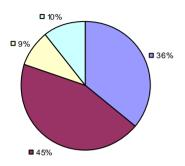
Overall Composite

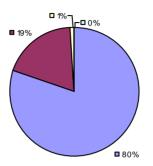
Student Growth

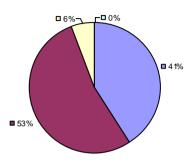
Local measures results not shown due to suppression*

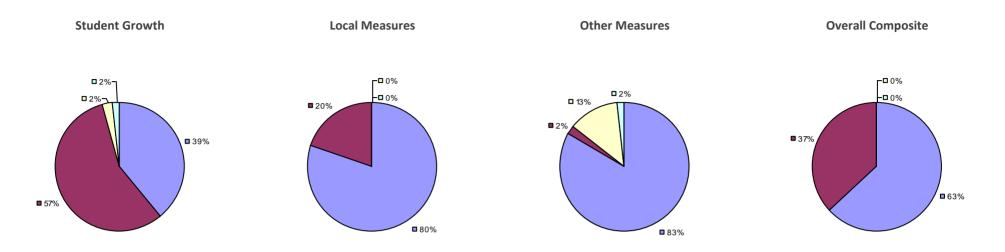
Other Measures

Overall Composite

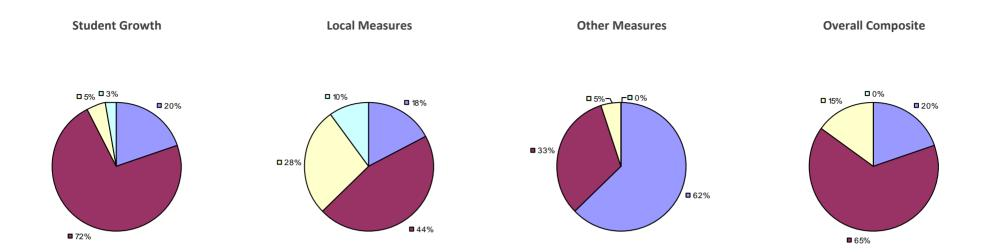


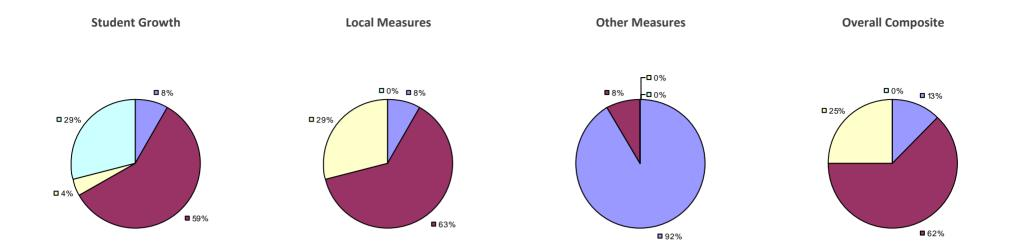




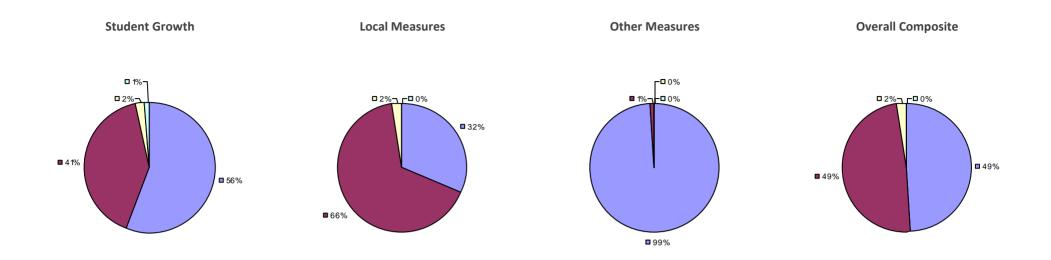


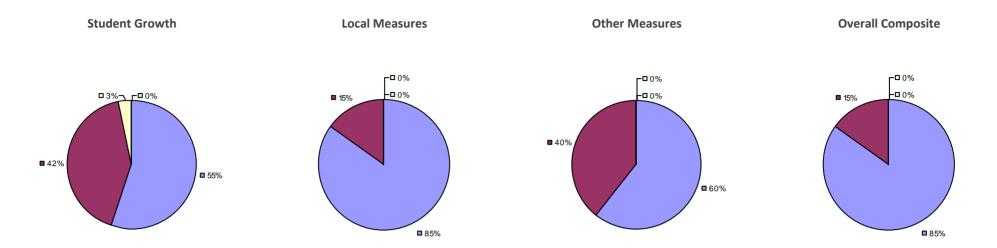
REMSEN CSD Education Law 3012-c

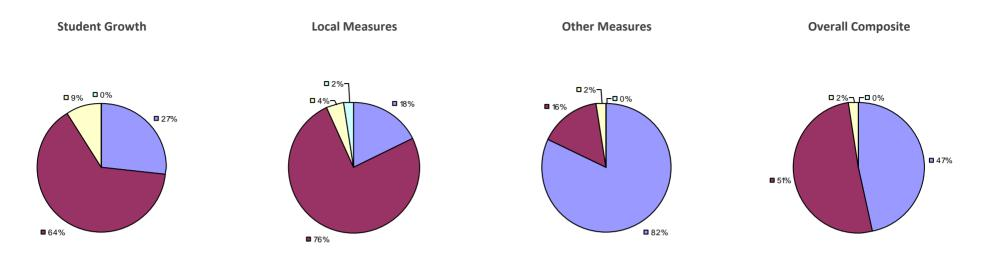




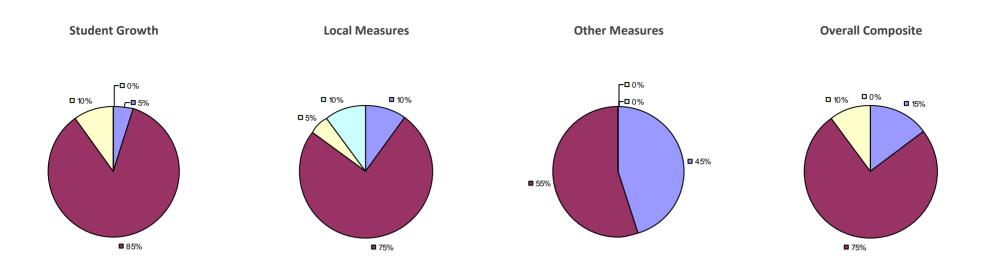
RENSSELAER CITY SD Education Law 3012-c







RIPLEY CSD Education Law 3012-c

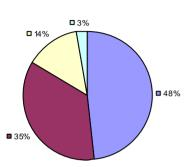


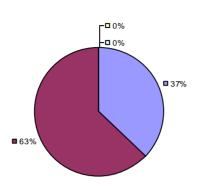
Student Growth

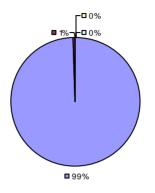


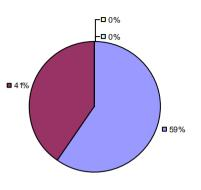
Other Measures

Overall Composite



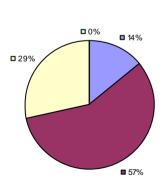




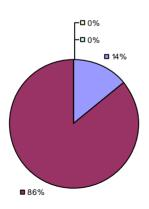


2014-15 PRINCIPAL EVALUATION RESULTS

Student Growth

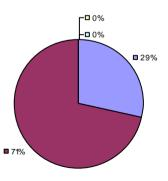


Local Measures

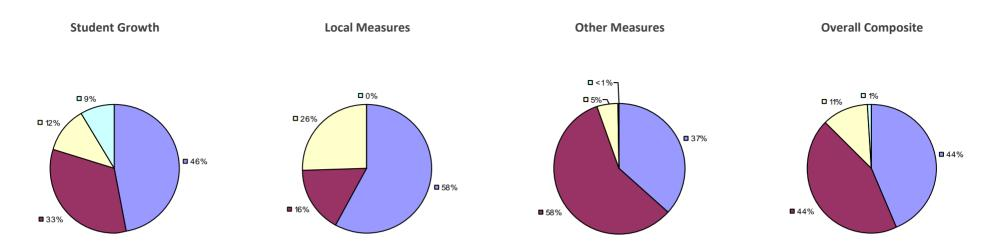


Other measures results not shown due to suppression*

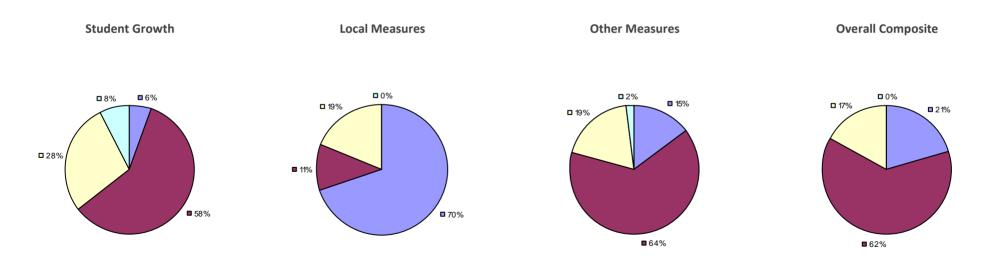
Overall Composite



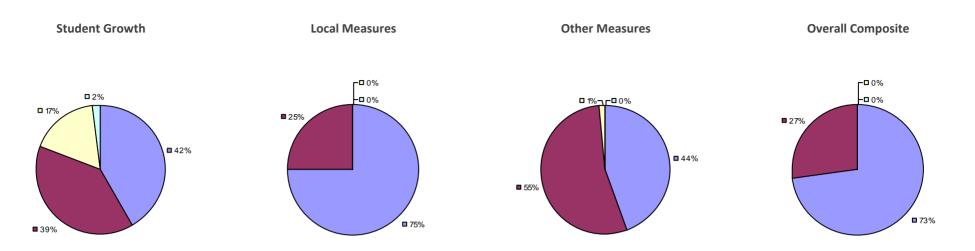
^{*} Data is suppressed if 100% of teachers/principals received the same rating or if the total teachers/principals in an LEA is less than five.



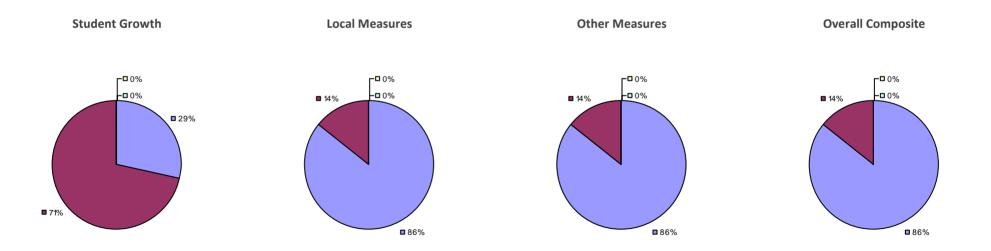
2014-15 PRINCIPAL EVALUATION RESULTS



^{*} Data is suppressed if 100% of teachers/principals received the same rating or if the total teachers/principals in an LEA is less than five.



2014-15 PRINCIPAL EVALUATION RESULTS



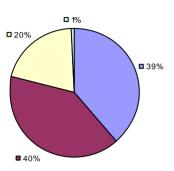
^{*} Data is suppressed if 100% of teachers/principals received the same rating or if the total teachers/principals in an LEA is less than five.

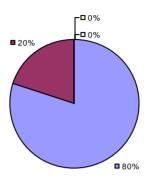
Student Growth

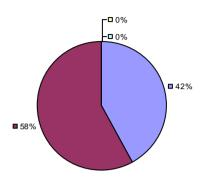
Local measures results not shown due to suppression*

Other Measures

Overall Composite

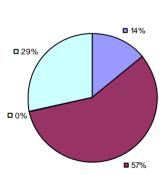




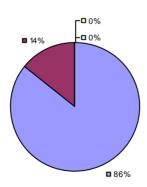


2014-15 PRINCIPAL EVALUATION RESULTS

Student Growth



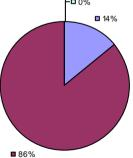
Local Measures



Other measures results not shown due to suppression*

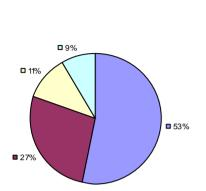


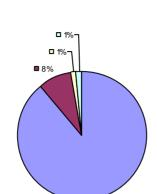
Overall Composite



^{*} Data is suppressed if 100% of teachers/principals received the same rating or if the total teachers/principals in an LEA is less than five.

Student Growth



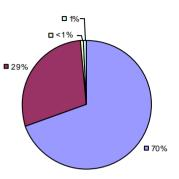


■ 90%

Local Measures

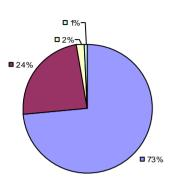
Other measures results not shown due to suppression*



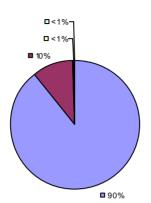




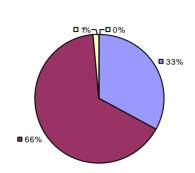
Student Growth



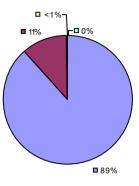
Local Measures



Other Measures

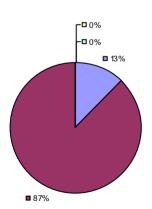


Overall Composite

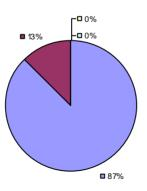


2014-15 PRINCIPAL EVALUATION RESULTS

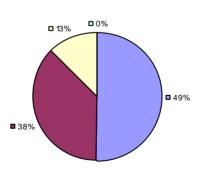
Student Growth



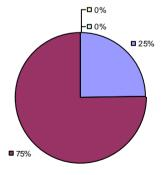
Local Measures



Other Measures



Overall Composite



^{*} Data is suppressed if 100% of teachers/principals received the same rating or if the total teachers/principals in an LEA is less than five.

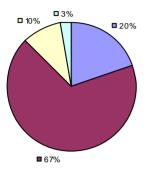
ROMULUS CSD Education Law 3012-c

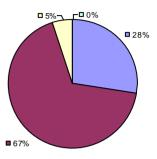
Student Growth

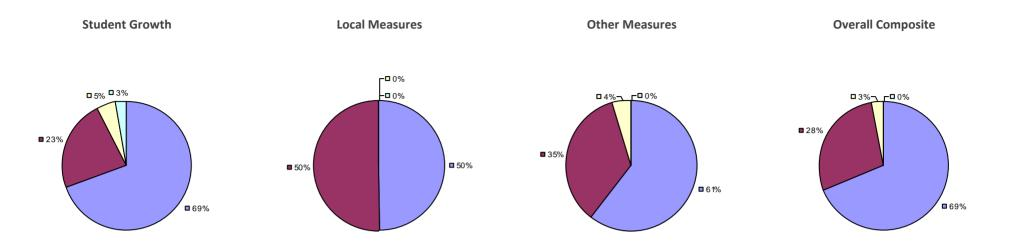
Local measures results not shown due to suppression*

Other measures results not shown due to suppression*

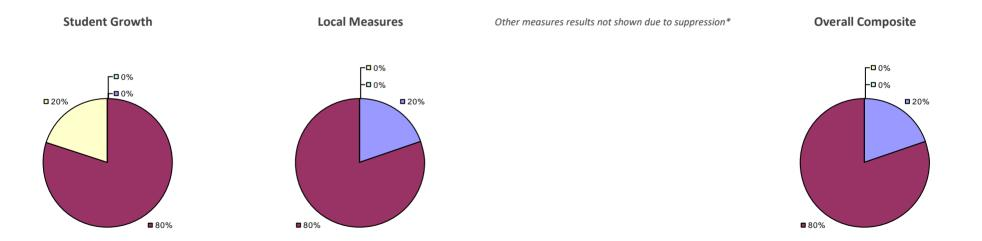
Overall Composite





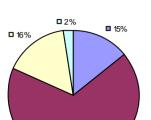


2014-15 PRINCIPAL EVALUATION RESULTS

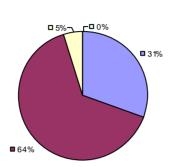


^{*} Data is suppressed if 100% of teachers/principals received the same rating or if the total teachers/principals in an LEA is less than five.

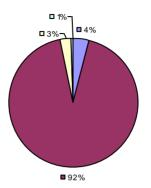
Student Growth



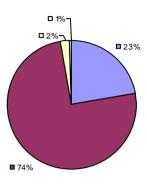
Local Measures



Other Measures



Overall Composite



2014-15 PRINCIPAL EVALUATION RESULTS

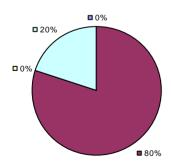
■ 67%

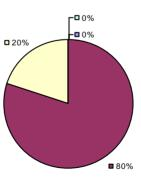
Student Growth

Local measures results not shown due to suppression*

Other Measures

Overall composite not shown due to suppression*





^{*} Data is suppressed if 100% of teachers/principals received the same rating or if the total teachers/principals in an LEA is less than five.

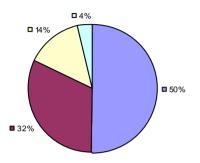
ROSCOE CSD Education Law 3012-c

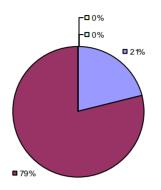


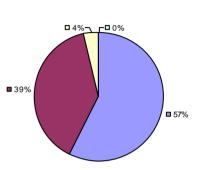
Local measures results not shown due to suppression*

Other Measures

Overall Composite





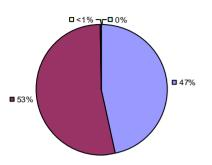


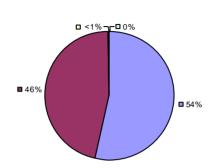
Student Growth

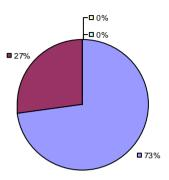
Local measures results not shown due to suppression*

Other Measures

Overall Composite







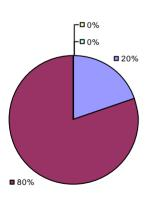
2014-15 PRINCIPAL EVALUATION RESULTS

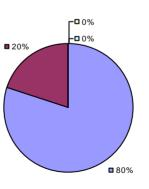
Student Growth

Local measures results not shown due to suppression*

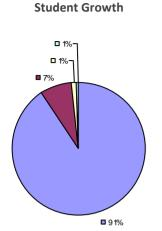
Other Measures

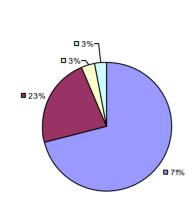
Overall composite not shown due to suppression*



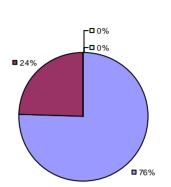


^{*} Data is suppressed if 100% of teachers/principals received the same rating or if the total teachers/principals in an LEA is less than five.

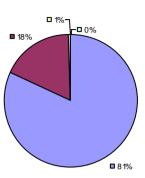




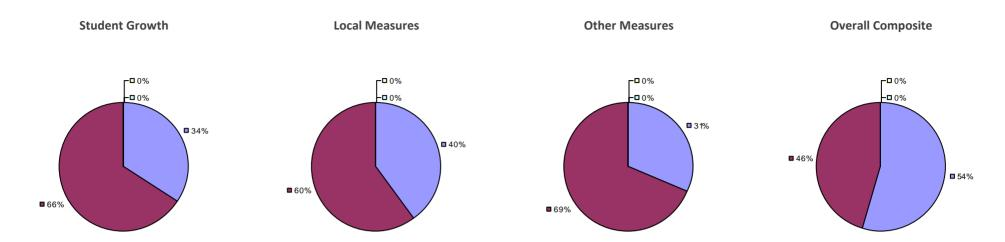
Local Measures



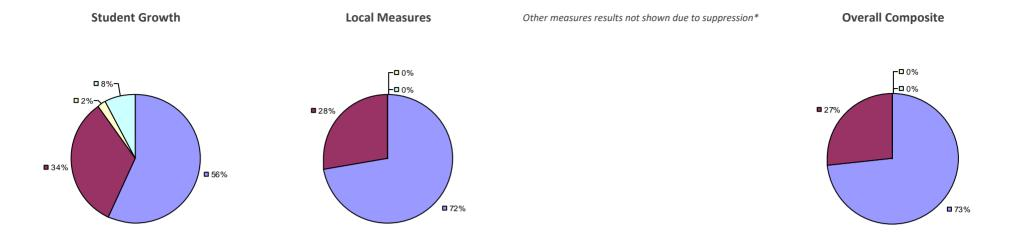
Other Measures



Overall Composite



2014-15 PRINCIPAL EVALUATION RESULTS NOT SUBMITTED

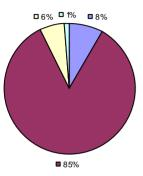


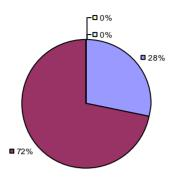
Student Growth

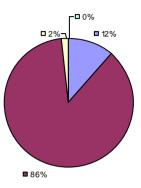
Local measures results not shown due to suppression*

Other Measures

Overall Composite





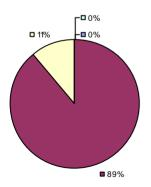



2014-15 PRINCIPAL EVALUATION RESULTS

Student Growth

Local measures results not shown due to suppression* Other measures results not shown due to suppression*

Overall composite not shown due to suppression*





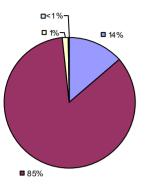
^{*} Data is suppressed if 100% of teachers/principals received the same rating or if the total teachers/principals in an LEA is less than five.

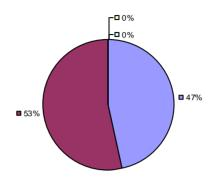
Student Growth

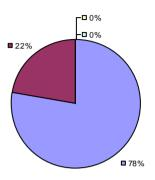
Local measures results not shown due to suppression*

Other Measures

Overall Composite







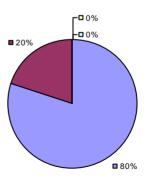
2014-15 PRINCIPAL EVALUATION RESULTS

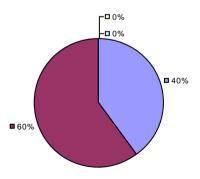
Student growth results not shown due to suppression*

Local measures results not shown due to suppression*

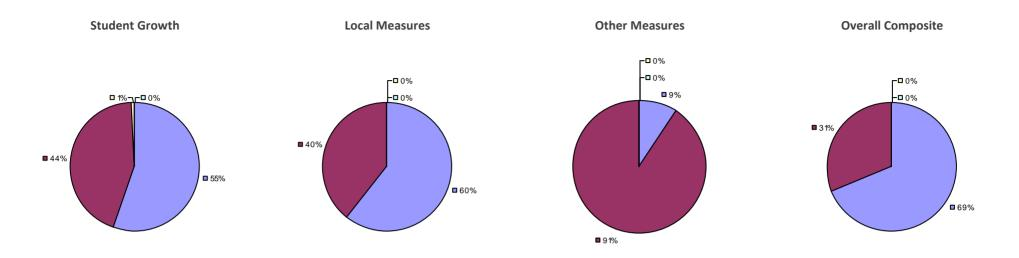
Other Measures

Overall Composite

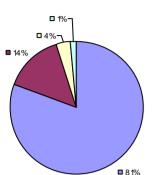




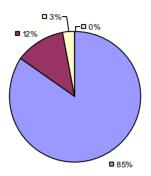
^{*} Data is suppressed if 100% of teachers/principals received the same rating or if the total teachers/principals in an LEA is less than five.



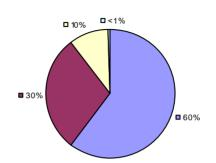
Student Growth



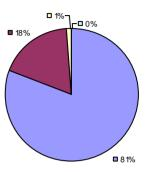
Local Measures



Other Measures

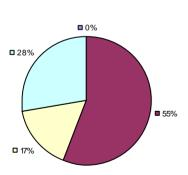


Overall Composite

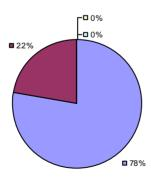


2014-15 PRINCIPAL EVALUATION RESULTS

Student Growth

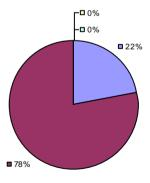


Local Measures



Other measures results not shown due to suppression*

Overall Composite



^{*} Data is suppressed if 100% of teachers/principals received the same rating or if the total teachers/principals in an LEA is less than five.

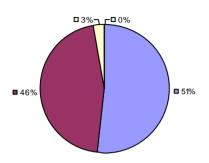
SACKETS HARBOR CSD Education Law 3012-c

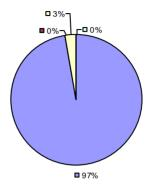
Student Growth

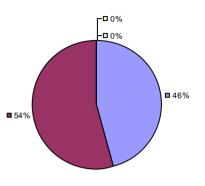
Local measures results not shown due to suppression*

Other Measures

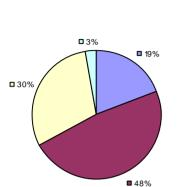
Overall Composite

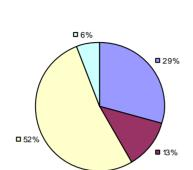




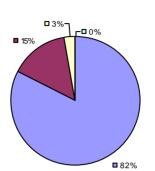


Student Growth

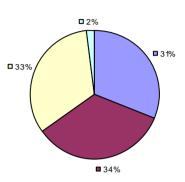




Local Measures



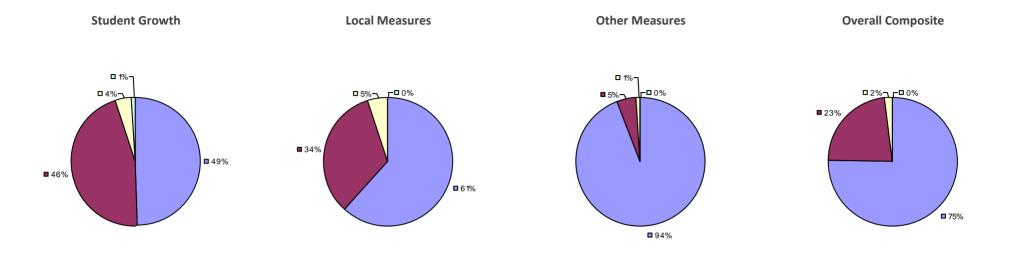
Other Measures

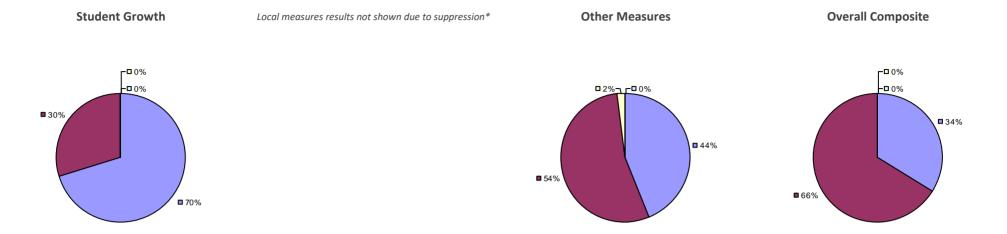


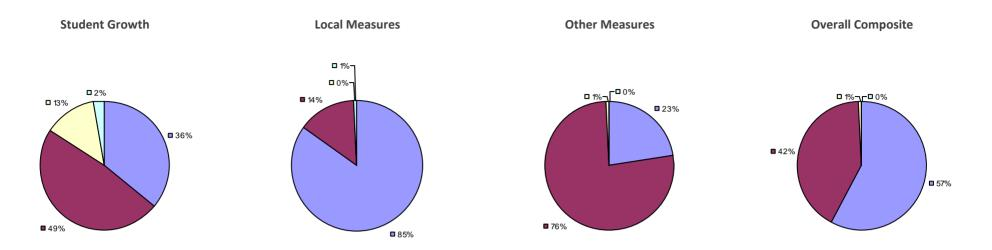
Overall Composite

2014-15 PRINCIPAL EVALUATION RESULTS NOT SUBMITTED

SAGAPONACK COMN SD	Education Law 3012-c
2014-15 TEACHER EVALUATION RESULTS NOT SHOWN DUE TO SUPPRESSION*	
2014-15 PRINCIPAL EVALUATION RESULTS NOT SHOWN DUE TO SUPPRESSION*	
2014 13 I NINCII AL LVALGATION NESGETS NOT SHOWN DOL TO SOTT NESSION	
* Data is suppressed if 100% of teachers/principals received the same rating or if the total teachers/principals in an LEA is less than five.	GHLY EFFECTIVE EFFECTIVE DEVELOPING INEFFECTIVE





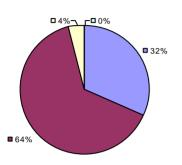


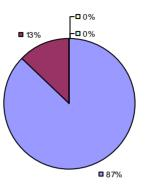
Student Growth

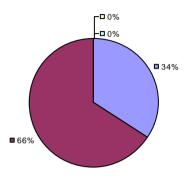
Local measures results not shown due to suppression*

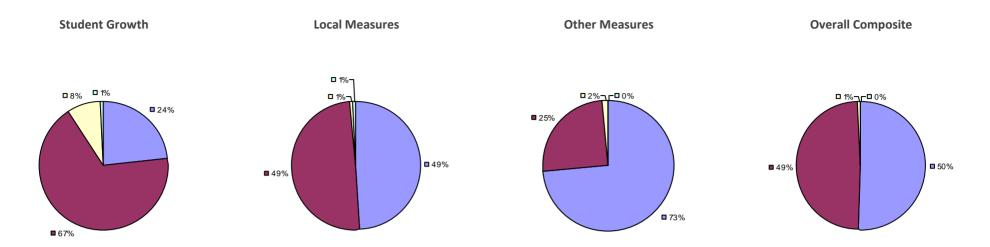
Other Measures

Overall Composite

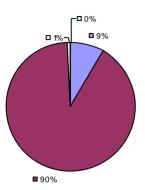




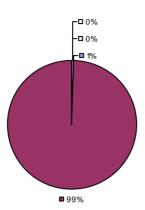




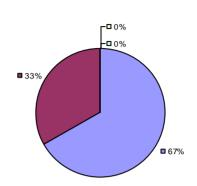
Student Growth



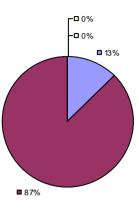
Local Measures



Other Measures



Overall Composite



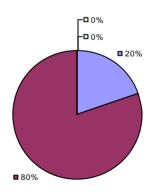
2014-15 PRINCIPAL EVALUATION RESULTS

Student growth results not shown due to suppression*

Local measures results not shown due to suppression*

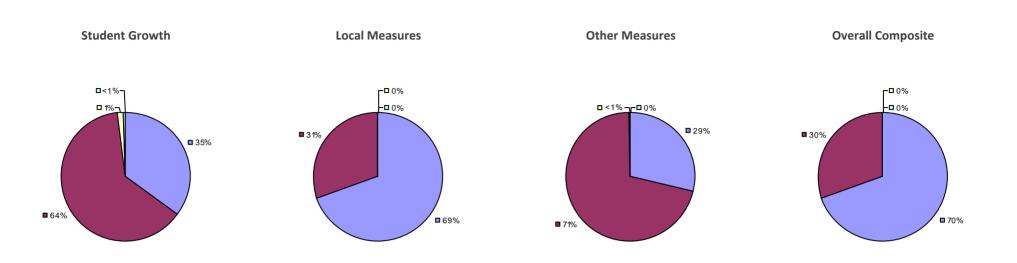
Other Measures

Overall composite not shown due to suppression*

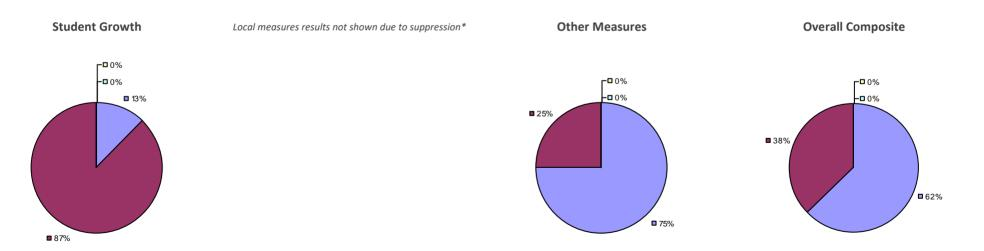


^{*} Data is suppressed if 100% of teachers/principals received the same rating or if the total teachers/principals in an LEA is less than five.

SARATOGA SPRINGS CITY SD Education Law 3012-c



2014-15 PRINCIPAL EVALUATION RESULTS



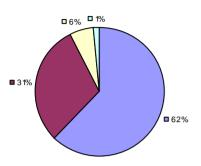
^{*} Data is suppressed if 100% of teachers/principals received the same rating or if the total teachers/principals in an LEA is less than five.

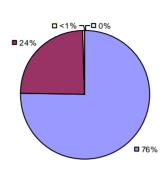


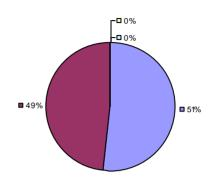
Local Measures

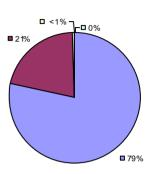
Other Measures

Overall Composite









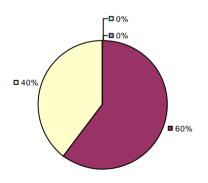
2014-15 PRINCIPAL EVALUATION RESULTS

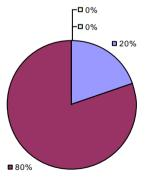
Student Growth

Local measures results not shown due to suppression*

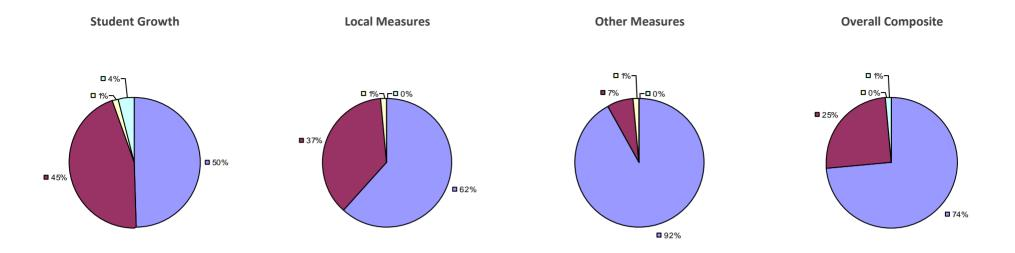
Other measures results not shown due to suppression*

Overall Composite

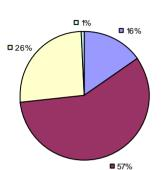




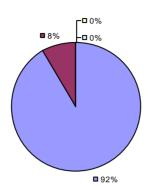
^{*} Data is suppressed if 100% of teachers/principals received the same rating or if the total teachers/principals in an LEA is less than five.



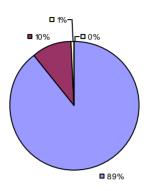
Student Growth



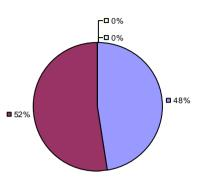
Local Measures



Other Measures



Overall Composite



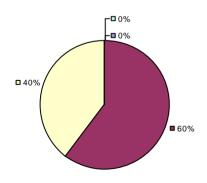
2014-15 PRINCIPAL EVALUATION RESULTS

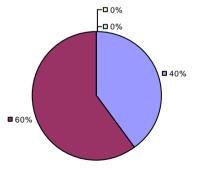
Student Growth

Local measures results not shown due to suppression*

Other measures results not shown due to suppression*

Overall Composite





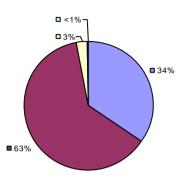
^{*} Data is suppressed if 100% of teachers/principals received the same rating or if the total teachers/principals in an LEA is less than five.

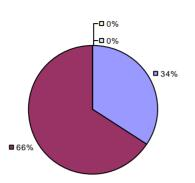
Student Growth

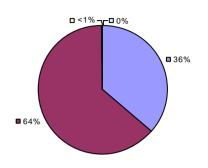
Local Measures

Other measures results not shown due to suppression*

Overall Composite

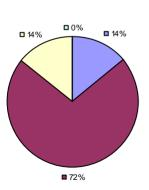




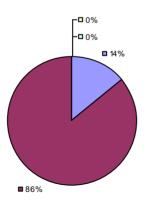


2014-15 PRINCIPAL EVALUATION RESULTS

Student Growth

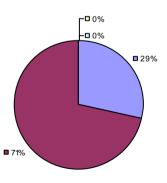






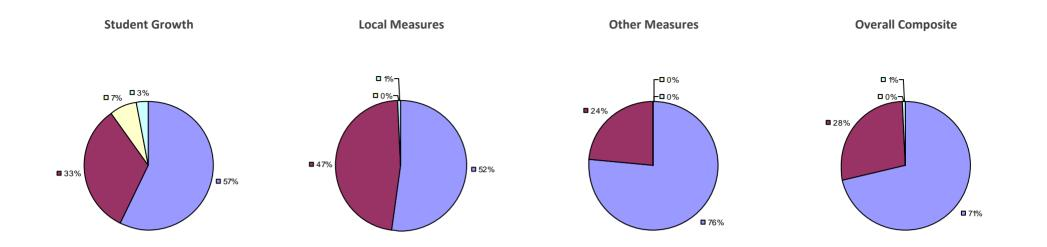
Other measures results not shown due to suppression*

Overall Composite



^{*} Data is suppressed if 100% of teachers/principals received the same rating or if the total teachers/principals in an LEA is less than five.

SCHALMONT CSD Education Law 3012-c

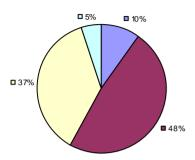


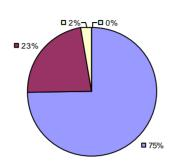
Student Growth

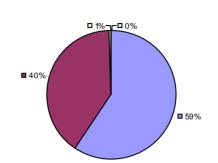
Local Measures

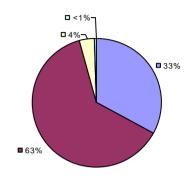
Other Measures

Overall Composite









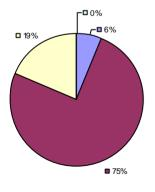
2014-15 PRINCIPAL EVALUATION RESULTS

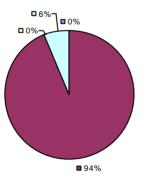
Student Growth

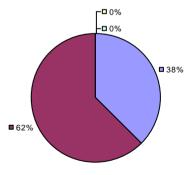
 ${\it Local\ measures\ results\ not\ shown\ due\ to\ suppression*}$

Other Measures

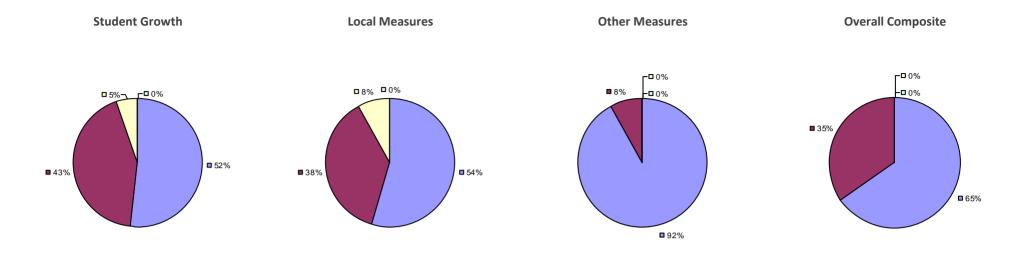
Overall Composite







^{*} Data is suppressed if 100% of teachers/principals received the same rating or if the total teachers/principals in an LEA is less than five.

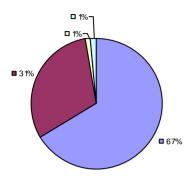


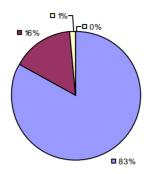
Student Growth

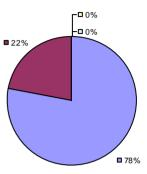
Local Measures

Other measures results not shown due to suppression*

Overall Composite







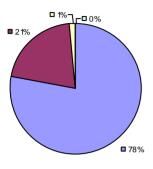
SCHOHARIE CSD Education Law 3012-c

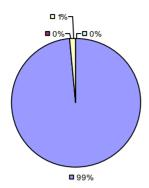


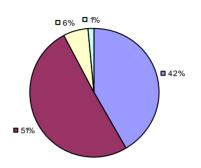


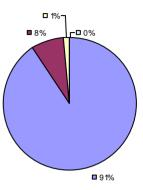
Other Measures

Overall Composite









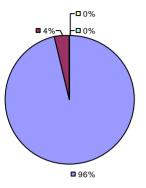
2014-15 PRINCIPAL EVALUATION RESULTS NOT SUBMITTED

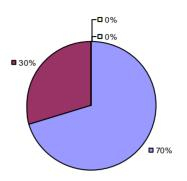
Student Growth

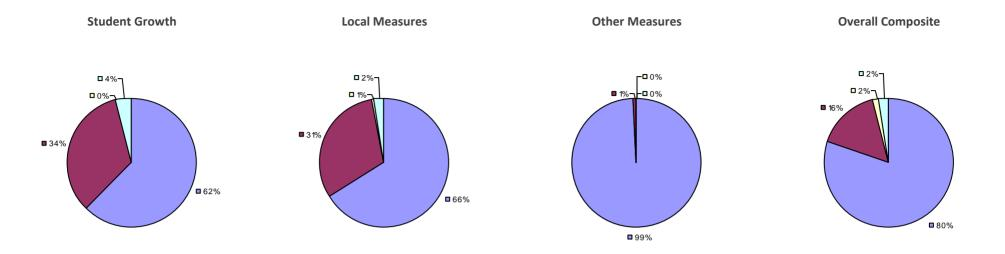
Local measures results not shown due to suppression*

Other Measures

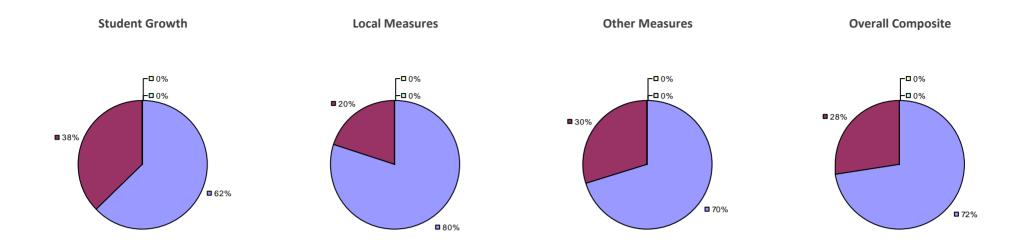
Overall composite not shown due to suppression*





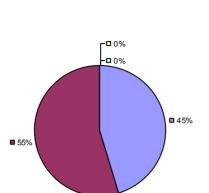


SCIO CSD Education Law 3012-c

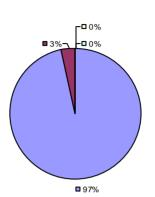


Student Growth

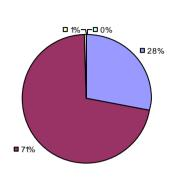
□ 7% □ 3% □ 53% □ 53%



Local Measures



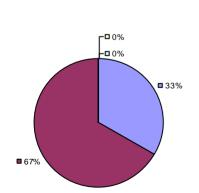
Other Measures

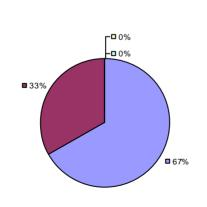


Overall Composite

2014-15 PRINCIPAL EVALUATION RESULTS

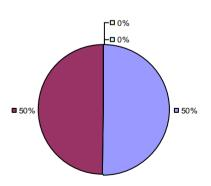
Student Growth





Local Measures

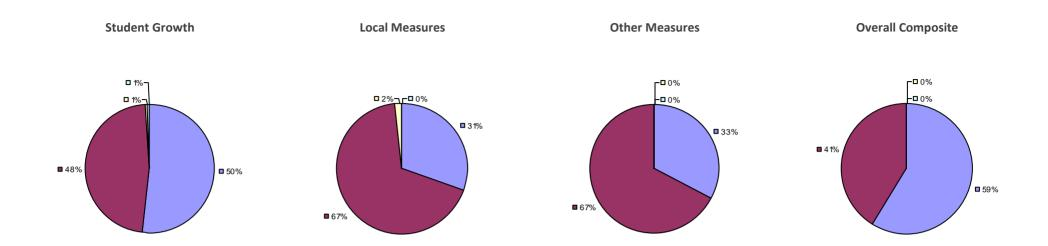
Other measures results not shown due to suppression*



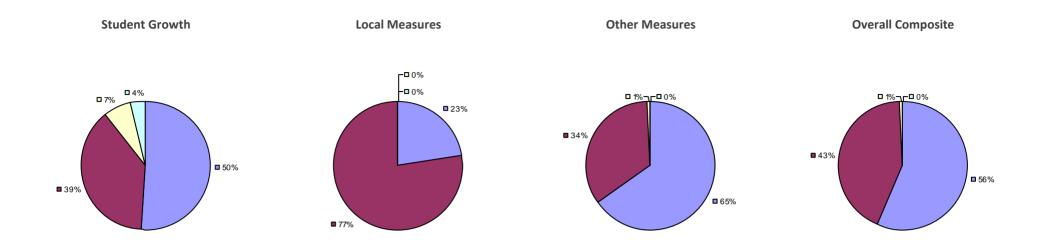
Overall Composite

^{*} Data is suppressed if 100% of teachers/principals received the same rating or if the total teachers/principals in an LEA is less than five.

SEAFORD UFSD Education Law 3012-c



SENECA FALLS CSD Education Law 3012-c

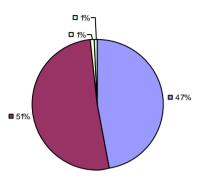


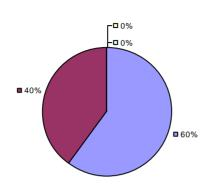
Student Growth

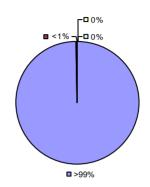


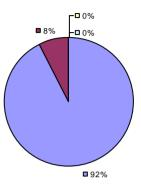
Other Measures

Overall Composite









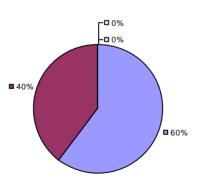
2014-15 PRINCIPAL EVALUATION RESULTS

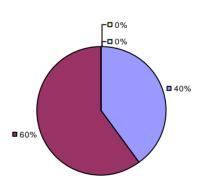
Student growth results not shown due to suppression*

Local Measures

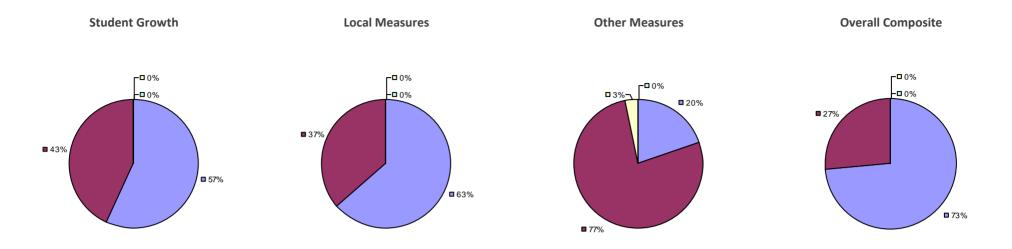
Other Measures

Overall composite not shown due to suppression*

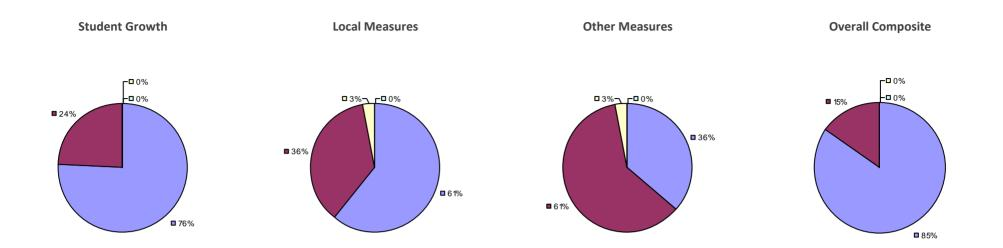


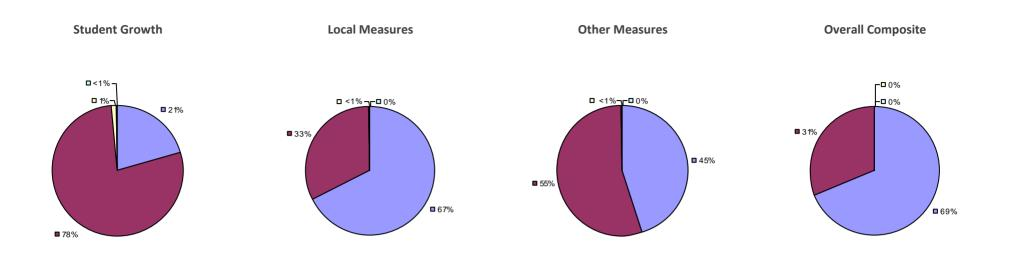


^{*} Data is suppressed if 100% of teachers/principals received the same rating or if the total teachers/principals in an LEA is less than five.

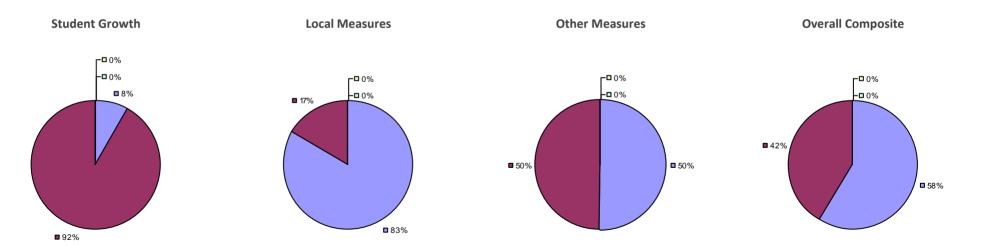


SHELTER ISLAND UFSD Education Law 3012-c

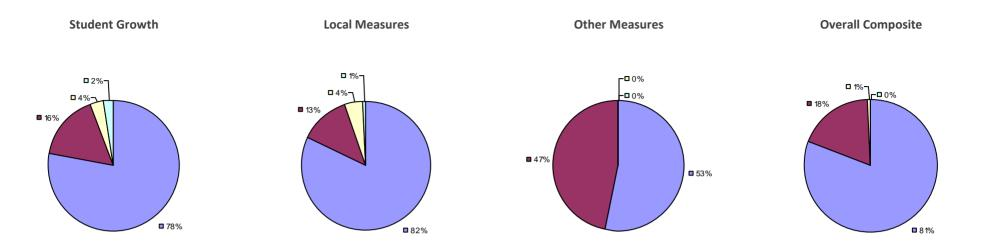




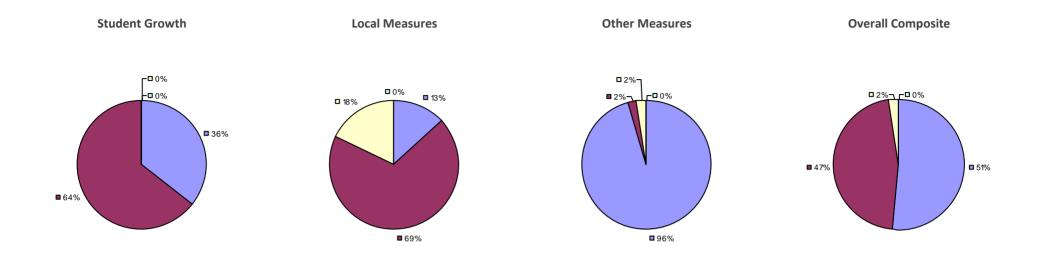
2014-15 PRINCIPAL EVALUATION RESULTS



^{*} Data is suppressed if 100% of teachers/principals received the same rating or if the total teachers/principals in an LEA is less than five.



SHERMAN CSD Education Law 3012-c

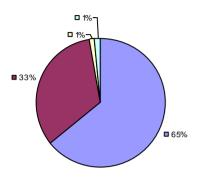


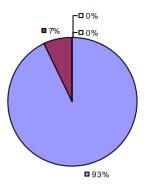
Student Growth

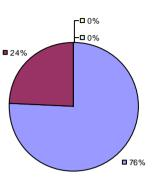
Local measures results not shown due to suppression*

Other Measures

Overall Composite







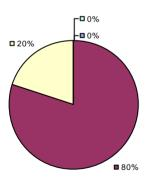
2014-15 PRINCIPAL EVALUATION RESULTS

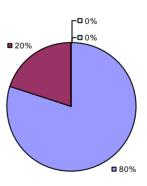
Student Growth

Local measures results not shown due to suppression*

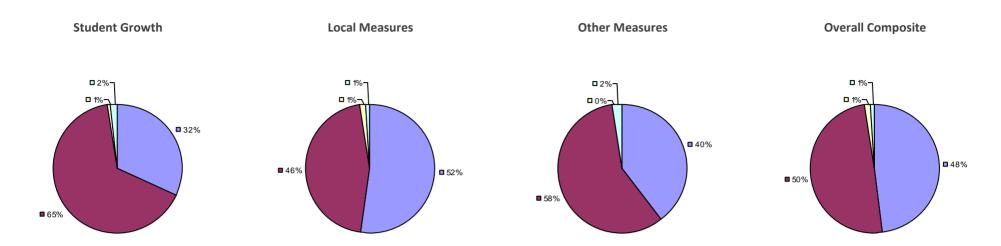
Other Measures

Overall composite not shown due to suppression*

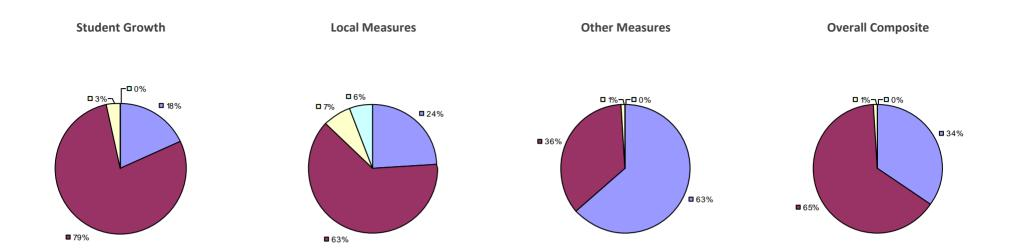




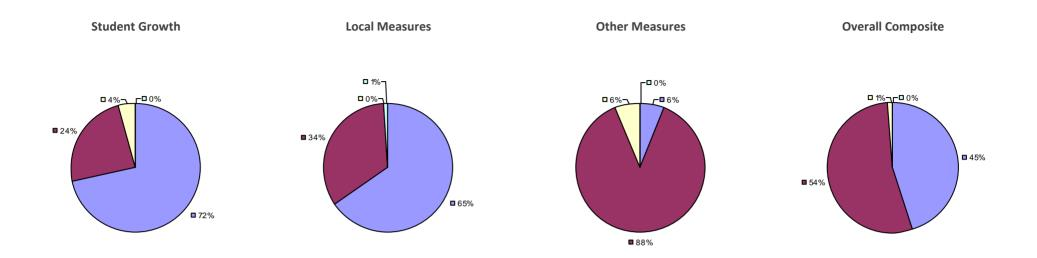
^{*} Data is suppressed if 100% of teachers/principals received the same rating or if the total teachers/principals in an LEA is less than five.



SIDNEY CSD Education Law 3012-c



SILVER CREEK CSD Education Law 3012-c

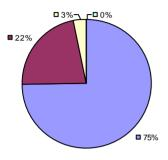


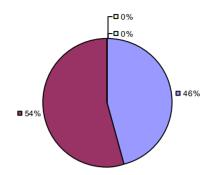


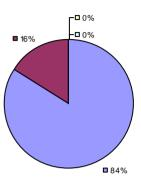
Local measures results not shown due to suppression*

Other Measures

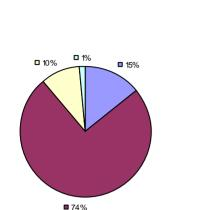
Overall Composite

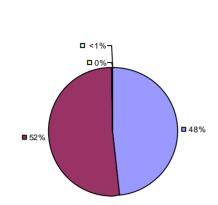




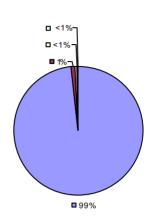


Student Growth

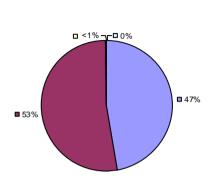




Local Measures

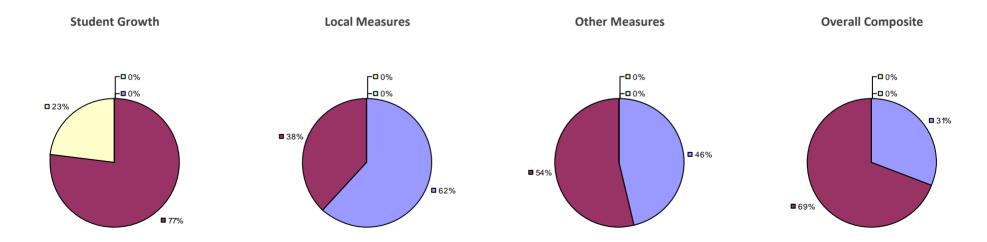


Other Measures



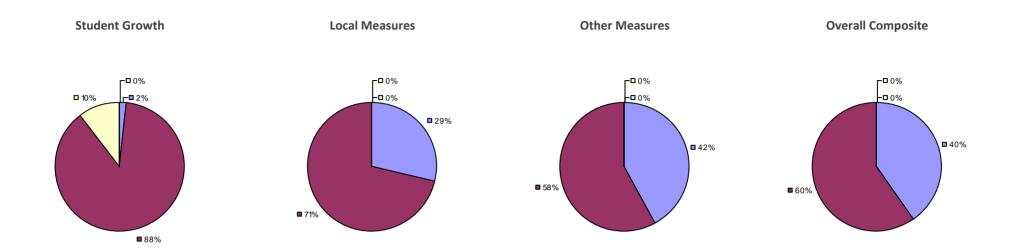
Overall Composite

2014-15 PRINCIPAL EVALUATION RESULTS

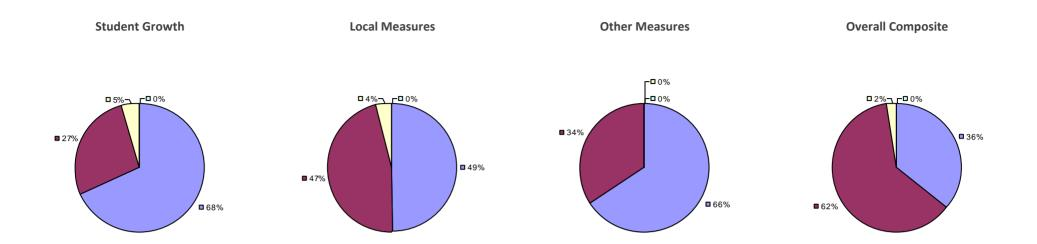


^{*} Data is suppressed if 100% of teachers/principals received the same rating or if the total teachers/principals in an LEA is less than five.

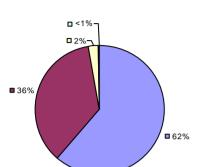
SODUS CSD Education Law 3012-c



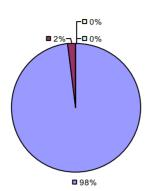
SOLVAY UFSD Education Law 3012-c



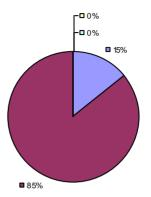
Student Growth



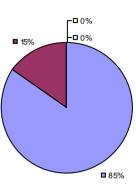
Local Measures



Other Measures

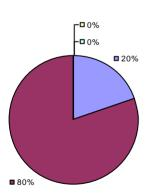


Overall Composite

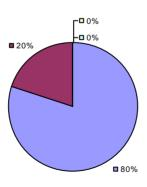


2014-15 PRINCIPAL EVALUATION RESULTS

Student Growth



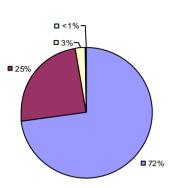
Local Measures



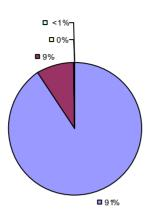
Other measures results not shown due to suppression* Overall composite not shown due to suppression*

^{*} Data is suppressed if 100% of teachers/principals received the same rating or if the total teachers/principals in an LEA is less than five.

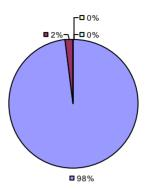
Student Growth



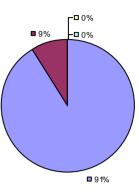
Local Measures



Other Measures



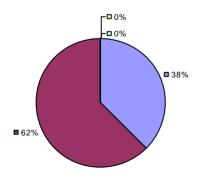
Overall Composite



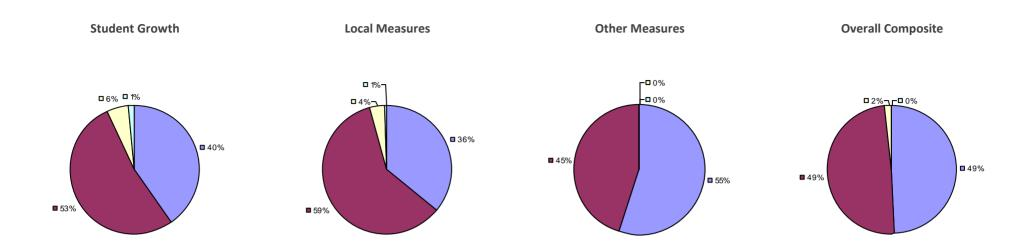
2014-15 PRINCIPAL EVALUATION RESULTS

Student Growth

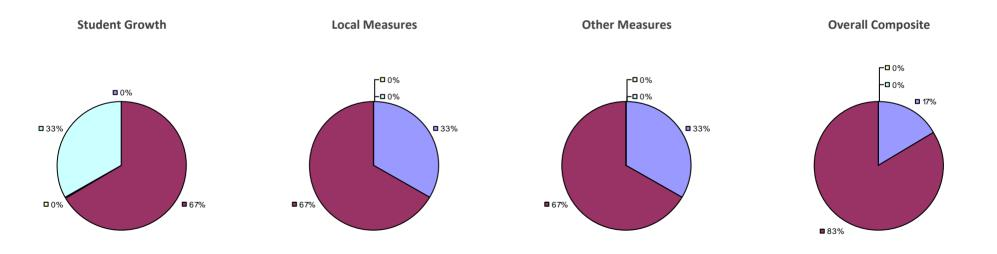
Local measures results not shown due to suppression* Other measures results not shown due to suppression* Overall composite not shown due to suppression*



HIGHLY EFFECTIVE **EFFECTIVE DEVELOPING** INEFFECTIVE



2014-15 PRINCIPAL EVALUATION RESULTS



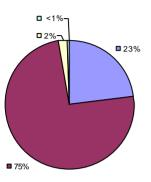
^{*} Data is suppressed if 100% of teachers/principals received the same rating or if the total teachers/principals in an LEA is less than five.

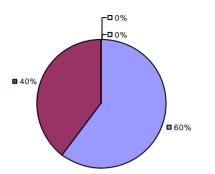
Student Growth

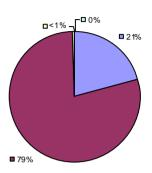
Local measures results not shown due to suppression*

Other Measures

Overall Composite







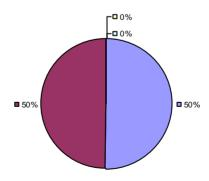
2014-15 PRINCIPAL EVALUATION RESULTS

Student growth results not shown due to suppression*

Local measures results not shown due to suppression*

Other Measures

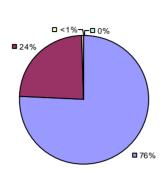
Overall composite not shown due to suppression*



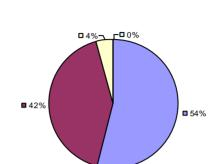
^{*} Data is suppressed if 100% of teachers/principals received the same rating or if the total teachers/principals in an LEA is less than five.

Student Growth

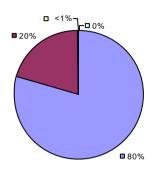
- <1% 2%-**38%** ■ 60%



Local Measures



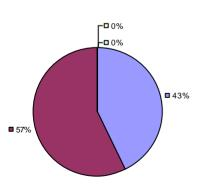
Other Measures



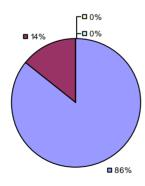
Overall Composite

2014-15 PRINCIPAL EVALUATION RESULTS

Student Growth

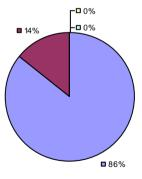




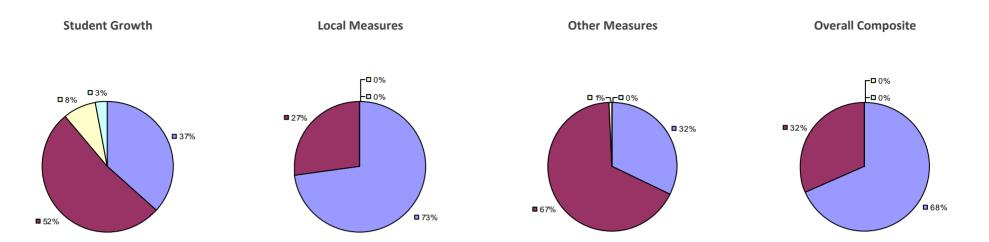


Other measures results not shown due to suppression*

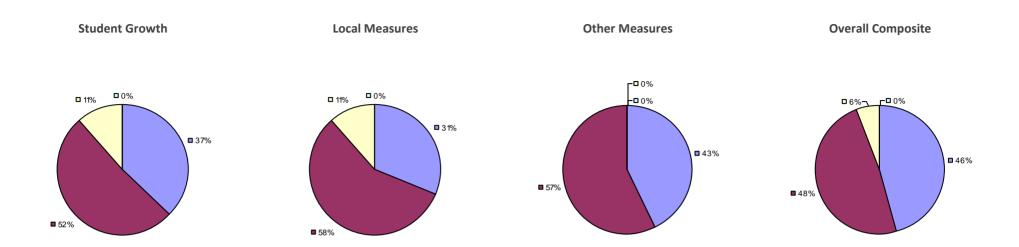
Overall Composite



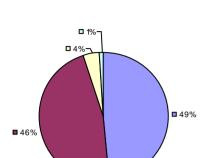
^{*} Data is suppressed if 100% of teachers/principals received the same rating or if the total teachers/principals in an LEA is less than five.



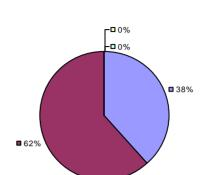
SOUTH KORTRIGHT CSD Education Law 3012-c



Student Growth

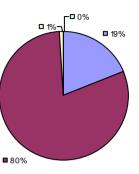


Local measures results not shown due to suppression*

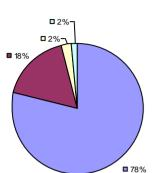


Other Measures

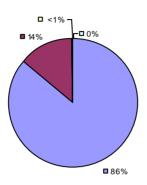
Overall Composite



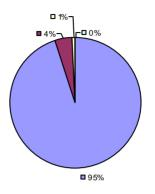
Student Growth



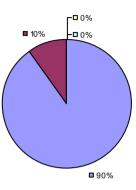
Local Measures



Other Measures



Overall Composite



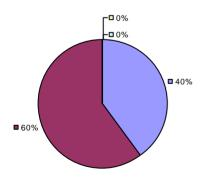
2014-15 PRINCIPAL EVALUATION RESULTS

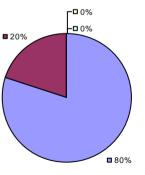
Student Growth

Local measures results not shown due to suppression*

Other measures results not shown due to suppression*

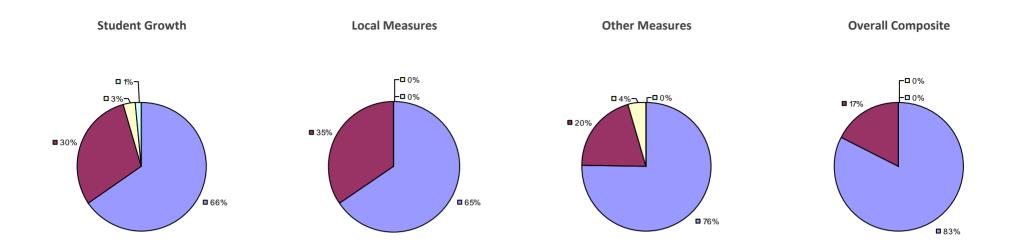
Overall Composite

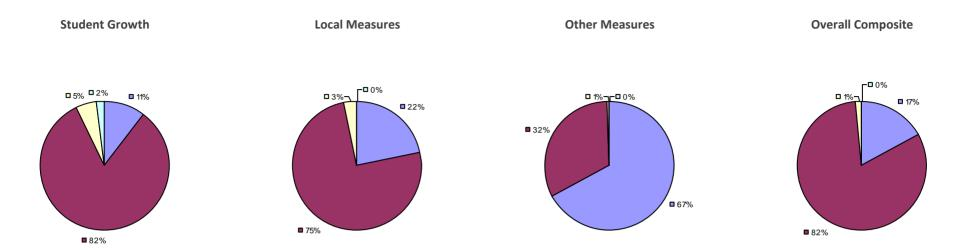




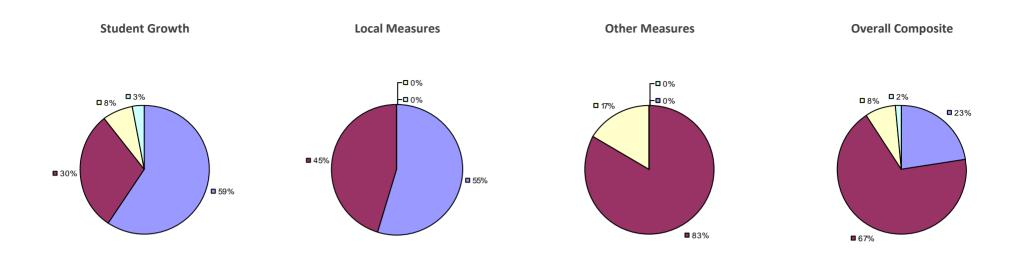
^{*} Data is suppressed if 100% of teachers/principals received the same rating or if the total teachers/principals in an LEA is less than five.

SOUTH SENECA CSD Education Law 3012-c





SOUTHERN CAYUGA CSD Education Law 3012-c

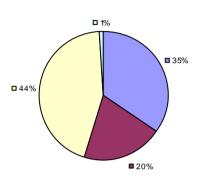


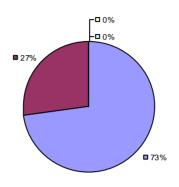


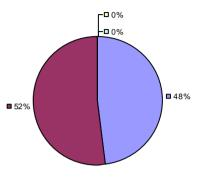


Other measures results not shown due to suppression*

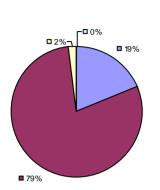
Overall Composite

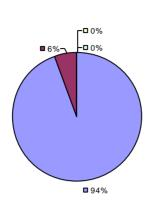




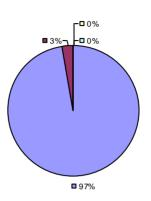


Student Growth

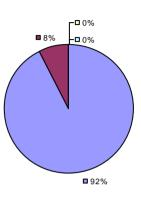




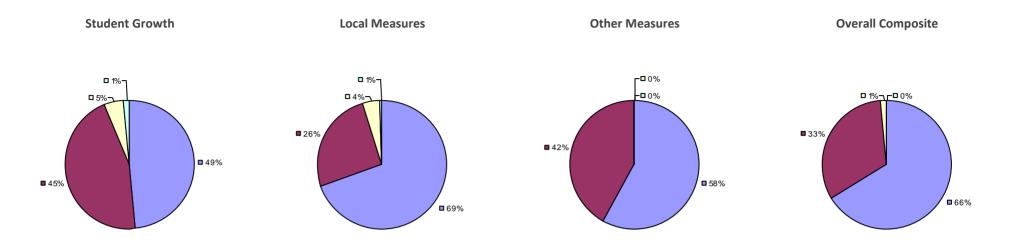
Local Measures



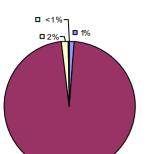
Other Measures



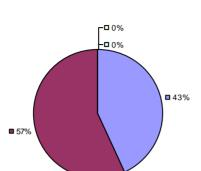
Overall Composite



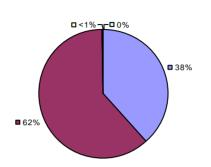
Student Growth



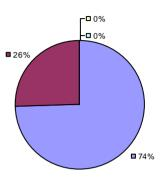
Local Measures



Other Measures



Overall Composite



2014-15 PRINCIPAL EVALUATION RESULTS

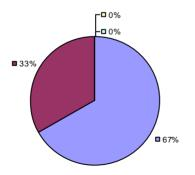
■ 97%

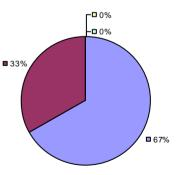
Student growth results not shown due to suppression*



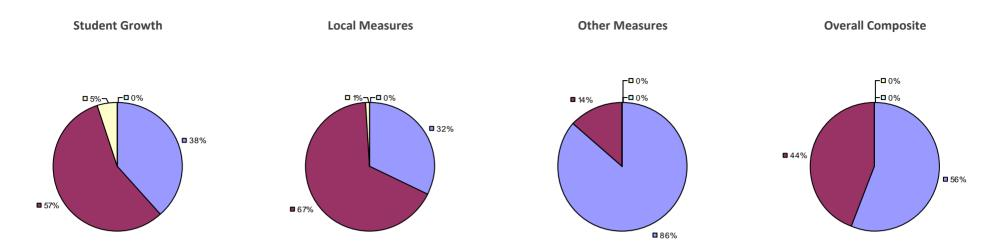
Other measures results not shown due to suppression*

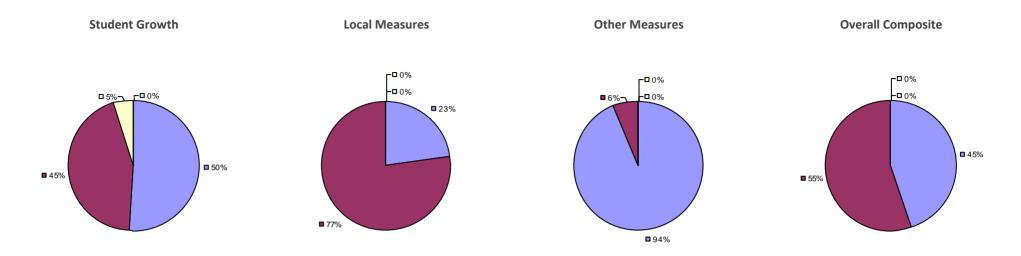
Overall Composite



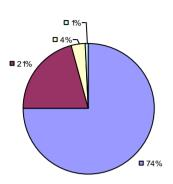


^{*} Data is suppressed if 100% of teachers/principals received the same rating or if the total teachers/principals in an LEA is less than five.

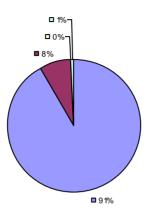




Student Growth

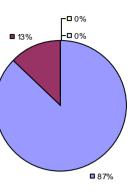


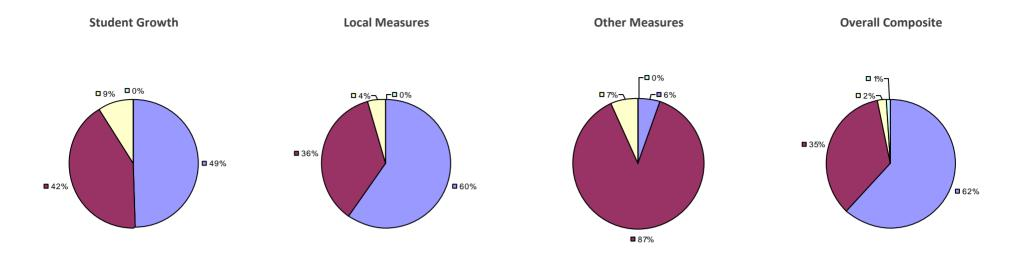
Local Measures



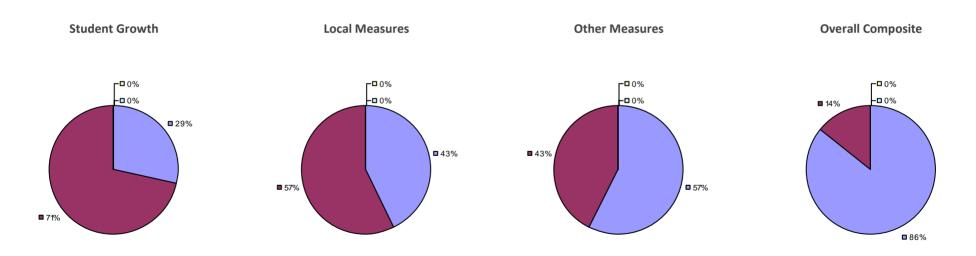
Other measures results not shown due to suppression*







2014-15 PRINCIPAL EVALUATION RESULTS



^{*} Data is suppressed if 100% of teachers/principals received the same rating or if the total teachers/principals in an LEA is less than five.

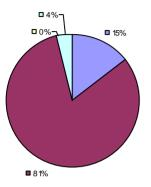
ST REGIS FALLS CSD Education Law 3012-c

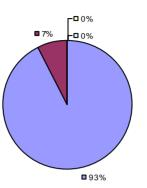
Student Growth

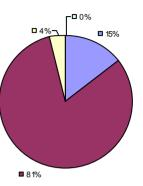
Local measures results not shown due to suppression*

Other Measures

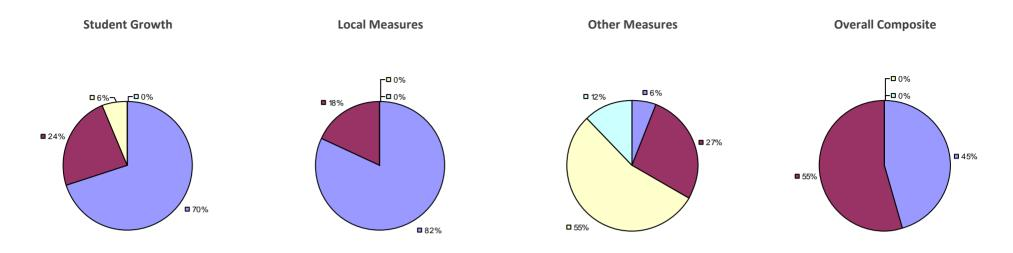
Overall Composite

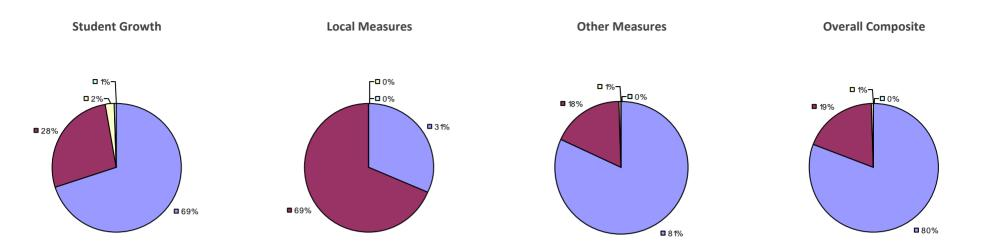


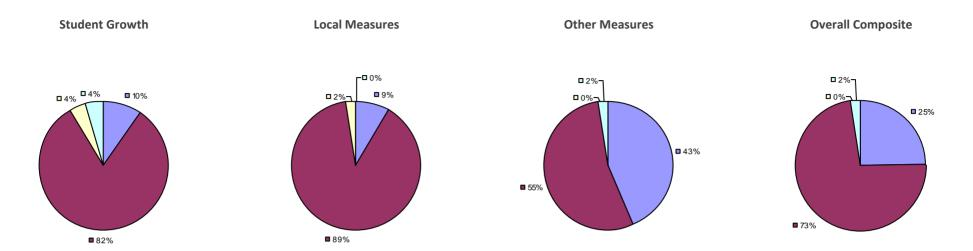


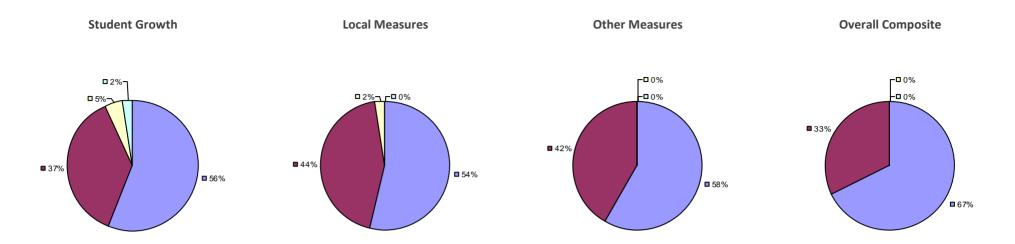


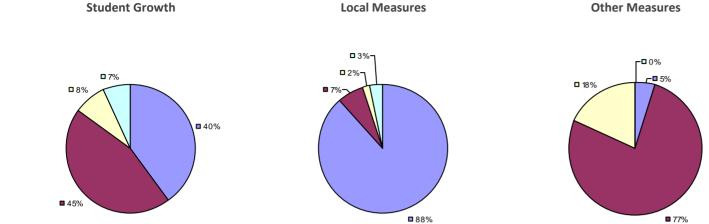
2014-15 PRINCIPAL EVALUATION RESULTS NOT SUBMITTED

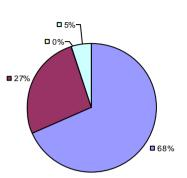








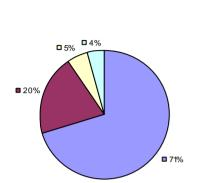


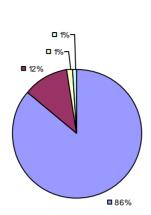


Overall Composite

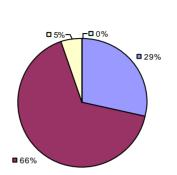
2014-15 PRINCIPAL EVALUATION RESULTS NOT SUBMITTED

Student Growth

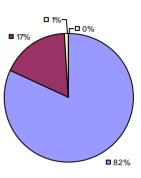




Local Measures



Other Measures



Overall Composite

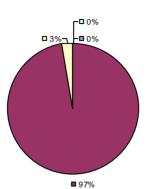
2014-15 PRINCIPAL EVALUATION RESULTS NOT SUBMITTED



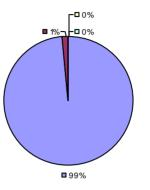
Student Growth



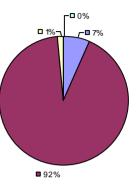
Local Measures



Other Measures



Overall Composite



2014-15 PRINCIPAL EVALUATION RESULTS

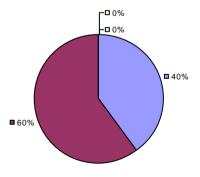
■ 93%

Student growth results not shown due to suppression*

Local measures results not shown due to suppression*

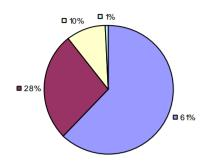
Other measures results not shown due to suppression*

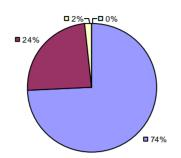
Overall Composite

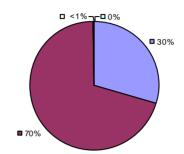


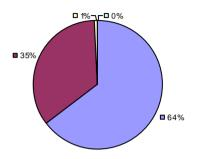
^{*} Data is suppressed if 100% of teachers/principals received the same rating or if the total teachers/principals in an LEA is less than five.

Student Growth Local Measures Other Measures Overall Composite

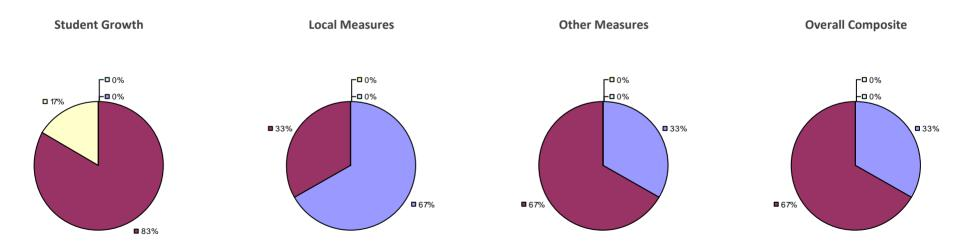






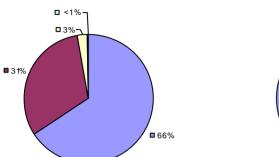


2014-15 PRINCIPAL EVALUATION RESULTS

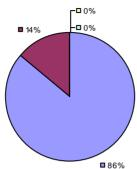


^{*} Data is suppressed if 100% of teachers/principals received the same rating or if the total teachers/principals in an LEA is less than five.

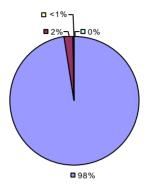
Student Growth



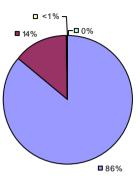
Local Measures



Other Measures



Overall Composite



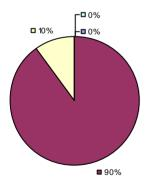
2014-15 PRINCIPAL EVALUATION RESULTS

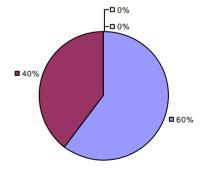
Student Growth

Local measures results not shown due to suppression*

Other measures results not shown due to suppression*

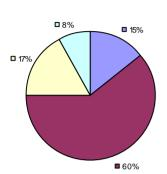
Overall Composite



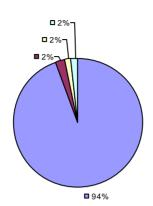


^{*} Data is suppressed if 100% of teachers/principals received the same rating or if the total teachers/principals in an LEA is less than five.

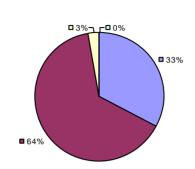
Student Growth



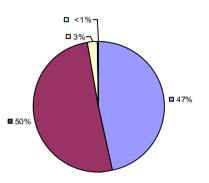
Local Measures



Other Measures

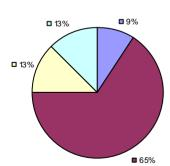


Overall Composite

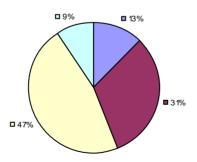


2014-15 PRINCIPAL EVALUATION RESULTS

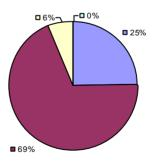
Student Growth



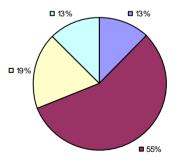
Local Measures



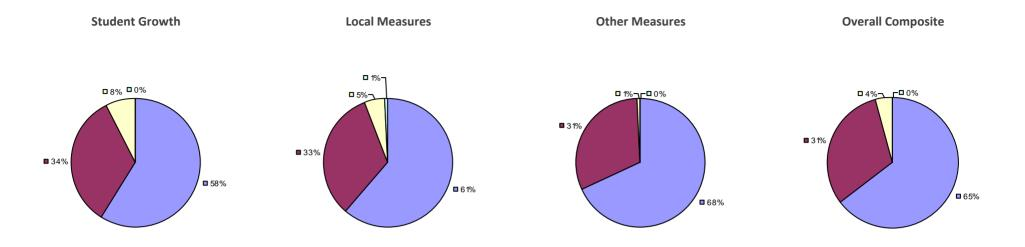
Other Measures

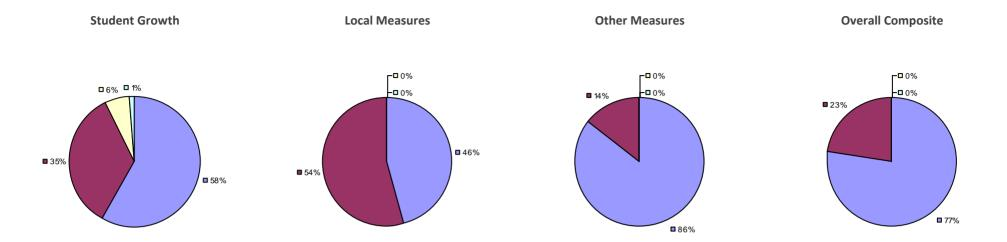


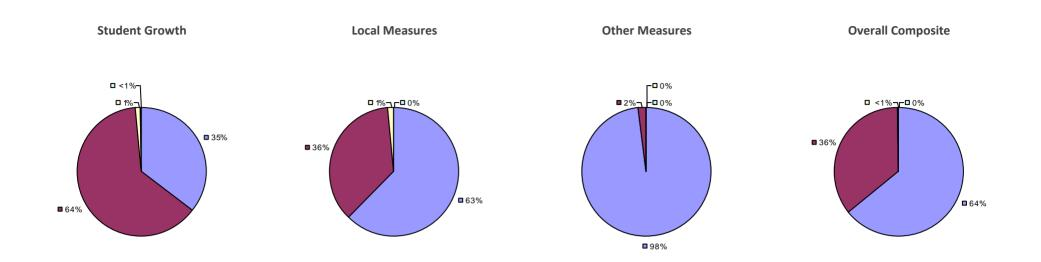
Overall Composite



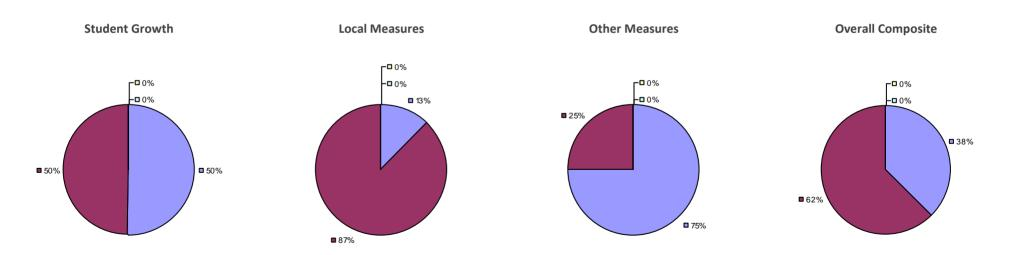
^{*} Data is suppressed if 100% of teachers/principals received the same rating or if the total teachers/principals in an LEA is less than five.





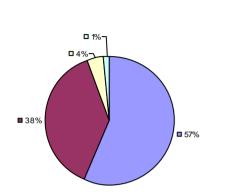


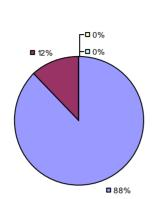
2014-15 PRINCIPAL EVALUATION RESULTS



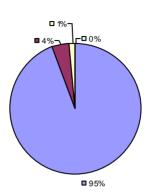
^{*} Data is suppressed if 100% of teachers/principals received the same rating or if the total teachers/principals in an LEA is less than five.

Student Growth

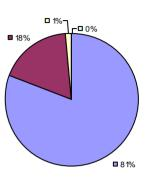




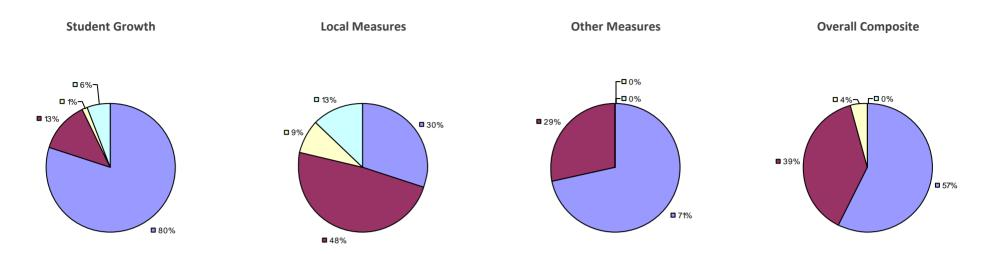
Local Measures



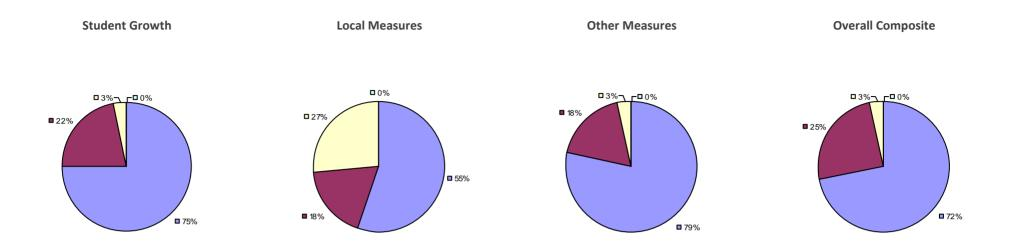
Other Measures



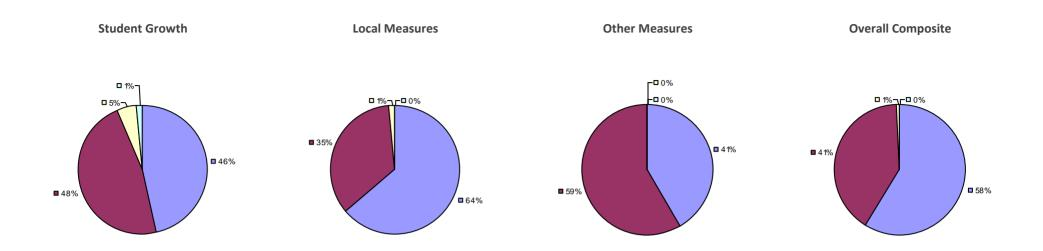
Overall Composite



TOMPKINS-SENECA-TIOGA BOCES Education Law 3012-c



TONAWANDA CITY SD Education Law 3012-c

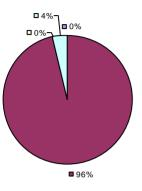


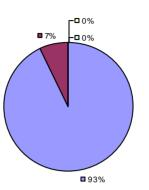
Student Growth

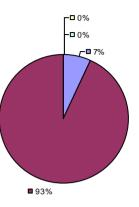
Local measures results not shown due to suppression*

Other Measures

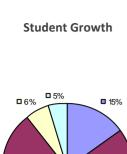
Overall Composite



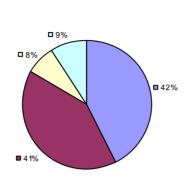




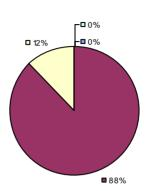
TRI-VALLEY CSD Education Law 3012-c



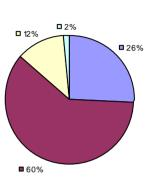
74%



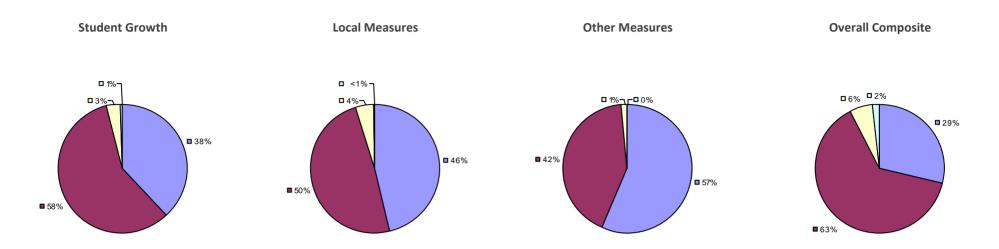
Local Measures



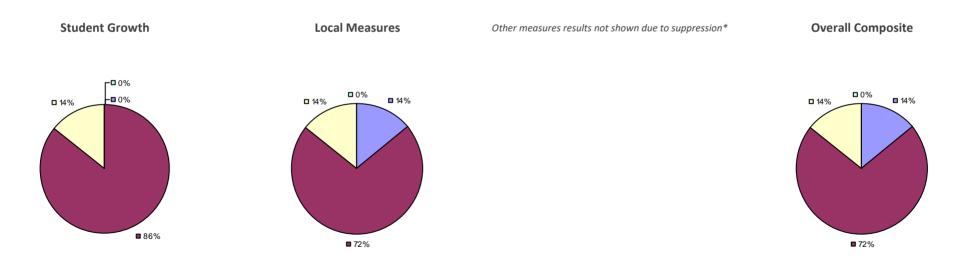
Other Measures



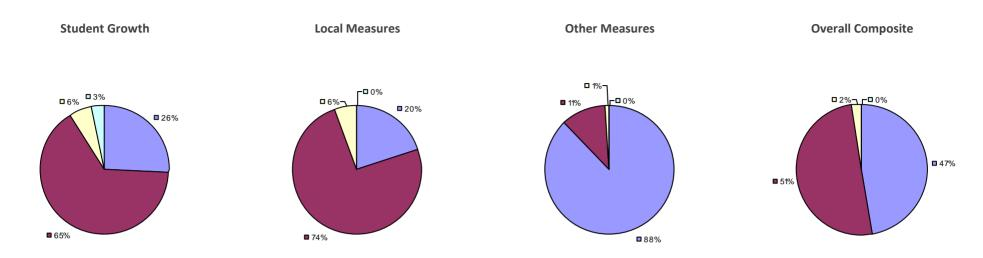
Overall Composite



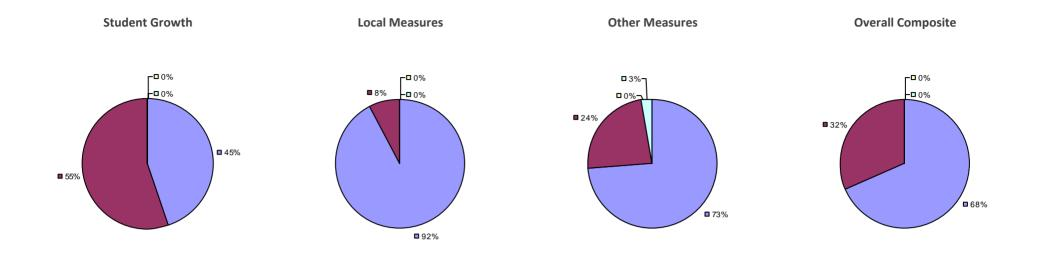
2014-15 PRINCIPAL EVALUATION RESULTS



^{*} Data is suppressed if 100% of teachers/principals received the same rating or if the total teachers/principals in an LEA is less than five.

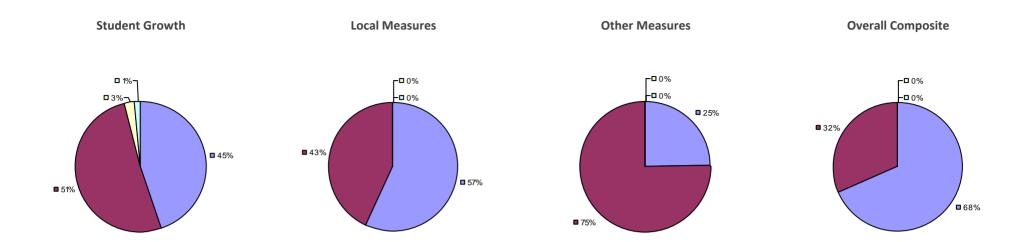


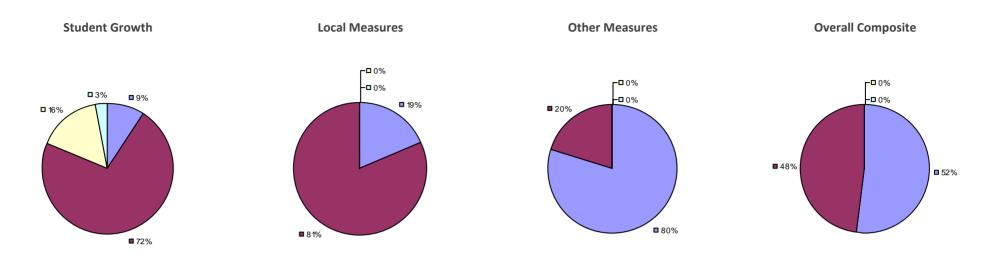
TUCKAHOE COMN SD Education Law 3012-c

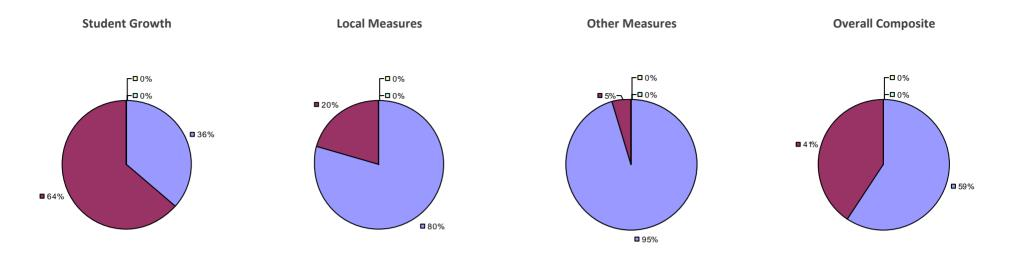




TULLY CSD Education Law 3012-c





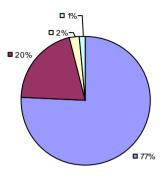


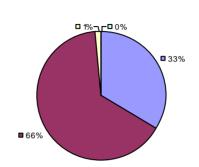
Student Growth

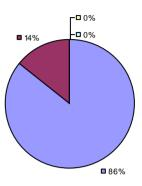
Local measures results not shown due to suppression*

Other Measures

Overall Composite







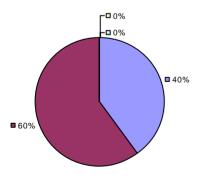
2014-15 PRINCIPAL EVALUATION RESULTS

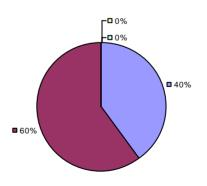
Student Growth

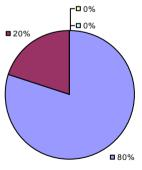
 ${\it Local\ measures\ results\ not\ shown\ due\ to\ suppression*}$

Other Measures

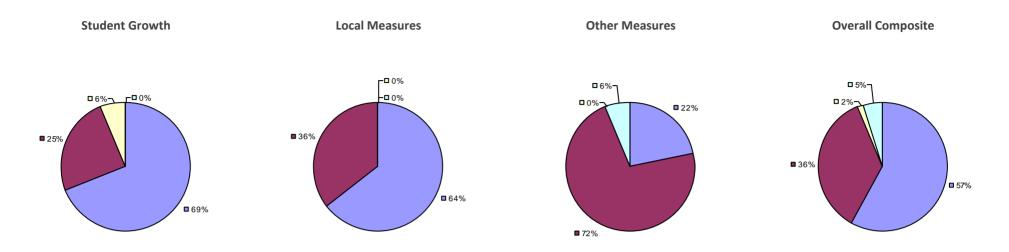
Overall Composite







^{*} Data is suppressed if 100% of teachers/principals received the same rating or if the total teachers/principals in an LEA is less than five.



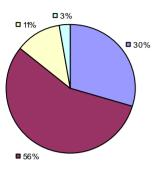
UNADILLA VALLEY CSD Education Law 3012-c

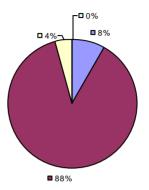
Student Growth

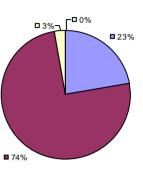
Local measures results not shown due to suppression*

Other Measures

Overall Composite





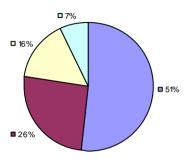


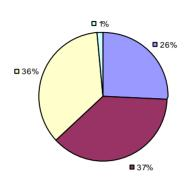
Student Growth

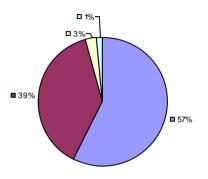
Local measures results not shown due to suppression*

Other Measures

Overall Composite



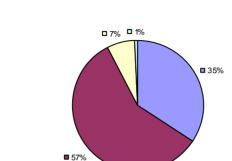




19%

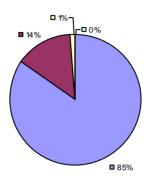
Student Growth

■ 30%

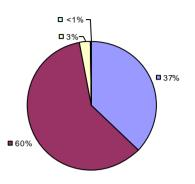


Local Measures

Other Measures



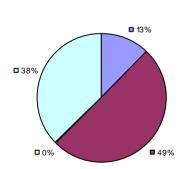
Overall Composite



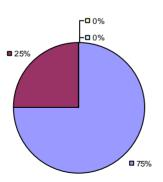
2014-15 PRINCIPAL EVALUATION RESULTS

Student Growth

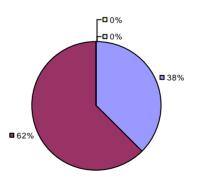
42%



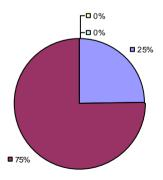
Local Measures



Other Measures



Overall Composite



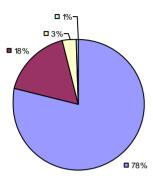
^{*} Data is suppressed if 100% of teachers/principals received the same rating or if the total teachers/principals in an LEA is less than five.

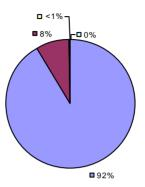
Student Growth

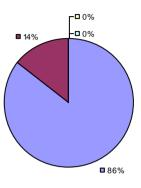
Local measures results not shown due to suppression*

Other Measures

Overall Composite







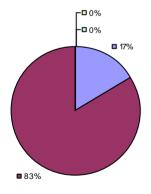
2014-15 PRINCIPAL EVALUATION RESULTS

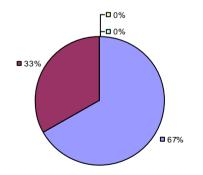
Student Growth

Local measures results not shown due to suppression*

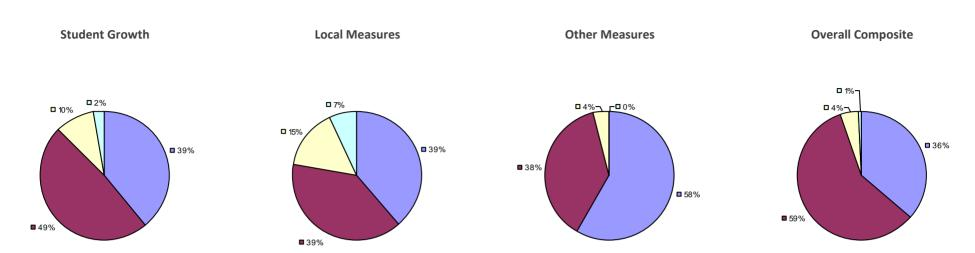
Other measures results not shown due to suppression*

Overall Composite

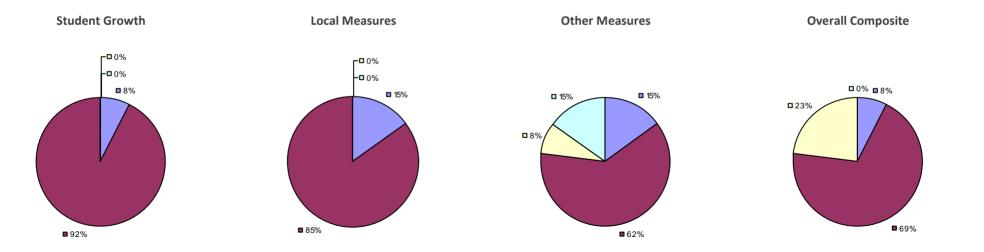




^{*} Data is suppressed if 100% of teachers/principals received the same rating or if the total teachers/principals in an LEA is less than five.



2014-15 PRINCIPAL EVALUATION RESULTS



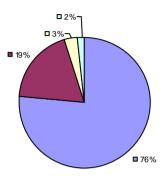
^{*} Data is suppressed if 100% of teachers/principals received the same rating or if the total teachers/principals in an LEA is less than five.

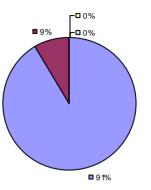
Student Growth

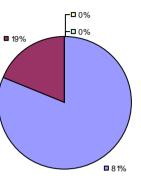
Local measures results not shown due to suppression*

Other Measures

Overall Composite



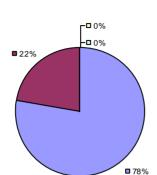




2014-15 PRINCIPAL EVALUATION RESULTS NOT SUBMITTED

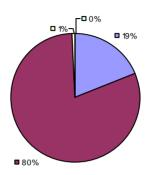
Student Growth

35%

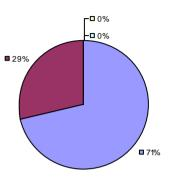


Local Measures

Other Measures



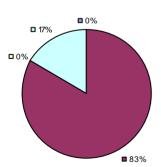
Overall Composite



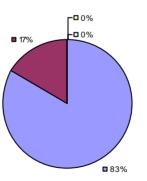
2014-15 PRINCIPAL EVALUATION RESULTS

■ 60%

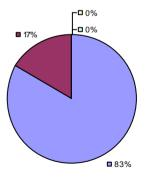
Student Growth



Local measures results not shown due to suppression*



Other Measures Overall Composite



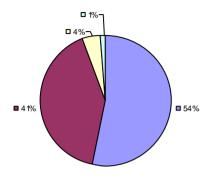
^{*} Data is suppressed if 100% of teachers/principals received the same rating or if the total teachers/principals in an LEA is less than five.

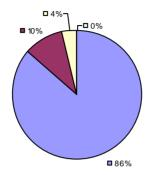
Student Growth

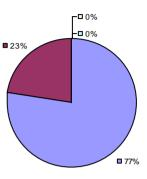
Local Measures

Other measures results not shown due to suppression*

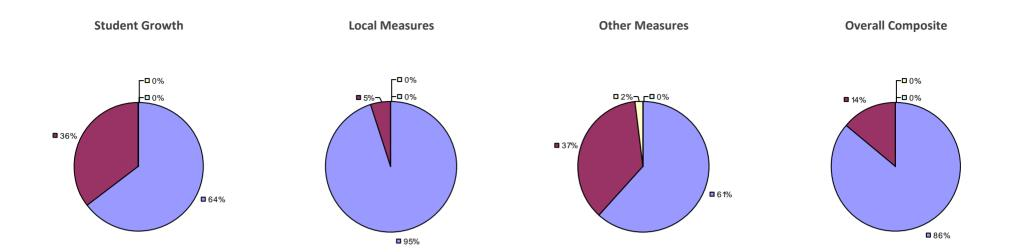
Overall Composite

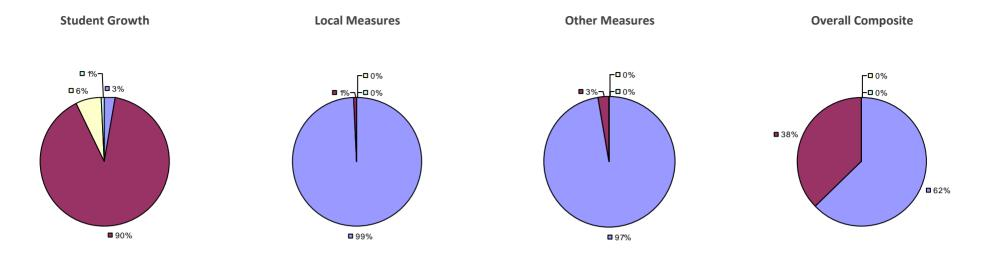


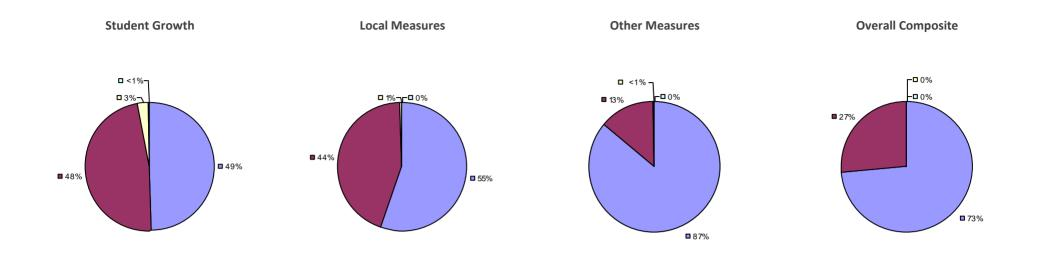




VALLEY STREAM 24 UFSD Education Law 3012-c





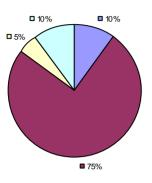


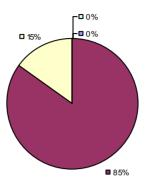
Student Growth

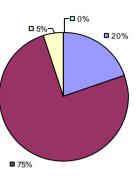
Local measures results not shown due to suppression*

Other Measures

Overall Composite





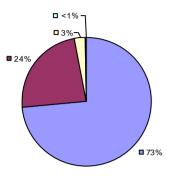


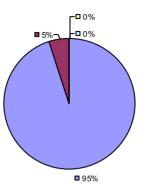
Student Growth

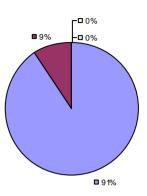
Local measures results not shown due to suppression*

Other Measures

Overall Composite







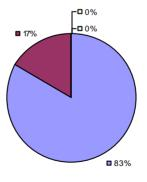
2014-15 PRINCIPAL EVALUATION RESULTS

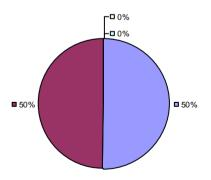
Student growth results not shown due to suppression*

Local measures results not shown due to suppression*

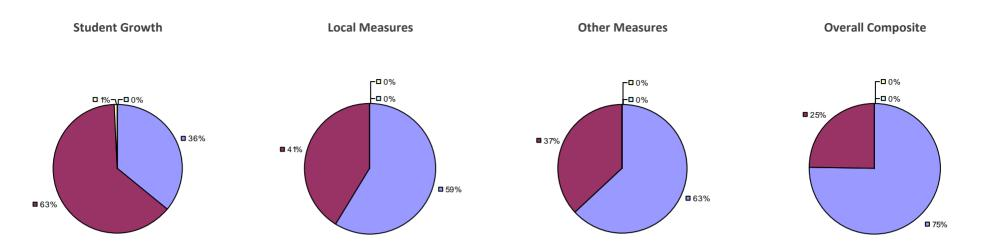
Other Measures



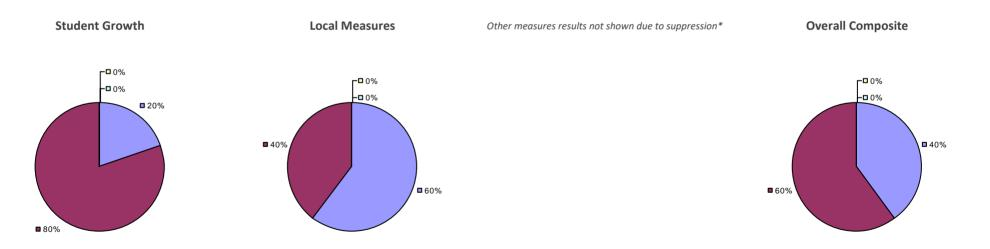




^{*} Data is suppressed if 100% of teachers/principals received the same rating or if the total teachers/principals in an LEA is less than five.



2014-15 PRINCIPAL EVALUATION RESULTS

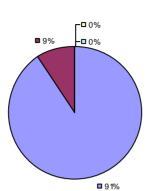


^{*} Data is suppressed if 100% of teachers/principals received the same rating or if the total teachers/principals in an LEA is less than five.

Student Growth

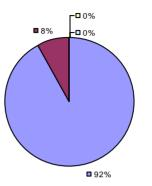
┌□ 0%

■ 83%

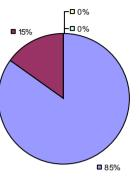


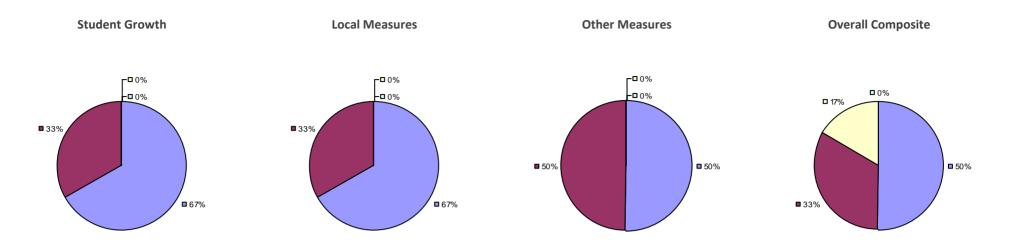
Local Measures

Other Measures



Overall Composite

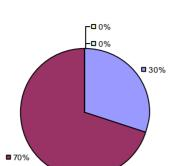




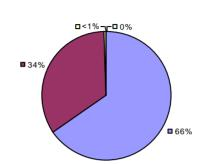
Student Growth



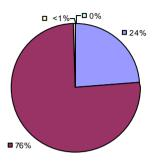
Local Measures



Other Measures



Overall Composite

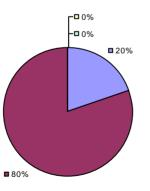


2014-15 PRINCIPAL EVALUATION RESULTS

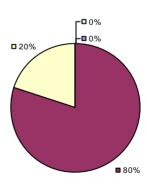
■ 92%

Student growth results not shown due to suppression*



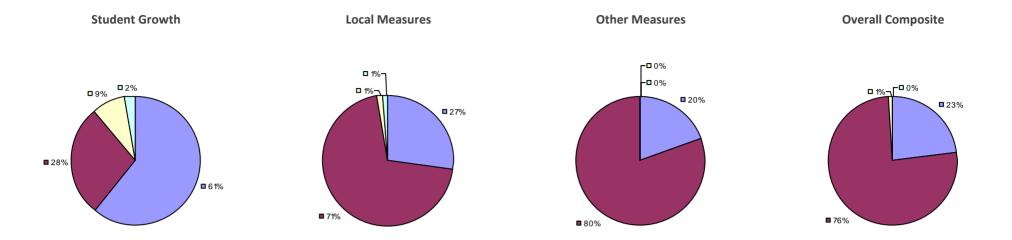


Other Measures



Overall composite not shown due to suppression*

^{*} Data is suppressed if 100% of teachers/principals received the same rating or if the total teachers/principals in an LEA is less than five.

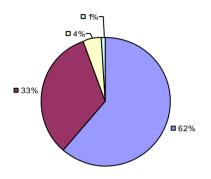


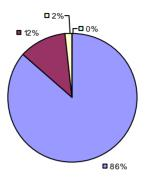
Student Growth

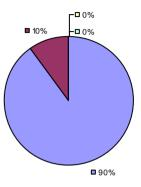
Local measures results not shown due to suppression*

Other Measures

Overall Composite







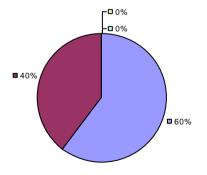
2014-15 PRINCIPAL EVALUATION RESULTS

Student growth results not shown due to suppression*

Local measures results not shown due to suppression*

Other measures results not shown due to suppression*

Overall Composite

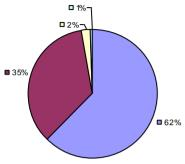


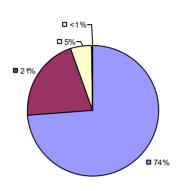
Student Growth

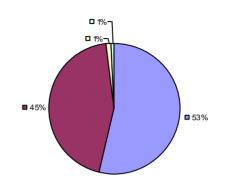
Local Measures

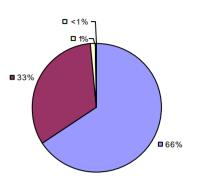


Overall Composite



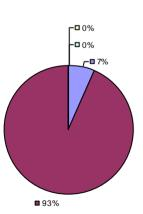




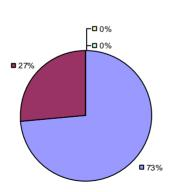


2014-15 PRINCIPAL EVALUATION RESULTS

Student Growth

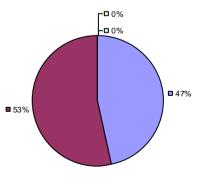


Local Measures

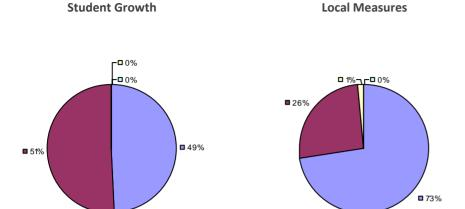


Other measures results not shown due to suppression*



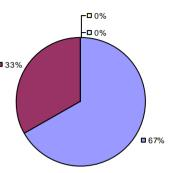


^{*} Data is suppressed if 100% of teachers/principals received the same rating or if the total teachers/principals in an LEA is less than five.

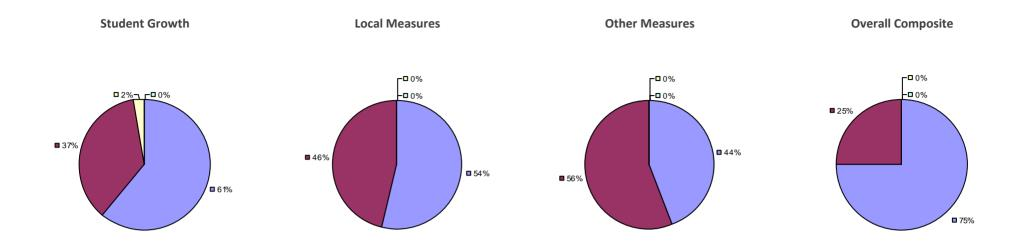


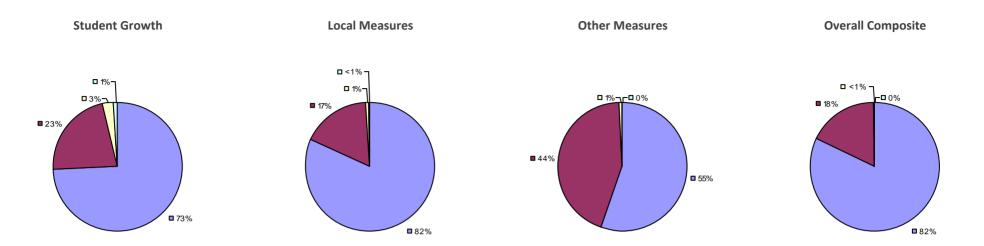
Other measures results not shown due to suppression*

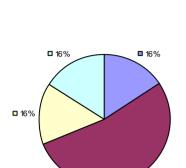
Overall Composite



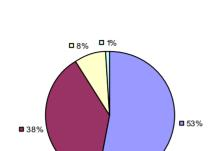
WARSAW CSD Education Law 3012-c



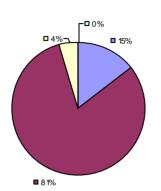




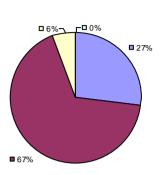
Student Growth



Local Measures



Other Measures

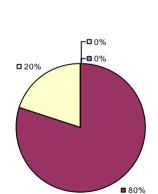


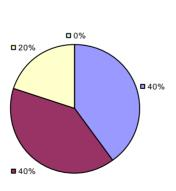
Overall Composite

2014-15 PRINCIPAL EVALUATION RESULTS

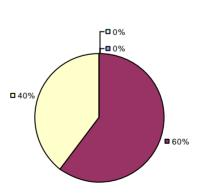
Student Growth

■ 52%





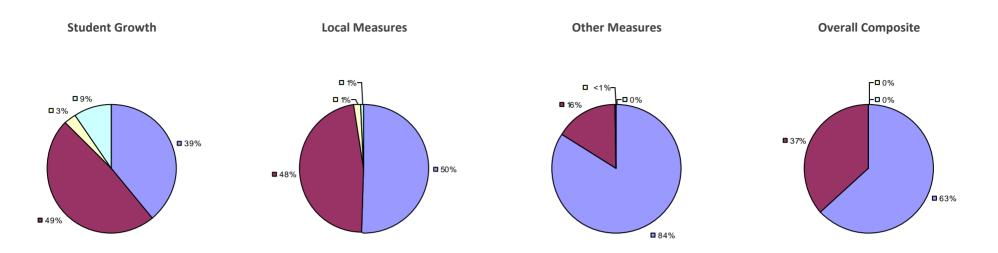
Local Measures



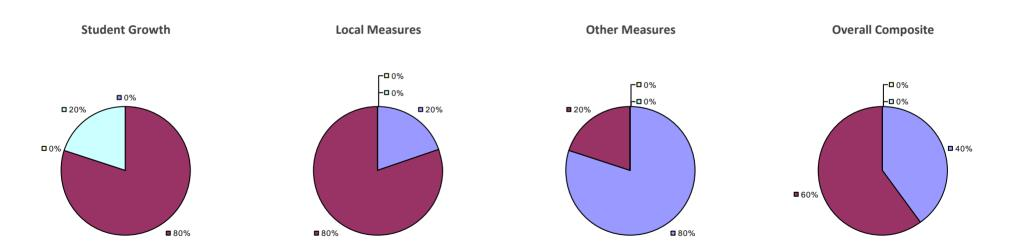
Other Measures

Overall composite not shown due to suppression*

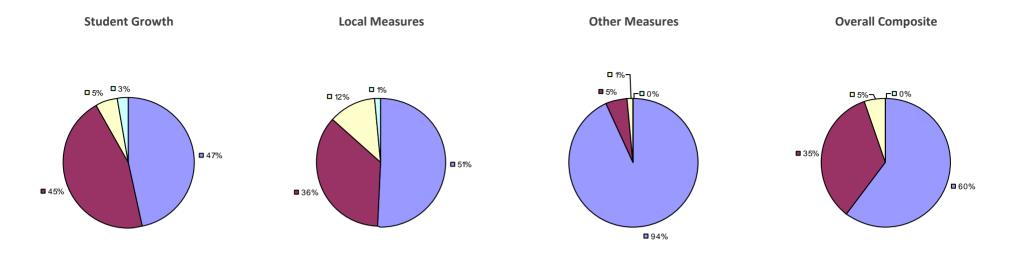
^{*} Data is suppressed if 100% of teachers/principals received the same rating or if the total teachers/principals in an LEA is less than five.



2014-15 PRINCIPAL EVALUATION RESULTS



^{*} Data is suppressed if 100% of teachers/principals received the same rating or if the total teachers/principals in an LEA is less than five.

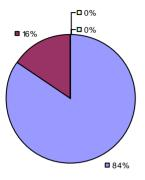


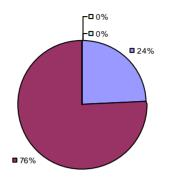


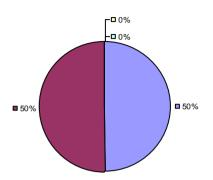
Local measures results not shown due to suppression*

Other Measures

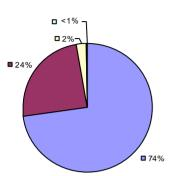
Overall Composite



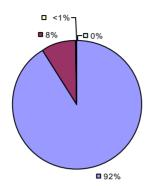




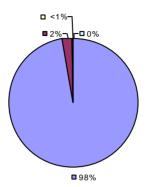
Student Growth



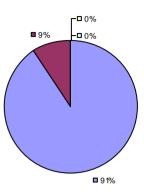
Local Measures



Other Measures

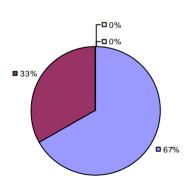


Overall Composite

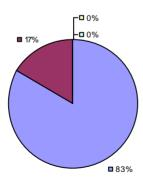


2014-15 PRINCIPAL EVALUATION RESULTS

Student Growth

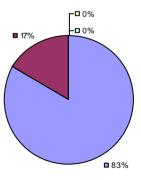


Local Measures

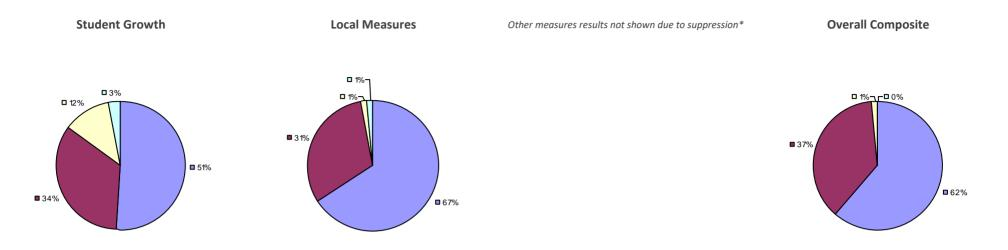


Other measures results not shown due to suppression*

Overall Composite



^{*} Data is suppressed if 100% of teachers/principals received the same rating or if the total teachers/principals in an LEA is less than five.

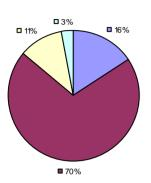


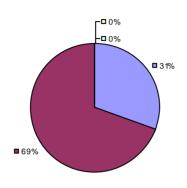
Student Growth

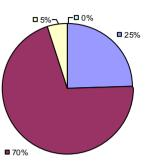
Local Measures

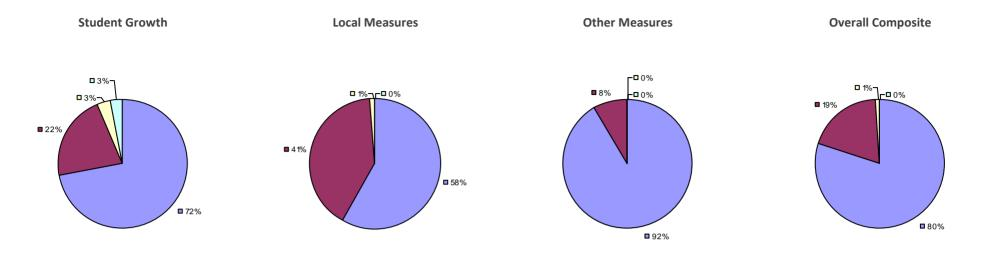
Other measures results not shown due to suppression*

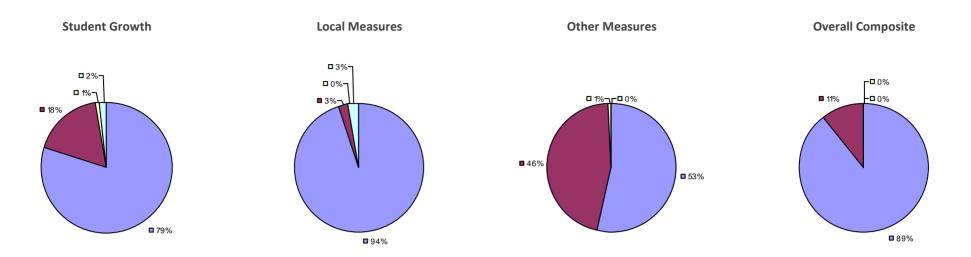
Overall Composite











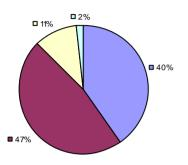
WAYLAND-COHOCTON CSD Education Law 3012-c

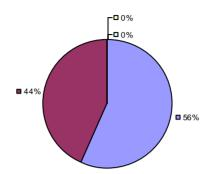


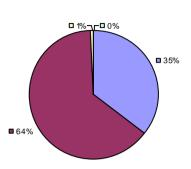
Local measures results not shown due to suppression*

Other Measures

Overall Composite





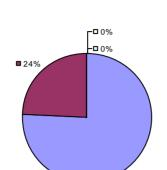




- <1%

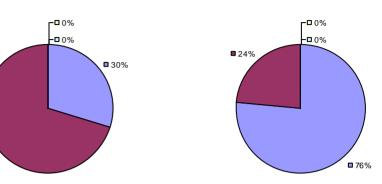
4%-

44%



Local Measures

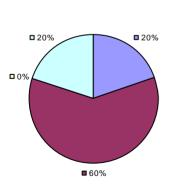
Other Measures



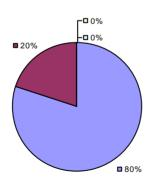
2014-15 PRINCIPAL EVALUATION RESULTS

52%

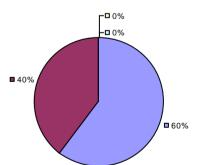
Student Growth



Local Measures



Other measures results not shown due to suppression*



Overall Composite

Overall Composite

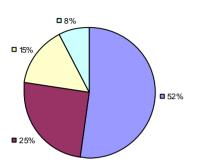
^{*} Data is suppressed if 100% of teachers/principals received the same rating or if the total teachers/principals in an LEA is less than five.

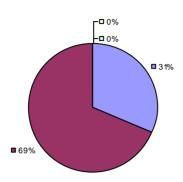
Student Growth

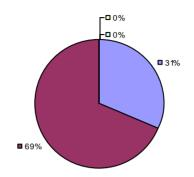
Local Measures

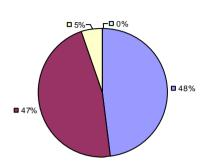
Other Measures

Overall Composite









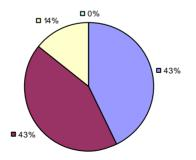
2014-15 PRINCIPAL EVALUATION RESULTS

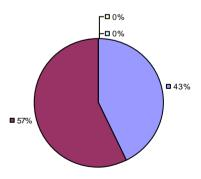
Student growth results not shown due to suppression*

Local Measures

Other measures results not shown due to suppression*

Overall Composite





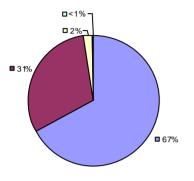
^{*} Data is suppressed if 100% of teachers/principals received the same rating or if the total teachers/principals in an LEA is less than five.

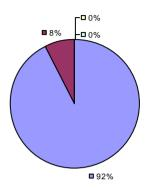
Student Growth

Local measures results not shown due to suppression* Other

Other measures results not shown due to suppression*

Overall Composite



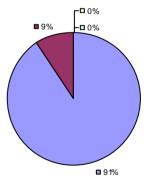


2014-15 PRINCIPAL EVALUATION RESULTS

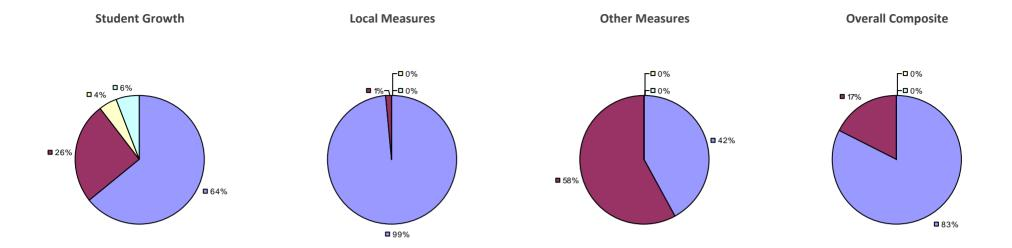
Student growth results not shown due to suppression*

Local measures results not shown due to suppression*

Other measures results not shown due to suppression*



^{*} Data is suppressed if 100% of teachers/principals received the same rating or if the total teachers/principals in an LEA is less than five.

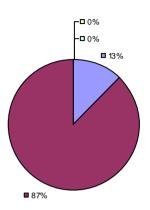


Student Growth

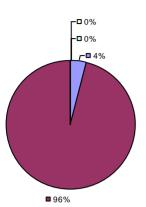
Local measures results not shown due to suppression*

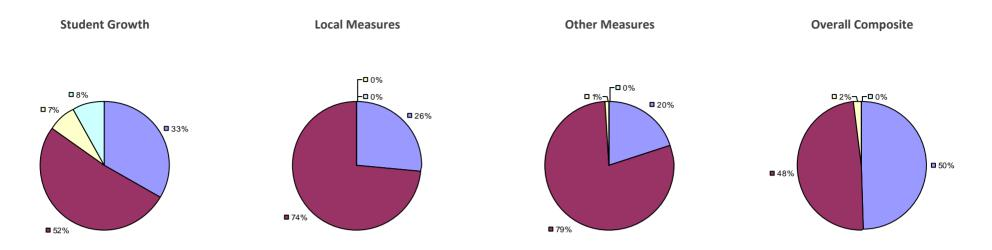
Other measures results not shown due to suppression*

Overall Composite

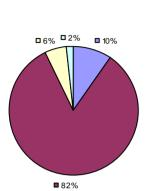


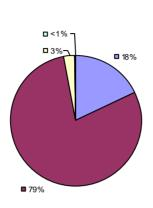
Student Growth



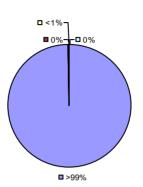


Student Growth

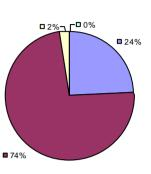




Local Measures



Other Measures



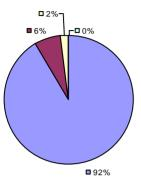
Overall Composite

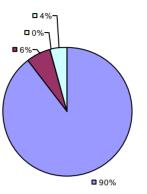
Student Growth

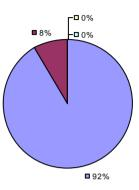
Local measures results not shown due to suppression*

Other Measures

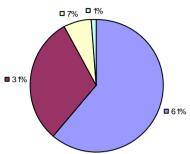
Overall Composite

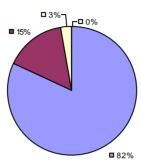


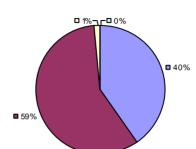


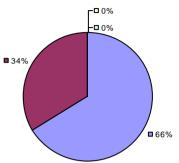






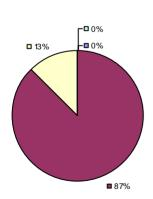


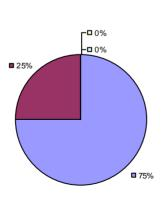


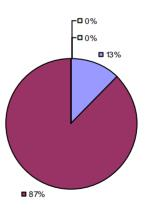


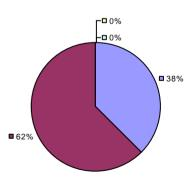
2014-15 PRINCIPAL EVALUATION RESULTS

Student Growth Local Measures Other Measures Overall Composite





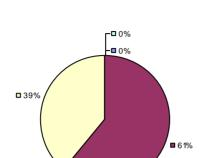




^{*} Data is suppressed if 100% of teachers/principals received the same rating or if the total teachers/principals in an LEA is less than five.

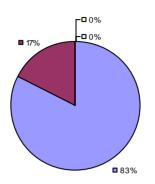


□ 7% **□** 0%

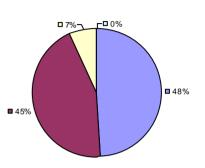


Local Measures

Other Measures



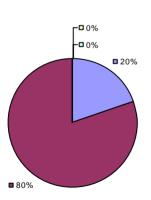
Overall Composite



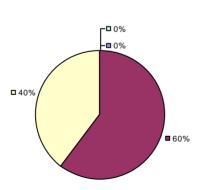
2014-15 PRINCIPAL EVALUATION RESULTS

72%

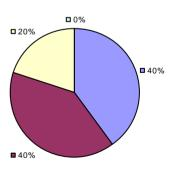
Student Growth



Local Measures



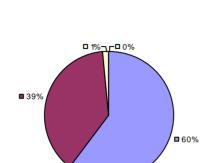
Other measures results not shown due to suppression*



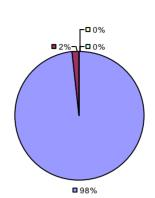
^{*} Data is suppressed if 100% of teachers/principals received the same rating or if the total teachers/principals in an LEA is less than five.

Student Growth

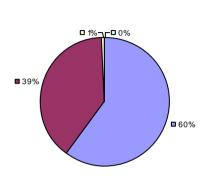
□ 1% □ 1% □ 1% □ 52%



Local Measures



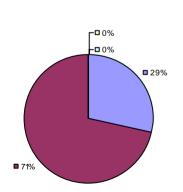
Other Measures

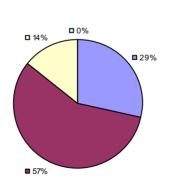


Overall Composite

2014-15 PRINCIPAL EVALUATION RESULTS

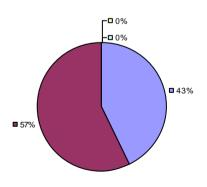
Student Growth





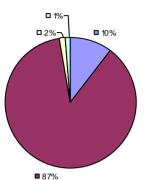
Local Measures

Other measures results not shown due to suppression*

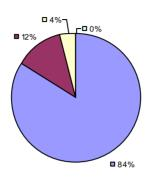


^{*} Data is suppressed if 100% of teachers/principals received the same rating or if the total teachers/principals in an LEA is less than five.

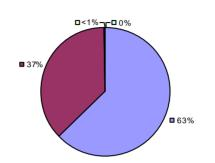
Student Growth



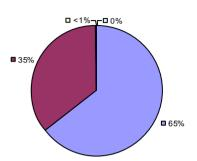
Local Measures



Other Measures



Overall Composite

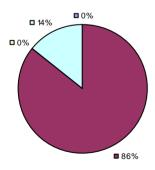


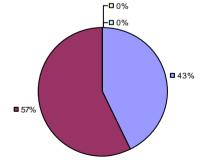
2014-15 PRINCIPAL EVALUATION RESULTS

Student Growth

Local measures results not shown due to suppression*

Other measures results not shown due to suppression*





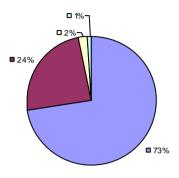
^{*} Data is suppressed if 100% of teachers/principals received the same rating or if the total teachers/principals in an LEA is less than five.

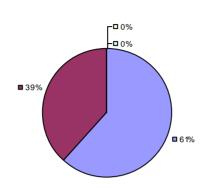
Student Growth

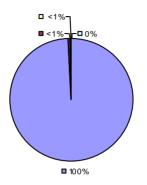
Local Measures

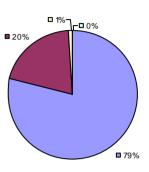
Other Measures

Overall Composite



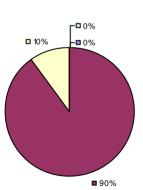




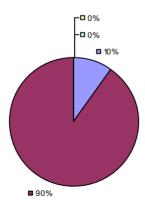


2014-15 PRINCIPAL EVALUATION RESULTS

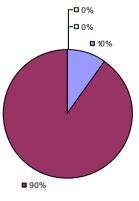
Student Growth



Local Measures

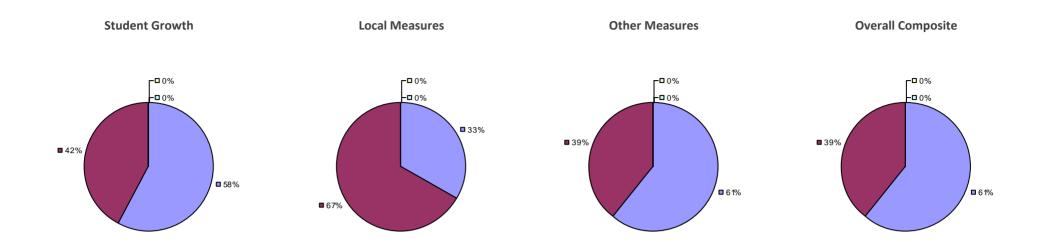


Other measures results not shown due to suppression*



^{*} Data is suppressed if 100% of teachers/principals received the same rating or if the total teachers/principals in an LEA is less than five.

WEST VALLEY CSD Education Law 3012-c

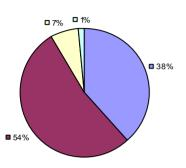


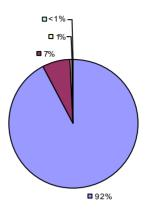
Student Growth

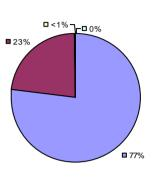
Local measures results not shown due to suppression*

Other Measures

Overall Composite

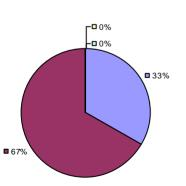






2014-15 PRINCIPAL EVALUATION RESULTS

Student Growth

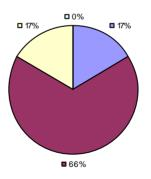




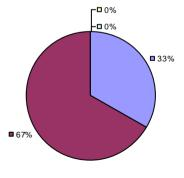
■ 83%

Local Measures

Other Measures



Overall Composite



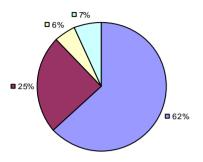
^{*} Data is suppressed if 100% of teachers/principals received the same rating or if the total teachers/principals in an LEA is less than five.

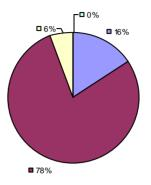
Student Growth

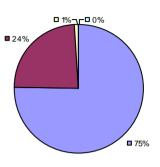
Local measures results not shown due to suppression*

Other Measures

Overall Composite





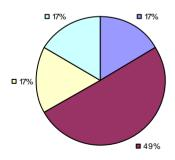


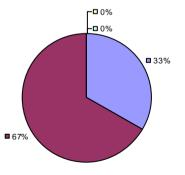
2014-15 PRINCIPAL EVALUATION RESULTS

Student Growth

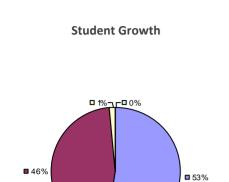
Local measures results not shown due to suppression*

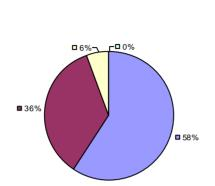
Other measures results not shown due to suppression*



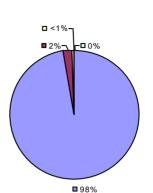


^{*} Data is suppressed if 100% of teachers/principals received the same rating or if the total teachers/principals in an LEA is less than five.

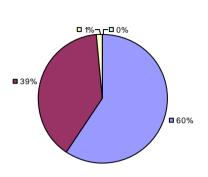




Local Measures



Other Measures

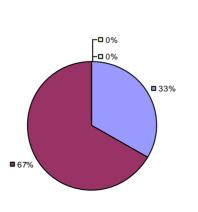


Overall Composite

2014-15 PRINCIPAL EVALUATION RESULTS

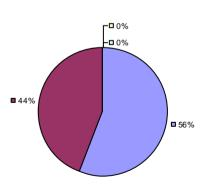
Student Growth

0%

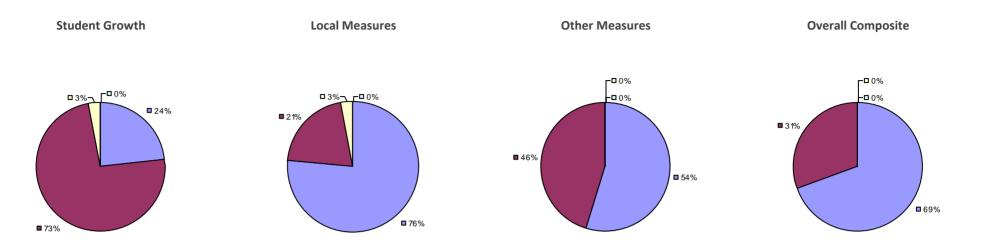


Local Measures

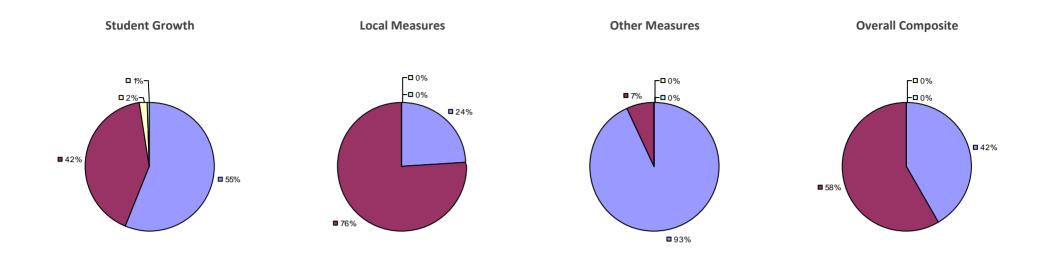
Other measures results not shown due to suppression*

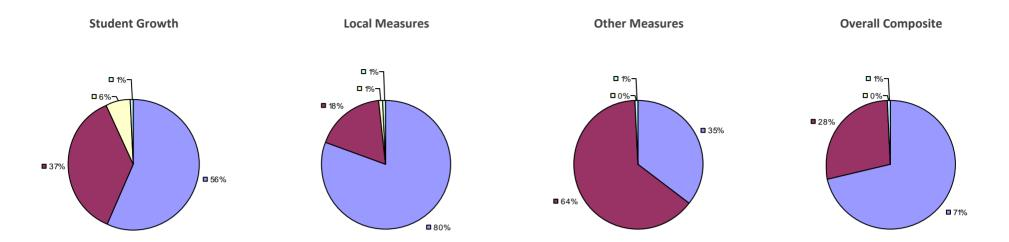


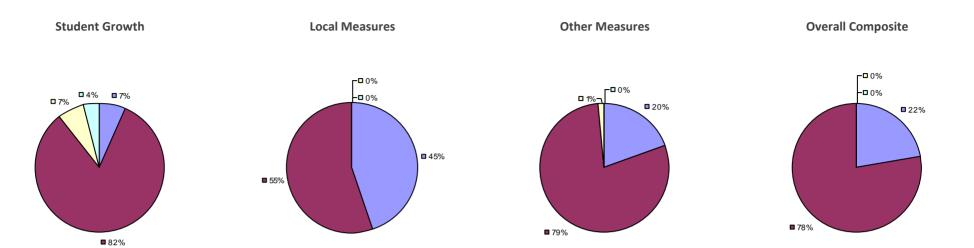
^{*} Data is suppressed if 100% of teachers/principals received the same rating or if the total teachers/principals in an LEA is less than five.

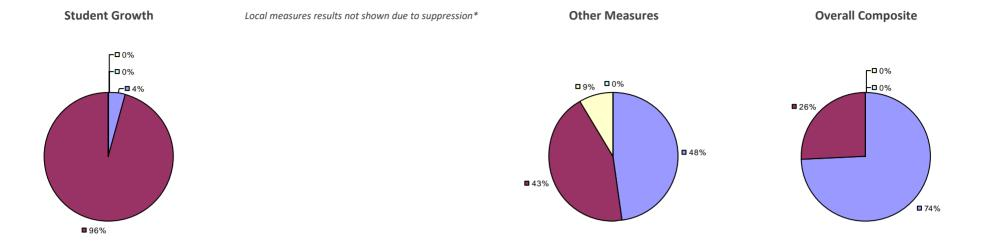


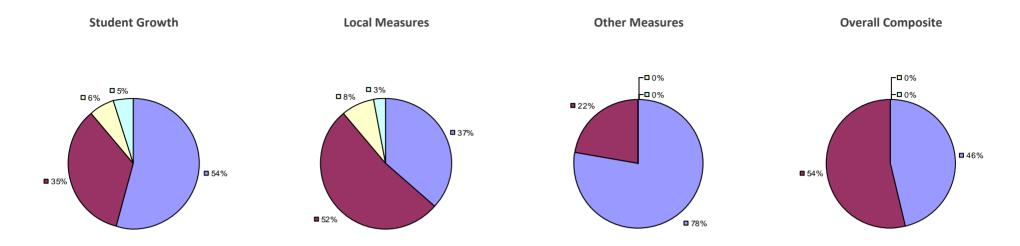
WESTHAMPTON BEACH UFSD Education Law 3012-c

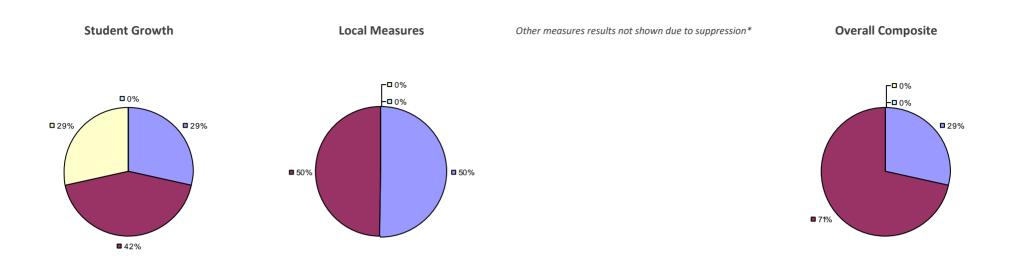


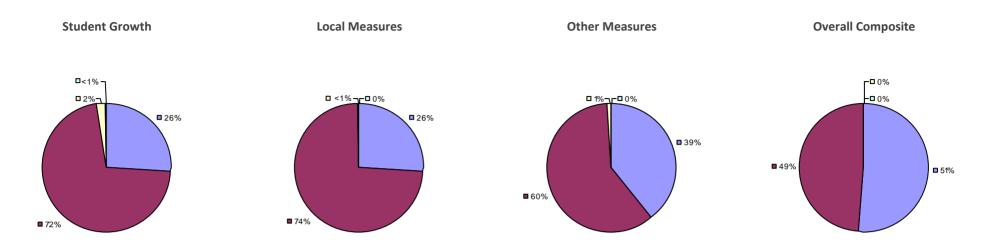




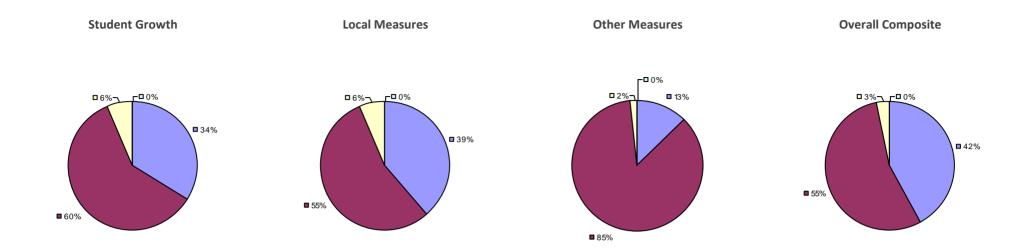






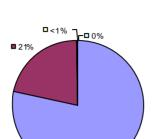


WHITEHALL CSD Education Law 3012-c



Student Growth

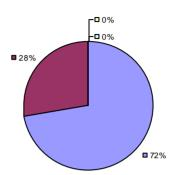
28%



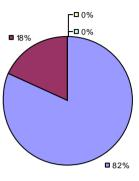
■ 79%

Local Measures

Other Measures



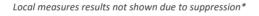
Overall Composite



2014-15 PRINCIPAL EVALUATION RESULTS

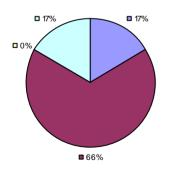
□ 67%

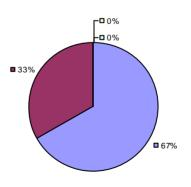
Student Growth

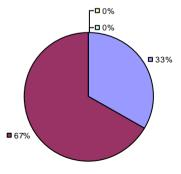


Other Measures

Overall Composite







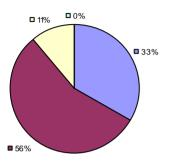
^{*} Data is suppressed if 100% of teachers/principals received the same rating or if the total teachers/principals in an LEA is less than five.

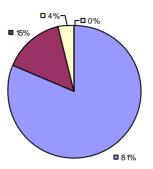
Student Growth

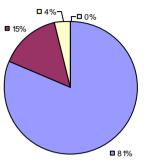
Local measures results not shown due to suppression*

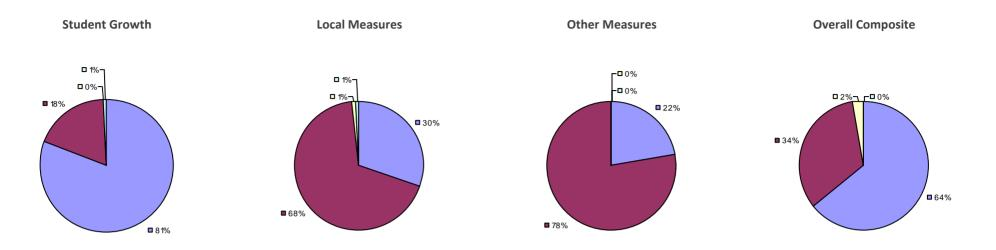
Other Measures

Overall Composite





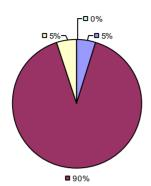




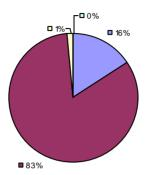
Student Growth

1% 44% 55%

Local Measures

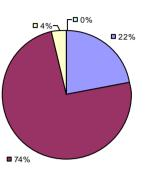


Other Measures



■ 38%

Overall Composite



2014-15 PRINCIPAL EVALUATION RESULTS

49%

Student Growth

Local Measures

Other Measures

50%

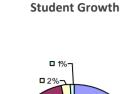
■62%

■ 50%

Overall composite not shown due to suppression*

^{*} Data is suppressed if 100% of teachers/principals received the same rating or if the total teachers/principals in an LEA is less than five.

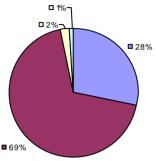
WILLIAMSON CSD Education Law 3012-c

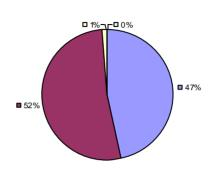


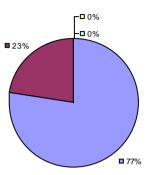
Local measures results not shown due to suppression*

Other Measures

Overall Composite





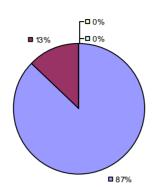


Student Growth

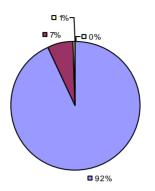
46%



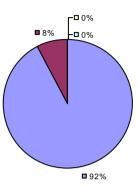
Local Measures



Other Measures

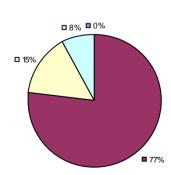


Overall Composite

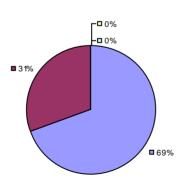


2014-15 PRINCIPAL EVALUATION RESULTS

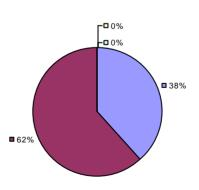
Student Growth



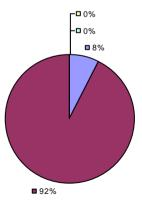
Local Measures



Other Measures



Overall Composite



^{*} Data is suppressed if 100% of teachers/principals received the same rating or if the total teachers/principals in an LEA is less than five.

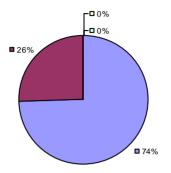
WILLSBORO CSD Education Law 3012-c

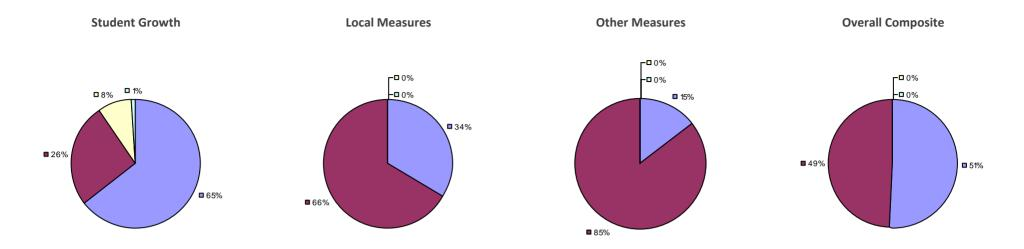
Student growth results not shown due to suppression*

Local measures results not shown due to suppression*

Other Measures

Overall composite not shown due to suppression*



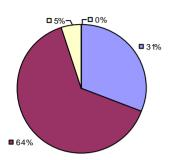


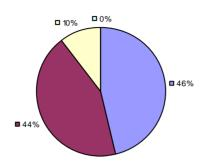
Student Growth

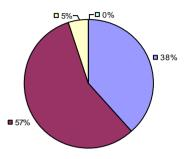
Local Measures

Other measures results not shown due to suppression*

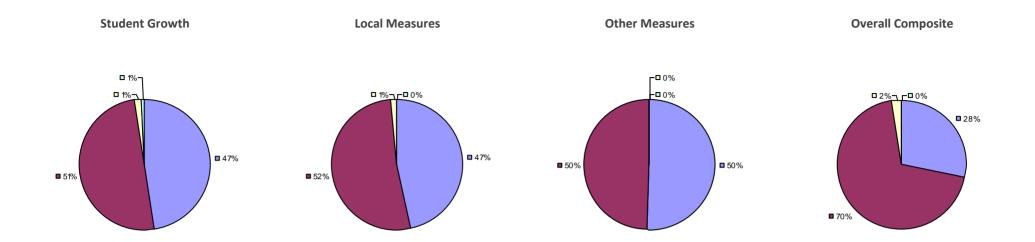
Overall Composite





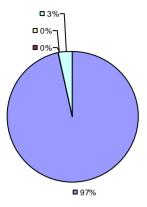


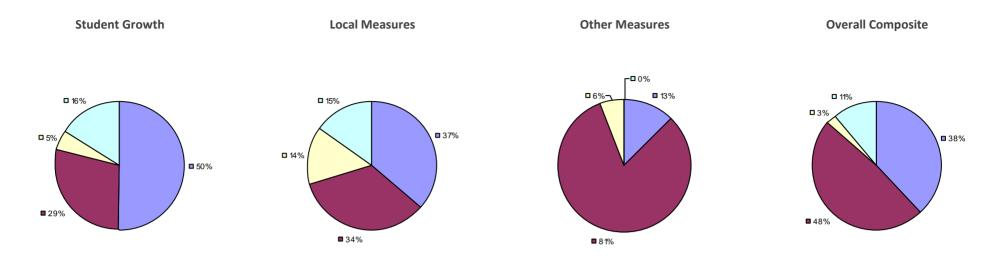
WINDSOR CSD Education Law 3012-c



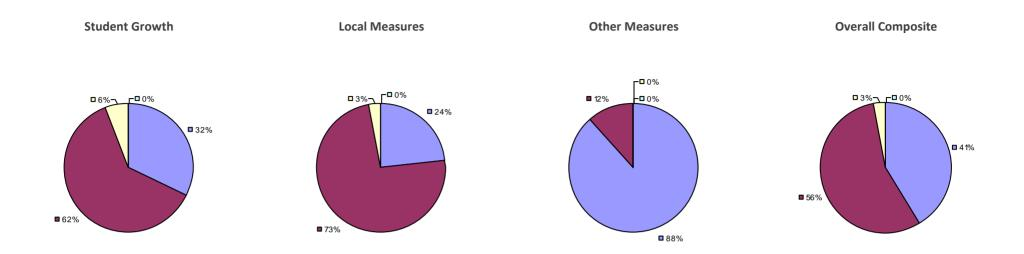
Student Growth

Local measures results not shown due to suppression* Other measures results not shown due to suppression* Overall composite not shown due to suppression*





WYNANTSKILL UFSD Education Law 3012-c

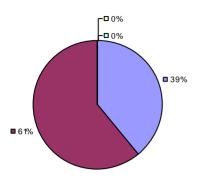


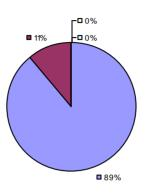
Student Growth

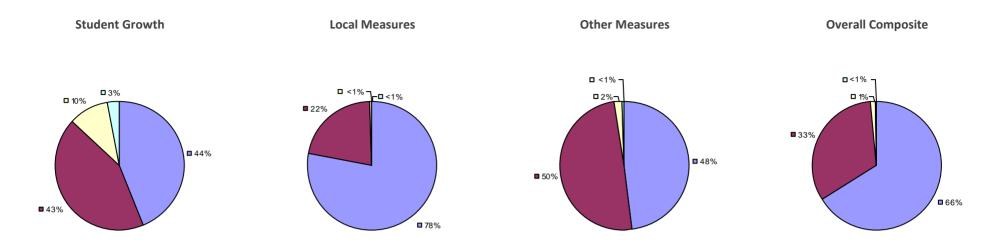
Local measures results not shown due to suppression*

Other Measures

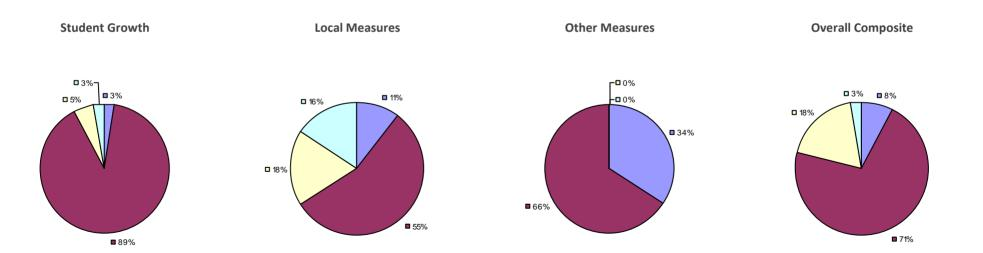
Overall composite not shown due to suppression*





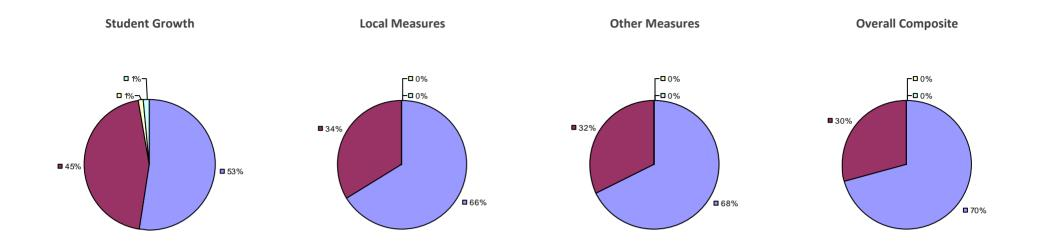


2014-15 PRINCIPAL EVALUATION RESULTS



^{*} Data is suppressed if 100% of teachers/principals received the same rating or if the total teachers/principals in an LEA is less than five.

YORK CSD Education Law 3012-c

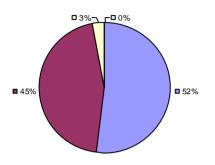


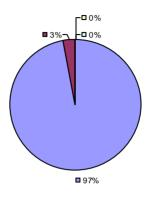
Student Growth

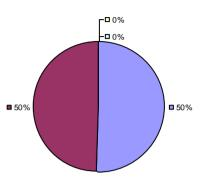
Local measures results not shown due to suppression*

Other Measures

Overall Composite





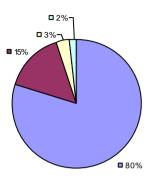


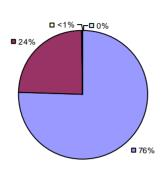
Student Growth

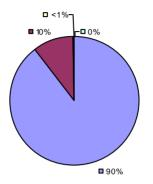


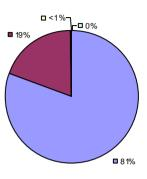
Other Measures

Overall Composite









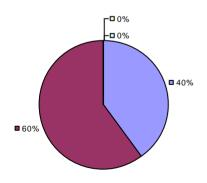
2014-15 PRINCIPAL EVALUATION RESULTS

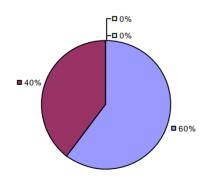
Student Growth

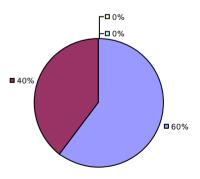


Other measures results not shown due to suppression*

Overall Composite







^{*} Data is suppressed if 100% of teachers/principals received the same rating or if the total teachers/principals in an LEA is less than five.