### **2012-13 Budget Presentation**

**College and Career Readiness** 

Dr. John B. King, Jr.

President of the University of the State of New York

and

Commissioner of Education

January 23, 2012

### Fact Sheet of NY Schools

### The scale of our responsibility:

- More than 4,680 public schools in 696 school districts
- More than 1,800 non-public schools
- More than 180 operating public charter schools
- More than 3 million students

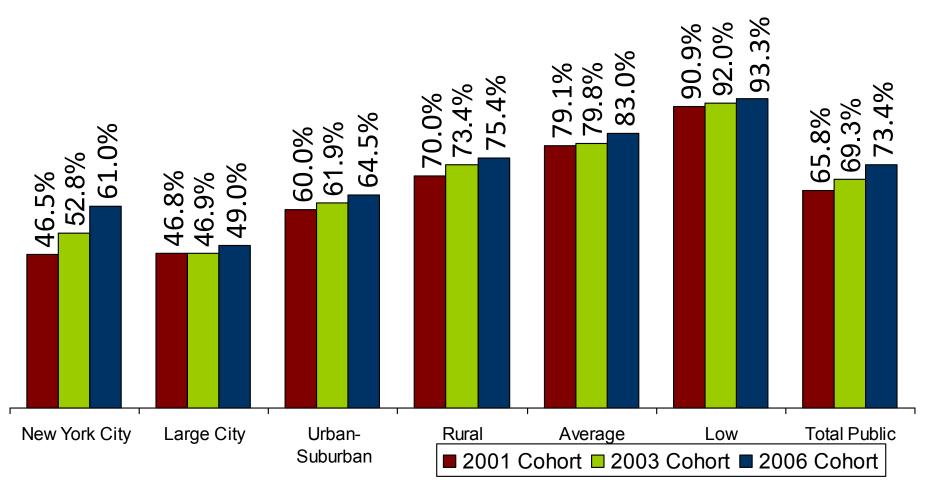
>Of the approximately 2.7 million public school students:

- 48% receive free and reduced lunch
- 8% are English language learners
- 14% are students with disabilities

### Statewide Graduation Rates are Up

#### % Students Graduating with Regents or Local Diploma After 4 Years

Results through June, All Students



### Our Challenge:

### **Graduating All Students College and Career Ready**

New York's 4-year high school graduation rate is 73.4% for All Students However, the gaps are disturbing.

#### June 2010 Graduation Rate

#### Graduation under Current Requirements

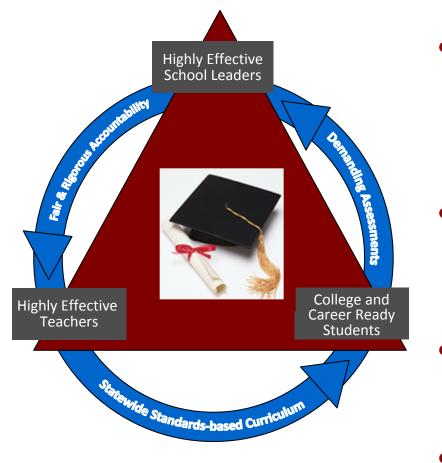
	% Graduating
All Students	73.4
American Indian	59.1
Asian/Pacific Islander	82.6
Black	57.7
Hispanic	57.3
White	84.1
English Language Learners	s 40.3
Students with Disabilities	44.1

Calculated College and Career Ready\*

	% Graduating
All Students	36.7
American Indian	21.4
Asian/Pacific Islander	56.4
Black	12.8
Hispanic	14.9
White	50.6
English Language Learners	s 6.1
Students with Disabilities	4.7

\*Students graduating with at least a score of 75 on Regents English and 80 on a Math Regents, which correlates with success in first-year college courses. Source: NYSED Office of Information and Reporting Services

## **Regents Reform Agenda**



- Implementing Common Core standards and developing curriculum and assessments aligned to these standards to prepare students for success in college and the workplace
- Building instructional data systems that measure student success and inform teachers and principals how they can improve their practice in real time
- Recruiting, developing, retaining, and rewarding effective teachers and principals
- Turning around the lowest-achieving schools

### **Regents Reform Agenda: Our Resources**

#### Legislative Support

Your legislative support has been an integral part of the Regents Reform Agenda:

- P-20 Data System
- Teacher/Principal Evaluation System
- Educational Partnership Organizations
- Charter Schools Accountability and Expansion

#### Financial Investments Targeted for Education Reform

- Race to the Top \$696.6 million
- Title I-School Improvement Grants \$395 million
- Federal Teacher Incentive Fund \$40.5 million
- Federal IES Grant Data System \$27.5 million
- Public-Private Partnerships: Smart Scholars Early College Initiative \$12.0 million
- Federal Charter Schools \$113.3 million
- State Capital Funds- P-20 Data System \$20.4 million
- Regents Research Fund Fellows Program --- \$8.0 million raised to date

Nearly 94% of these funds are used for grants to districts, schools and Higher Ed institutions

# **Regents Reform Agenda Accomplishments**

The most meaningful reform of our schools in a generation

#### **Curriculum and Assessment**

- Implementing Common Core and Pre-K Learning Standards
- Launched Network Teams and <u>EngageNY.org</u>
- Taking a leadership role on the PARCC\* Governing Board

#### Data Systems

- Signed data sharing agreements and MOUs with SUNY/CUNY
- Expanded data collection and improved data access for schools

#### Teachers and Leaders

- Adopted teaching standards and teacher/principal evaluation regulations
- Awarded 11 grants for clinically-rich Graduate Teacher Preparation Pilot Programs

#### School Turnaround

- Integrated NCLB and IDEA Accountability Systems
- Competitively awarded Federal School Improvement Grants (SIG) to 10 school districts
- Launched the School Innovation Fund (SIF) competitive grant program in 3 school districts

### EngageNY.org

							Sign up To Engag	ge Log in
engag Our Students. The	-00	about	common core	teache	er / leader effectiveness	inquiry/DDI	news & events	contact us
Teachers	Principals	Netv	vork Teams/I	NTEs	Administrators	Find engage	eNY resource Fin	d
Con	ımoı	n C	Core			For Teach Common Core	ers	
			Curriculum Exemplars For Principals					
	16 B	-			EV.	Common Core	Instructional Shifts	eline
"The Common Core is all about making					For Network Teams/NTEs Common Core Instructional Shifts Common Core Implementation Timeline For Administrators			
sure our students are equipped for success when they graduate."								
	cess look like t				ore standards serve every student		Instructional Shifts	eline

as a guidepost for educators – so that we can ensure that every student across New York is on track for college and career success.

Here you will find resources to guide your implementation:

Teacher Evaluation Road Map: 2011-12

### Teacher and Principal Evaluation: Building a System of Continuous Improvement

Annual Evaluations	<ul> <li>Required for all teachers and principals</li> </ul>		
Clear, Rigorous Expectations	<ul> <li>New York State Teaching Standards</li> <li>Interstate School Leaders Licensure Consortium Standards</li> </ul>		
Multiple Measures	<ul> <li>20% Student Growth on State Tests or Comparable Measures</li> <li>20% Locally Selected Measures of Student Achievement</li> <li>60% Other (observations, student feedback, etc.)</li> </ul>		
Differentiated Rating Levels	<ul> <li>Highly effective, Effective, Developing, Ineffective</li> </ul>		
Regular Feedback	<ul> <li>Frequent, ongoing, and linked to professional development opportunities</li> </ul>		
Significant Factor	<ul> <li>In employment decisions, supplemental compensation</li> </ul>		

## Funding to Support NYS Assessment Program

#### 2012-13 \$10 Million Budget Request

General Fund support to sustain current exams	\$8.5 M
Development of new English language arts (ELA)	
grade 9 and 10 exams	\$1.5 M

#### The New York State Testing Program is critical to drive instructional improvement



- Key component of the State's accountability system
- Needed for successful teacher and principal evaluation system
- A key measure of taxpayers' "return on investment"
- 5 exams required for Regents Diploma (English, Integrated Algebra, Living Environment or Earth Science, Global History and Geography, U.S. History and Government)
- 8 exams required for Regents Diploma with Advanced Designation
- More than 2 million Regents exams taken annually
- Nearly 3 million grades 3-8 tests taken annually

### Enhancing Test Integrity 2012-13 \$2.1 Million Budget Request

The Board of Regents is committed to ensuring the integrity of the Grades 3-8 tests and Regents exams.

- Independent review of SED's procedures related to incident reporting and follow-up on allegations of testing impropriety
  - A report is due to the Board of Regents at their February meeting
- Requesting \$2.1 million
  - \$1.0 million to perform erasure analysis
  - \$700,000 for inter-rater reliability studies
  - \$200,000 to support statistical data forensics
  - \$200,000 to pilot computer-based testing
- Beginning in 2012-13 school year, prohibit teachers from scoring their own students' State assessments

Ensure continued development of our testing program into a sophisticated and rigorous system necessary for meaningful education reform

# Critical Regents 2012-13 Budget Request

Assessment Program	\$10,000,000		
General Fund support to sustain current exams		\$8.5 M	
Continuation of funding from 2011-12 January 2013 Regents Exams	\$7.0 M \$1.5 M		
Development of new English language arts (ELA) 9 and 10 exams		\$1.5 M	
Enhance Test Integrity	\$2	,100,000	

The 2012-13 Regents Budget Request also included continuation of funding provided by the Legislature in 2011-12 for the GED program (\$700,000)

#### Fully functioning system is essential for reform

# The 3020-a system is broken – it takes too long and costs too much – and needs to be fixed

- SED's 2011 legislative proposal (A.6225 Nolan/S.4629 Flanagan) would make programmatic and fiscal reforms to:
  - Realize cost-savings by aligning incentives
  - Control costs by authorizing the Commissioner to:
    - Disqualify hearing officers who do not meet timelines
    - Establish maximum rates for arbitrators and limit study hours that can be claimed
  - Reduce the length of time to resolve cases
  - Result in a net savings to school districts

# **Expanding Access to Higher Education**

#### **Education Equity for DREAMers Act**

- Give undocumented immigrants the opportunity to access higher education by making State financial aid available
  - Our economic growth depends on a vibrant, well-educated workforce
  - Too many New Yorkers are denied the opportunity to the education they need to fully participate in our economy

#### TAP for Early College High School Students (S.5647 – Flanagan)

- Early College High Schools are an innovative strategy to increase access to postsecondary education for disadvantaged students
  - Accelerate completion of high school studies while earning transferable college credits

### **Regents Reform Agenda: Next Steps**

#### **Curriculum and Assessment**

- Curriculum models in English Language Arts/Literacy and Mathematics for grades P-12
- 100's of videos of exemplary classroom teaching available to educators statewide
- Expanded content and instructional resources on EngageNY.org

#### Data Systems

- Education Data Portal RFPs
  - Data Dashboards (teacher, parent, and student access to educational data)
  - Content and Collaboration (public and educator access to Common Core-aligned curriculum/instructional resources)

#### **Teachers and Leaders**

- More clinically-rich educator preparation pilot programs
- Additional guidance and support to implement new teacher/leader evaluation system
- Building new, more rigorous assessments for teacher/principal certification

#### School Turnaround

- Continue technical assistance to SIG districts on teacher/leader evaluation plans
- Second round of the School Innovation Fund (SIF) competitive grants program
- Make RTTT funds available to build capacity in districts with persistently lowest achieving schools
- Seek legislation to empower the Regents to intervene in chronically underperforming schools

# **NCLB Waiver Initiative**

### An Opportunity for NY to:

- Concentrate efforts on those schools that most need support
- Measure students' college and career readiness
- Incorporate student growth measures
- Utilize new diagnostic tools to measure schools' performance and coordinate use of funds
- Assist the lowest performing five percent of the schools in the state to implement whole school reform models
- Identify districts with the lowest subgroup performance (e.g. students with disabilities, English language learners, low income) and focus 5% to 15% of their Title I and II funds on improving subgroup performance
- Identify Reward schools and provide them with new flexibility

#### To Receive Flexibility, NY must

- Set College- and Career-Ready Standards for All Students
- Develop Systems of Differentiated Recognition and Accountability (including the use of student growth to help identify schools for support and intervention)
- Support Effective Teaching and Leadership (including the use of multiple, valid measures that significantly factor student growth into teacher and principal evaluations)
- Reduce Duplication and Unnecessary Burden

### State Aid to Schools

### Regents 2012-13 Proposal

- Recommends an increase for education of \$805 million, approximately 4%, aligned with the growth in personal income
- Directs 73% of the increase in General Support for Public Schools to high-need school districts with limited ability to raise revenues under the tax cap
- Enhances transparency and simplifies school funding by (1) incorporating the GEA into the school aid base, and (2) eliminating GEA moving forward so there is only one formula
- Makes tough but fair choices in reining in the growth of expense-based aids:
  - Controls out-year growth in BOCES Aid and Transportation Aid by focusing resources towards high-need districts
  - Recommends ways to moderate future Building Aid growth without affecting allocations for existing projects

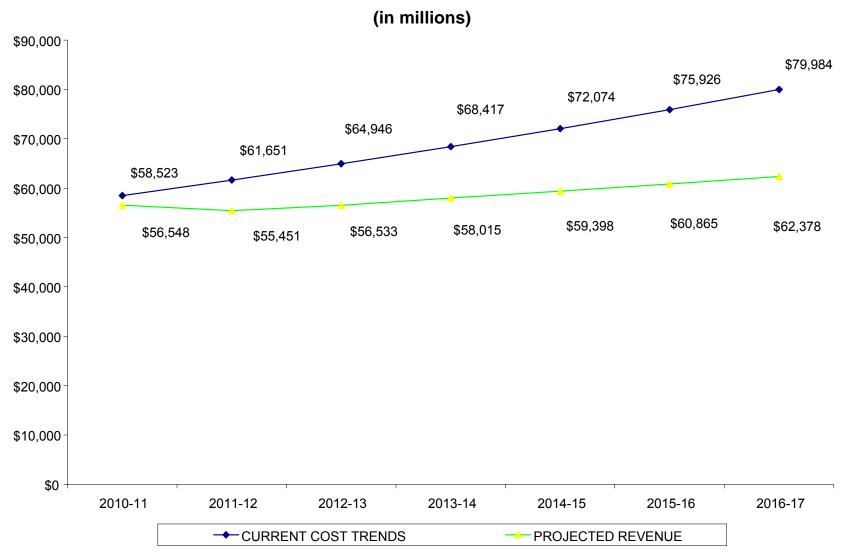
The cap on future State aid and local revenues requires a multi-year approach with a realistic Foundation Aid that allows districts to plan 5-years ahead

### Regents 2012-13 State Aid Proposal

Program	2011-12 School Year	Regents 2012-13 Request	Regents Change from Base
General Purpose Aid <ul> <li>Adjusted Foundation Aid</li> <li>Early Childhood Education/UPK</li> <li>New Formula High Tax Aid</li> <li>Charter School Transition Aid</li> <li>Reorg. Incentive Operating Aid</li> </ul>	<u>\$12,991</u> \$12,573 \$388 \$0 \$27 \$3	<u>\$13,482</u> \$12,949 \$441 \$58 \$31 \$3	<u>\$491</u> \$376 \$53 \$58 \$4 \$0
Support for Students with Disabilities	\$792	\$861	\$69
BOCES/Career and Technical Ed	\$917	\$940	\$23
Instructional Materials Aids	\$281	\$289	\$8
Expense-Based Aids	\$4,236	\$4,397	\$161
Computerized Aids Subtotal	\$19,217	\$19,969	\$752
All Other Aids	\$284	\$287	\$3
Total GSPS*	\$19,501	\$20,256	\$755
Competitive Grants	\$0	\$50	\$50
Grand Total	\$19,501	\$20,306	\$805

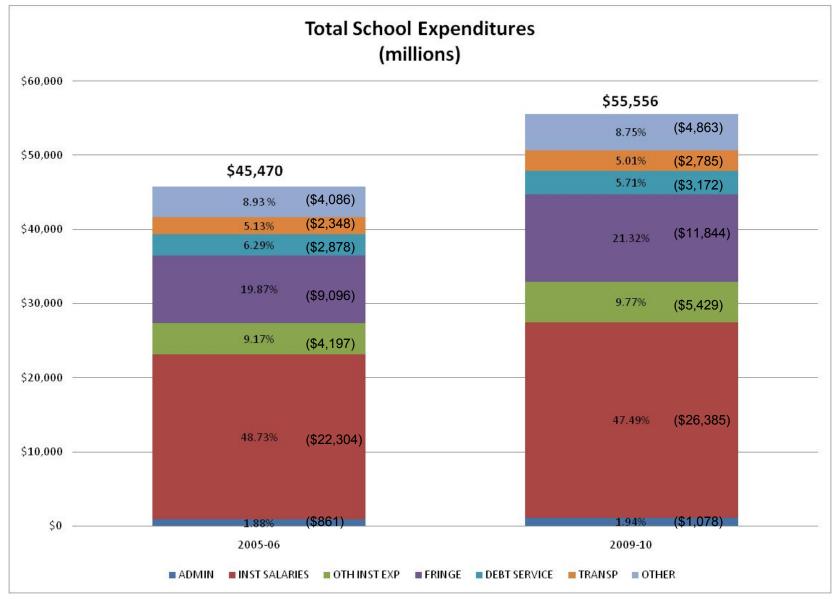
\*General Support for Public Schools

### Impact of Caps on Local and State Revenues for School Districts



Source: New York State Board of Regents Item. "Development of 2012-13 Regents State Aid Proposal." http://www.regents.nysed.gov/meetings/2011Meetings/October2011/1011sad1.pdf

### School District Expenditures (2005-06 vs 2009-10)



### Mandate Relief

### **Recent Regents Mandate Relief Efforts**

- Repealed school facility report card
- Repealed school bus idling reports
- Provided flexibility with bus driver safety training
- Repealed requirements for vision screenings for hyperopia
- Provided additional certification flexibility with regard to assignment of teachers in school districts and BOCES to provide for more cost-effective operations

#### Regents Proposals Adopted in 2011 Mandate Relief Legislation

- Biennial (instead of annual) preschool census
- School bus planning based on actual ridership and regional transportation pilot projects
- Claims auditing flexibility
- Shared superintendents for small districts

### 2012 Regents Mandate Relief Proposals

- The Regents State Aid Proposal includes mandate relief recommendations so this year we will be sending you a bill to reduce even more unnecessary requirements and burdens on school districts
- We have compiled a list of 151 mandates collected from the field <u>http://www.p12.nysed.gov/fmis/mandaterelief/home.html</u>

# **Protecting Educational Opportunity**

While Containing Special Education Costs

### The Regents Regulatory Actions

- Provided flexibility for addressing mid-year programming needs without additional cost
- Eliminated unnecessary minimum service requirements
- Issued proposed regulations to

   align the timeframe for preschool evaluations with the school age standard of 60 days, and
   reduce the paperwork burden for psychologists when they determine that a psychological reevaluation is unnecessary

#### Proposed Statutory Revisions

- Eliminate unnecessary reporting requirements
- More closely align the Committee on Special Education (CSE) to the federal requirements and eliminate the need for Sub-Committees on Special Education
- Ensure more timely resolution of disputes by reducing the statute of limitations for impartial hearings from two years to one year generally and to 180 days for tuition reimbursement hearings
- Allow district choice of preschool evaluators

### Adult Career and Continuing Education Services (ACCES)

#### Fully focused on our Adult Population

- ACCES-VR helped more than 12,000 individuals with disabilities get a job for estimated annual earnings of \$206 million
- Independent living centers provided services to nearly 82,000 individuals
- Provided oversight for 500 proprietary schools serving 200,000 students
- Provided adult education services for over 123,000 adults



# High School Equivalency/ GED®

#### **New Challenges**

- Passing the GED<sup>®</sup> test is the primary method to achieve a Regents High School Equivalency Diploma in New York State
- Changes to the GED<sup>®</sup> test planned by GEDTS (private, for-profit company) to begin on January 1, 2014, present serious additional challenges to those seeking the High School Equivalency diploma
  - Computer based
  - Common Core-aligned more rigorous
  - GEDTS will administer the test
  - GEDTS will increase the per test cost
  - Anticipated dramatic increase of test takers before January 2014
- SED is addressing these issues by:
  - Make the public aware of the change
  - Exploring alternative pathways to the High School Equivalency Diploma

### **Cultural Education**

# Cultural institutions play an important role in learning and generate more than \$1billion in annual economic activity

- SED operates the State museum (including research), archives and library.
  - More than 700,000 on-site visitors to view exhibits, do on-site research and participate in classes

#### Statewide programming


- > 400,000 visitors to 9/11 exhibits in 32 locations statewide
- > 39.5 million users of NovelNY, Archives and Library online databases
- > 33,000 inter-library loan requests

#### • Key 2012 Statewide Actions

- Contributed to Capitol restoration efforts (including Hall of Governors, Flag Room and War Room)
- > Civil War 150<sup>th</sup> anniversary exhibits in Albany and statewide
- > 1.6 million participants in statewide summer reading
- Increase public access by digitizing collections
- Support for 750 public libraries and 26 public broadcasters

#### • Preservation, Research and Exhibition continue

- Continued short-term exhibits and public programs
- Multiple New York State focused research initiatives
- Programs for and outreach to K-12 remain as focuses





# The Ultimate Goal and Our Challenge – Graduating All Students College and Career Ready

# Thank You.