

# Consolidated Application for ESSA-Funded Programs

Online Application Process - Title V - Rural Low Income Students (RLIS)

**OFFICE OF ESSA-FUNDED PROGRAMS** 

### **Consolidated Application for ESSA-Funded Programs - AGENDA**

- Every Student Succeeds Act (ESSA)
  - Accessing the Application
- Title V Program/Fiscal Information
  - Next Steps
  - NYSED Support

### **Every Student Succeeds Act (ESSA)**

- Consistent with the requirements outlined in the Every Student Succeeds Act (ESSA), the New York State Education Department (NYSED) has developed its online Consolidated Application to support the timely administration of ESSAfunded programs to LEAs across the state.
- The application remains streamlined to focus on the required assurances from Section 8306 of the ESSA, as well as programmatic and fiscal information that staff have determined is necessary to properly administer each program.
- The on-line platform dramatically improves NYSED's capacity to collect and analyze district-provided data in a timely manner, and then utilize that data to provide targeted support to LEAs as part of shared continuous improvement efforts.

#### **Accessing the Application**

- To access the Business
   Portal and for additional guidance and support, please visit our web-site at: <a href="http://www.nysed.gov/ess-a/schools/consolidated-application">http://www.nysed.gov/ess-a/schools/consolidated-application</a>
- Additionally if the applicant has questions about various portions of the application, webinars are available, as well as additional resources, forms and other technical assistance materials.



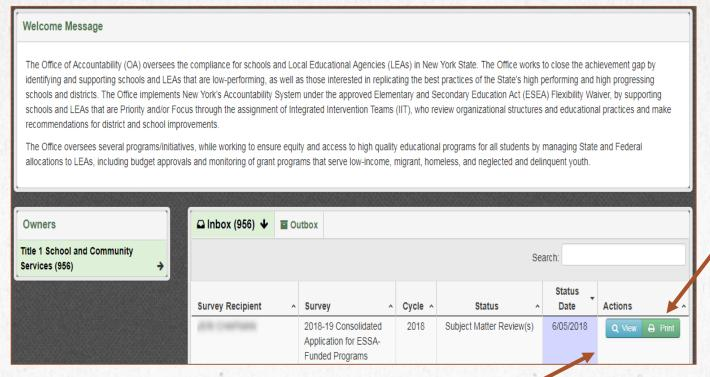
## **Accessing the Application**

• After logging in, select "SED Monitoring and Vendor Performance System".

• Click on "View Surveys for Title I School and Community Services" to access surveys issued from our office.

### **Accessing the Application**

• The "Consolidated Application for ESSA-Funded Programs" is found within the Title I School and Community Services Inbox.

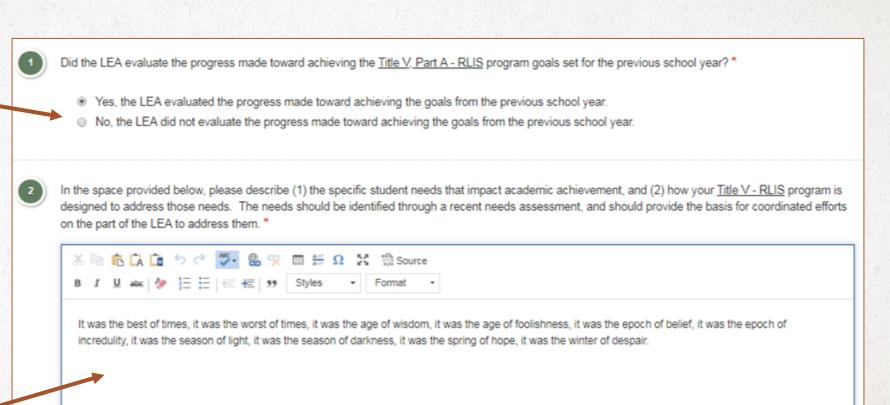


An application can be saved and/or printed as a PDF during any point in the process by clicking on "Print".

 Click on "View" to open the application and begin/continue to input information. <u>Please Note</u> – Multiple users may access the application at one time)

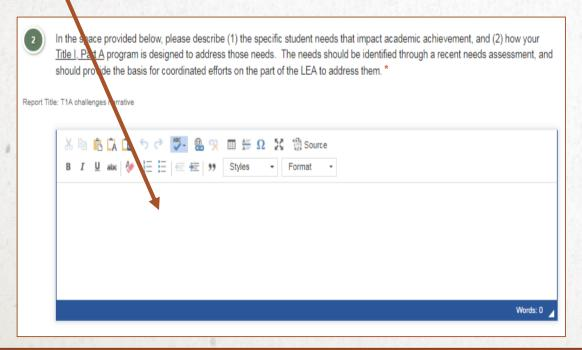
### **Title V - Program Information**

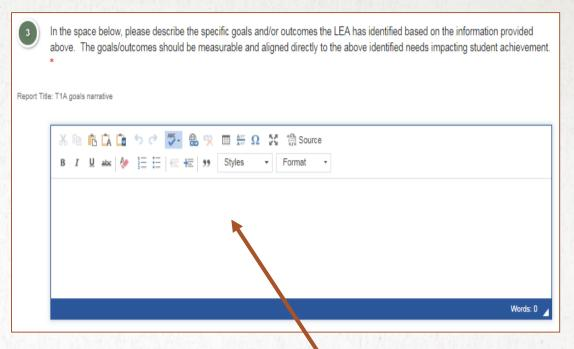
- Applicants are asked to indicate whether or not the <u>Title V RLIS</u> program was evaluated to determine progress made towards goals set for the previous year.
- In addition, as applicable, applicants are asked to indicate the degree to which progress was made in the previous year.



#### **Title V - Program Information**

 Applicants are asked to discuss their <u>Title V - RLIS</u> program in terms of specific student needs and/or obstacles confronting the LEA that impact student learning, based on a recent needs assessment.





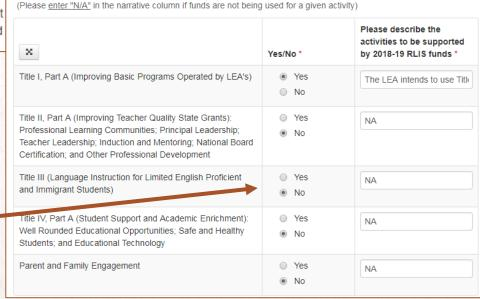
 Applicants are also asked to describe specific, measurable goals and/or outcomes based on the information provided relating to student needs/obstacles.

### Title V - Program/Fiscal Information



 Applicants are asked to input their 2019-20 <u>Title V</u> allocation to calculate the <u>Total</u> Funds amount. In the table below, please <u>check the box</u> for each allowable purpose the LEA is allocating 2018-19 <u>Title V - RLIS</u> funds. For each of the identified purposes, please <u>specifically describe</u> the activity or activities that the LEA is carrying out with RLIS funds, and describe how the activity either:

- A) Improves teaching and learning in the classroom through:
  - 1. Providing rich professional development to teachers and administrators in schools;
  - Providing learning tools and resources that engage children and assist them in obtaining the knowledge necessary to succeed in postsecondary education or employment; <u>OR</u>
- B) Improves equity in the classroom for students, especially for subgroups that such as students in poverty, minority students, English Language Learners and
- An applicant should consider the use of <u>Title V</u> funds in terms of improving teaching and learning, and/or improving equity in classrooms; then use this information to determine the allowable activities it intends to fund.
- Applicants are asked to check <u>Yes/No</u> for each of the allowable purposes, and then use the text box to describe activities (as applicable).



#### **Next Steps....**

- The "<u>Consolidated Application for ESSA-Funded Programs</u>" is published in the Business Portal, with submissions due as delineated in the <u>Submission Instructions</u> section.
- Superintendents/CEOs and district staff should have received a system generated from <u>conappta@nysed.gov</u> notifying them that the application is now live.
- Additional webinars and guidance documents have been issued by the Office of ESSA-Funded Programs to provide on-going support and technical assistance.
- District staff should visit the NYSED Business Portal to ensure that user accounts and existing applications are up-to-date <a href="http://portal.nysed.gov.">http://portal.nysed.gov.</a>

### **NYSED Support**

#### • TECHNICAL SUPPORT

 Please contact the SEDDAS Help Desk at <u>SEDDAS@nysed.gov</u> to resolve any questions related to user accounts, password resets, the SEDDAS application, and assistance with the Business Portal itself.

#### SURVEY CONTENT SUPPORT

Please contact the Office of ESSA-Funded
 Programs at (518) 473-0295 or via email at conappta@nysed.gov if you have any questions or concerns regarding the content of the application/survey.

# Thank You for Your Continued Collaboration!

 For Additional Guidance and Support, please visit the Consolidated Application for ESSA-Funded Programs website

