# **Application: Success Academy - Washington Heights**

Laura Asserfea - laura.asserfea@successacademies.org 2020-2021 Annual Report

# **Entry 1 School Info and Cover Page**

Completed Jul 30 2021

#### **Instructions**

# **Required of ALL Charter Schools**

Each Annual Report begins with a completed School Information and Cover Page. The information is collected in a survey format within Annual Report portal. When entering information in the portal, some of the following items may not appear, depending on your authorizer and/or your responses to related items.

# **Entry 1 School Information and Cover Page**

(New schools that were not open for instruction for the 2020-2021 school year are not required to complete or submit an annual report this year).

Please be advised that you will need to complete this cover page (including signatures) <u>before</u> all of the other tasks assigned to you by your school's authorizer are visible on your task page. While completing this cover page task, please ensure that you select the correct authorizer (as of June 30, 2021) or you may not be assigned the correct tasks.

# **BASIC INFORMATION**

### a. SCHOOL NAME

(Select name from the drop down menu)

SUCCESS ACADEMY CHARTER SCHOOL - WASHINGTON HEIGHTS 310600861073

a1. Popular School Name
(No response)
b. CHARTER AUTHORIZER (As of June 30th, 2021)
Please select the correct authorizer as of June 30, 2021 or you may not be assigned the correct tasks.
SUNY BOARD OF TRUSTEES
c. DISTRICT / CSD OF LOCATION
CSD # 6 - MANHATTAN
d. DATE OF INITIAL CHARTER
11/2013
e. DATE FIRST OPENED FOR INSTRUCTION
8/2014
h. SCHOOL WEB ADDRESS (URL)
www.successacademies.org

program enrollment)	E 2020-2021 SCHOOL YEAR (exclude Pre-K
645	
j. TOTAL STUDENT ENROLLMENT ON JUNE 30, 20	021 (exclude Pre-K program enrollment)
634	
k. GRADES SERVED IN SCHOOL YEAR 2020-2021	. (exclude Pre-K program students)
Check all that apply	
Grades Served	K, 1, 2, 3, 4
I1. DOES THE SCHOOL CONTRACT WITH A CHAR ORGANIZATION?	TER OR EDUCATIONAL MANAGEMENT
Yes	

# 12. NAME OF CMO/EMO AND ADDRESS

NAME OF CMO/EMO	Success Academy Charter Schools
PHYSICAL STREET ADDRESS	95 Pine Street, Floor 6
CITY	New York
STATE	NY
ZIP CODE	10005
EMAIL ADDRESS	info@successacademies.org
CONTACT PERSON NAME	(No response)

# **FACILITIES INFORMATION**

# m. FACILITIES

Will the school maintain or operate multiple sites in 2021-2022?

No, just one site.
--------------------

# School Site 1 (Primary)

# m1. SCHOOL SITES

Please provide information on Site 1 for the upcoming school year.

	Physical Address	Phone Number	District/CSD	Grades to be Served at Site for coming year (K-5, 6-9, etc.)	Receives Rental Assistance for Which Grades (If yes, enter the appropriate grades. If no, enter No).
Site 1	"701 Fort Washington Avenue New York, NY 10040"	646-558-0027	NYC CSD 6	K-4	No

# m1a. Please provide the contact information for Site 1.

	Name	Work Phone	Alternate Phone	Email Address
School Leader	Kaitlyn Brockunier			
Operational Leader	Megan Mattocks			
Compliance Contact	Bonnie Litt			
Complaint Contact	Bonnie Litt			
DASA Coordinator	Kaitlyn Brockunier			
Phone Contact for After Hours Emergencies	Megan Mattocks			

### m1b. Is site 1 in public (co-located) space or in private space?

(No response)

# m1c. Please list the terms of your current co-location.

	Date school	Is school	If so, list	Is school	If so, list the	School at
	will leave	working with	year	working with	proposed	Full Capacity
	current co-	NYCDOE to	expansion	NYCDOE to	space and	at Site
	location	expand into	will occur.	move to	year planned	
		current		separate	for move	
		space?		space?		
Site 1						

### IF LOCATED IN PRIVATE SPACE IN NYC OR IN DISTRICTS OUTSIDE NYC

m1d. Upload a current Certificate of Occupancy (COO) and the annual Fire Inspection Report for school site 1 if located in private space in NYC or located outside of NYC.

Certificate of Occupancy and Fire Inspection. Provide a copy of a current and non-expired certificate of occupancy (if outside NYC or in private space in NYC). For schools that are not in district space (NYC co-locations), provide a copy of a current and non-expired certificate of occupancy, and a copy of the current annual fire inspection results, which should be dated on or after July 1, 2021.

**Site 1 Certificate of Occupancy (COO)** 

**Site 1 Fire Inspection Report** 

### **CHARTER REVISIONS DURING THE 2020-2021 SCHOOL YEAR**

include approved or pending material and non-material charter revisions).						
Yes						
n2. Summary of Ch	arter Revisions					
	Category (Select Best Description)	Specific Revision (150 word limit)	Date Approved by BOT (if applicable)	Date Approved by Authorizer (if applicable)		
1	Change/Termination of CMO Contract	Renewal and revisions	06/10/2021			
2						
3						
4						
5						
More revisions to add?						
No						
o. Has your school's Board of Trustee's approved a budget for the 2020-2021 FY?						
Yes						
ATTESTATIONS						

n1. Were there any revisions to the school's charter during the 2020-2021 school year? (Please

### p. Individual Primarily Responsible for Submitting the Annual Report.

Name	Laura Asserfea
Position	Associate General Counsel
Phone/Extension	917-373-7516
Email	laura.asserfea@successacademies.org

p. Our signatures (Executive Director/School Leader/Head of School and Board President) below attest that our school has reviewed, understands and will comply with the employee clearance and fingerprint requirements as outlined in Entry 10 and found in the <a href="NYSED CSO">NYSED CSO</a> Fingerprint Clearance Oct 2019 Memo. Click YES to agree.

# **Responses Selected:**


Yes

q. Our signatures (Executive Director/School Leader/Head of School and Board President) below attest that all of the information contained herein is truthful and accurate and that this charter school is in compliance with all aspects of its charter, and with all pertinent Federal, State, and local laws, regulations, and rules. We understand that if any information in any part of this report is found to have been deliberately misrepresented, that will constitute grounds for the revocation of our charter. Click YES to agree and then use the mouse on your PC or the stylus on your mobile device to sign your name).

# **Responses Selected:**

Yes

## **Signature, Head of Charter School**



# Signature, President of the Board of Trustees



# **Date**

Jul 30 2021



# **Entry 3 Accountability Plan Progress Reports**

Incomplete

# **Instructions**

# **SUNY-Authorized Charter Schools ONLY**

SUNY-authorized charter schools must download an Accountability Plan Progress Report template at

<u>Accountability Plan Progress Report template</u>. After completing, schools must upload the document into the SUNY Epicenter system by **August 16**, **2021**.

PLEASE NOTE: This is a required task, and it is marked optional for administrative purposes only.

# **Entry 4 - Audited Financial Statements**

**Incomplete** 

### **Required of ALL Charter Schools**

**ALL SUNY-authorized charter schools** must upload the financial statements in .pdf format into the SUNY Epicenter system no later than **November 1, 2021.** SUNY CSI will forward to NYSED CSO.

**ALL Regents, NYCDOE, and Buffalo BOE authorized charter schools** must upload final, audited financial statements to the <u>Annual Report Portal</u> no later than **November 1, 2021**. Upload the independent auditor's report, any advisory and/or management letter, and the internal controls report as one submission, combined into a .PDF file, ensuring that security features such as password protection are turned off.

PLEASE NOTE: This is a required task, and it is marked optional for administrative purposes only.

# **Entry 4a - Audited Financial Report Template (SUNY)**

Incomplete

### **Instructions - SUNY-Authorized Charter Schools ONLY**

SUNY-authorized schools must download the Excel spreadsheet entitled "Audited Financial Report Template" at <a href="http://www.newyorkcharters.org/fiscal/">http://www.newyorkcharters.org/fiscal/</a>. After completing, schools must upload the document into the SUNY Epicenter system by **November 1**.

PLEASE NOTE: This is a required task, and it is marked optional for administrative purposes only.

# **Entry 4c - Additional Financial Documents**

Incomplete Hidden from applicant

<u>Instructions - Regents, NYCDOE and Buffalo BOE authorized schools</u> must upload financial documents in this section **by November 1, 2021**. The items listed below should be uploaded, with an explanation if not applicable or available. For example, a "federal Single Audit was not required because the school did not expend federal funds of more than the \$750,000 Threshold."

- 1. Advisory and/or Management letter
- 2. Federal Single Audit
- 3. CSP Agreed-Upon Procedure Report
- 4. Evidence of Required Escrow Account for each school[1]
- 5. Corrective Action Plan for Audit Findings and Management Letter Recommendations

11 Note: For BOR schools chartered or renewed after the 2017-2018 school year, the escrow account per school is \$100,000.

PLEASE NOTE: This is a required task, and it is marked optional for administrative purposes

only.

# **Entry 4d - Financial Services Contact Information**

Incomplete Hidden from applicant

<u>Instructions:</u> Please enter the contact information for school staff, firms or other entities providing financial services to the education corporation by November 1, 2021.

# Form for "Financial Services Contact Information"

#### 1. School Based Fiscal Contact Information

School Based Fiscal	School Based Fiscal	School Based Fiscal
Contact Name	Contact Email	Contact Phone

### 2. Audit Firm Contact Information

School Audit	School Audit	School Audit	Years Working With
Contact Name	Contact Email	Contact Phone	This Audit Firm

# 3. If applicable, please provide contact information for the school's outsourced financial services firm.

Firm	Name Contact Person	Mailing Address	Email	Phone	Years With

# Entry 5 - Fiscal Year 2021-2022 Budget

#### **Incomplete**

<u>Instructions - Regents, NYCDOE, and Buffalo BOE authorized charter schools</u> should upload a copy of the school's FY21 Budget using the 2021-2022 <u>Projected Annual Budget template</u> in the portal or from the Annual Report website **by November 1, 2021**.

The assumptions column should be completed for all revenue and expense items unless the item is self-explanatory. Where applicable, reference the page number or section in the application narrative that indicates the assumption being made. For instance, student enrollment would reference the applicable page number in Section I, C of the application narrative.

<u>Instructions - SUNY authorized charter schools</u> should download the <u>2021-2022 Budget and</u> <u>Quarterly Report Template</u> on the SUNY website or Epicenter and upload the completed template into the portal **by November 1, 2021**.

PLEASE NOTE: This is a required task, and it is marked optional for administrative purposes only.

# **Entry 6 - Board of Trustees Disclosure of Financial Interest Form**

Completed Jul 30 2021

### **Required of ALL Charter Schools by August 2**

Each member of the charter school's Board of Trustees who served on a charter school education corporation governing one or more charter schools for any period during the 2020-2021 school year must complete a signed:

- Regents, NYCDOE, and Buffalo BOE Authorized Schools: Disclosure of Financial Interest Form
- SUNY- Authorized Charter Schools: <u>SUNY Trustee Financial Disclosure Form</u>

All completed forms must be collected and uploaded in .PDF format for each individual member. If a trustee is not able or available to complete the form by the deadline, the education corporation is responsible for doing so on behalf of the trustee. (Forms completed from past years will not be accepted).

Trustees serving on an education corporation that governs more than one school are not required to complete a separate disclosure for each school governed by the **education** corporation. In the Disclosure of Financial Interest Form, trustees must disclose information relevant to any of the schools served by the governing education corporation. Note: Docusign is accepted.

## **Entry 6 - Board Disclosure of Interest Forms**

Filename: Entry 6 Board Disclosure of Inter bgKZUz2.pdf Size: 1.1 MB

# **Entry 7 BOT Membership Table**

Completed Jul 30 2021

# **Instructions**

# Required of All charter schools

ALL charter schools or education corporations governing multiple schools must complete the Board of Trustees Membership Table within the online portal. Please be sure to include and identify parents who are members of the Board of Trustees and indicate whether parents are voting or non-voting members.

# **Entry 7 BOT Table**

- 1. SUNY-AUTHORIZED charter schools are required to provide information for VOTING Trustees only.
- 2. REGENTS, NYCDOE, and BUFFALO BOE-AUTHORIZED charter schools are required to provide information for all --VOTING and NON-VOTING-- trustees.

# 1. 2020-2021 Board Member Information (Enter info for each BOT member)

	Trustee Name	Trustee Email Address	Position on the Board	Commit tee Affiliatio ns	Voting Member Per By- Laws (Y/N)	Number of Terms Served	Start Date of Current Term (MM/DD /YYYY)	End Date of Current Term (MM/DD /YYYY)	Board Meeting s Attende d During 2020- 2021
1	Aaron Kinnari		Trustee/ Member	None	Yes	1	07/01/2 019	06/30/2 022	8
2	Lorenzo Smith		Chair	Executiv e, Finance	Yes	3	07/01/2 021	06/30/2 024	8
3	Sulema n Lunat		Trustee/ Member	Finance	Yes	3	07/01/2 020	06/30/2 024	8
4	Robin Pzena		Trustee/ Member	None	Yes	2	07/01/2 020	06/30/2 024	8
5	Edwin Cesped es		Parent Rep	None	No	2	07/01/2 020	06/30/2 024	8

6	Derrell Bradfor d	Trustee/ Member	None	Yes	3	07/01/2 019	06/30/2 022	8
7	Sam Cole	Trustee/ Member	Executiv e	Yes	3	07/01/2 019	06/30/2 022	8
8	Scott Friedma n	Vice Chair	Executiv e, Finance	Yes	3	07/01/2 019	06/30/2 022	8
9	Kamilah Mitchell- Thomas	Trustee/ Member	None	Yes	1	07/01/2 020	06/30/2 024	8

# 1a. Are there more than 9 members of the Board of Trustees?

Yes

# **1b. Current Board Member Information**

	Trustee Name	Trustee Email Address	Position on the Board	Commit tee Affiliatio ns	Voting Member Per By- Laws (Y/N)	Number of Terms Served	Start Date of Current Term (MM/DD /YYYY)	End Date of Current Term (MM/DD /YYYY)	Board Meeting s Attende d During 2020- 2021
10	Lizette St. Hilaire		Trustee/ Member	None	Yes	1	07/01/2 020	06/30/2 024	8
11									
12									
13									
14									
15									

## 1c. Are there more than 15 members of the Board of Trustees?

No			

#### 2. INFORMATION ABOUT MEMBERS OF THE BOARD OF TRUSTEES

- 1. SUNY-AUTHORIZED charter schools provide response relative to VOTING Trustees only.
- 2. REGENTS, NYCDOE, and BUFFALO BOE-AUTHORIZED charter schools provide a response relative to all trustees.

a. Total Number of BOT Members on June 30, 2021	10
b.Total Number of Members Added During 2020- 2021	3
c. Total Number of Members who Departed during 2020-2021	6
d.Total Number of members, as set in Bylaws, Resolution or Minutes	10

### 3. Number of Board meetings held during 2020-2021

8

### 4. Number of Board meetings scheduled for 2021-2022

6

Thank you.

# **Entry 8 Board Meeting Minutes**

Incomplete Hidden from applicant

## **Instructions - Required of Regents, NYCDOE, and Buffalo BOE Authorized Schools ONLY**

Schools must upload a complete set of monthly board meeting minutes (July 2020-June 2021), which should match the number of meetings held during the 2020-2021 school year, as indicated in the above table. The minutes provided must be the final version approved by the school's Board of Trustees and may be uploaded individually or as one single combined file. Board meeting minutes must be submitted by August 2, 2021.

# **Entry 9 Enrollment & Retention**

Completed Jul 30 2021

# Instructions for submitting Enrollment and Retention Efforts

ALL charter schools must complete this section. Describe the good faith efforts the charter school has made in 2020-2021 toward meeting targets to attract and retain the enrollment of Students with Disabilities (SWDs), English Language Learners (ELLs), and students who are economically disadvantaged. In addition, describe the school's plans for meeting or making progress toward meeting its enrollment and retention targets in 2021-2022.

# **Entry 9 Enrollment and Retention of Special Populations**

# Instructions for Reporting Enrollment and Retention Strategies

Describe the efforts the charter school has made in 2020-2021 toward meeting targets to attract and retain enrollment of students with disabilities, English language learners, and students who are economically disadvantaged. In addition, describe the school's plans for meeting or making progress toward meeting its enrollment and retention targets in 2021-2022.

## **Recruitment/Attraction Efforts Toward Meeting Targets**

Describe Recruitment Efforts in 2020-2021	Describe Recruitment Plans in 2021-2022
"Success Academy Charter Schools use robust outreach efforts to educate families about the option of applying to Success Academy schools. Each School's outreach goal is that every family within the School's Community School District ("CSD" or "in- district") knows about the School and its world-class educational	"Success Academy Charter Schools use robust outreach efforts to educate families about the option of applying to Success Academy schools. Each School's outreach goal is that every family within the School's Community School District ("CSD" or "in- district") knows about the School and its world-class educational

program, so that the family can choose to apply. This level of outreach is critical to reaching typically underserved families within the community, including those targeted by the enrollment and retention targets.

All Success Academy schools undertake numerous outreach activities to recruit applicants. Some of the activities that promote the Schools and recruit applicants include:

- Mailings and distributions to residents of the School's CSD,
- Mailings and distributions to residents in low-income in-district communities.
- Mailings and distributions to residents in mixed-income indistrict communities,
- Targeted distribution of foreignlanguage materials to foreignlanguage-speaking individuals and communities within the CSD, as determined by each School,
- Advertisements, flyers, and/or marketing materials posted in local newspapers, supermarkets, community centers, and/or apartment complexes, and/or
- Open houses at the Schools and informational sessions hosted at public and private venues frequented by families of young children, including daycare and nursery schools.

Success Academy's outreach process ensures enrollment of students who qualify for the federal Free and Reduced Price Lunch program ("FRPL").

Outreach to families who likely

program, so that the family can choose to apply. This level of outreach is critical to reaching typically underserved families within the community, including those targeted by the enrollment and retention targets.

All Success Academy schools undertake numerous outreach activities to recruit applicants. Some of the activities that promote the Schools and recruit applicants include:

- Mailings and distributions to residents of the School's CSD,
- Mailings and distributions to residents in low-income in-district communities.
- Mailings and distributions to residents in mixed-income indistrict communities.
- Targeted distribution of foreignlanguage materials to foreignlanguage-speaking individuals and communities within the CSD, as determined by each School,
- Advertisements, flyers, and/or marketing materials posted in local newspapers, supermarkets, community centers, and/or apartment complexes, and/or
- Open houses at the Schools and informational sessions hosted at public and private venues frequented by families of young children, including daycare and nursery schools.

Success Academy's outreach process ensures enrollment of students who qualify for the federal Free and Reduced Price Lunch program ("FRPL").

Outreach to families who likely

**Economically Disadvantaged** 

have FRPL-eligible children have FRPL-eligible children includes flyers and applications includes flyers and applications delivered to public housing delivered to public housing apartment complexes, apartment complexes, information sessions in information sessions in community centers, and other community centers, and other strategies listed above. strategies listed above. Each School offers a breakfast, Each School offers a breakfast, snack (one or more times per snack (one or more times per day), and lunch program to all of day), and lunch program to all of its students free of charge. The its students free of charge. The Schools' leadership and staff also Schools' leadership and staff also work hard to help ensure that work hard to help ensure that challenges in the home do not challenges in the home do not impact student learning or impact student learning or prevent students from receiving prevent students from receiving a top-notch education. These a top-notch education. These efforts go a long way toward efforts go a long way toward ensuring that students who are ensuring that students who are eligible for free and reduced eligible for free and reduced price lunch have an opportunity price lunch have an opportunity to access the educational to access the educational programs offered at the Schools." programs offered at the Schools." See above. In addition, Success See above. In addition, Success Academy Charter Schools Academy Charter Schools recently reinstated a lottery recently reinstated a lottery preference for ELL students in its preference for ELL students in its admissions policy. Success admissions policy. Success **English Language Learners** Academy's focus on robust Academy's focus on robust outreach and its highly outreach and its highly successful programs for enrolled successful programs for enrolled ELL students also serve to attract ELL students also serve to attract and retain ELL students. and retain ELL students. See above. In addition, all See above. In addition, all Success Academy schools are Success Academy schools are committed to serving children committed to serving children with disabilities. The Schools with disabilities. The Schools seek to attract all students, seek to attract all students, including special education including special education

broad range of neighborhoods, broad range of neighborhoods,

students, by directing advertising

and other recruitment efforts at a

students, by directing advertising

and other recruitment efforts at a

Students with Disabilities

pre-school programs, and community centers that serve both special education and non-special education students. Also, all schools operated by Success Academy have detailed plans for serving students with special education needs once they are enrolled. Through these outreach and service efforts, each School seeks to ensure that enrollment and retention rates are comparable to those of schools within its respective CSD and/or the district.

pre-school programs, and community centers that serve both special education and non-special education students. Also, all schools operated by Success Academy have detailed plans for serving students with special education needs once they are enrolled. Through these outreach and service efforts, each School seeks to ensure that enrollment and retention rates are comparable to those of schools within its respective CSD and/or the district.

### **Retention Efforts Toward Meeting Targets**

	Describe Retention Efforts in 2020-2021	Describe Retention Plans in 2021-2022
Economically Disadvantaged	The Schools work to retain all of their students through the strength of their programs, their inspiring school culture, their efforts to meet students' individual needs, and through open communication lines with parents. Also, each School offers a breakfast, snack (one or more times per day), and lunch program to all of its students free of charge. The Schools' leadership and staff also work hard to help ensure that challenges in the home do not impact student learning or prevent students from receiving a top-notch education. These efforts go a long way toward ensuring that students who are eligible for free and reduced price lunch have an opportunity to access the educational	The Schools work to retain all of their students through the strength of their programs, their inspiring school culture, their efforts to meet students' individual needs, and through open communication lines with parents. Also, each School offers a breakfast, snack (one or more times per day), and lunch program to all of its students free of charge. The Schools' leadership and staff also work hard to help ensure that challenges in the home do not impact students from receiving a top-notch education. These efforts go a long way toward ensuring that students who are eligible for free and reduced price lunch have an opportunity to access the educational

	programs offered at the Schools.	programs offered at the Schools.
English Language Learners	The Schools work to retain all of their students through the strength of their programs, their inspiring school culture, their efforts to meet students' individual needs, and through open communication lines with parents. Success Academy maintains highly successful programs for enrolled ELL students.	The Schools work to retain all of their students through the strength of their programs, their inspiring school culture, their efforts to meet students' individual needs, and through open communication lines with parents. Success Academy maintains highly successful programs for enrolled ELL students.
Students with Disabilities	The Schools work to retain all of their students through the strength of their programs, their inspiring school culture, their efforts to meet students' individual needs, and through open communication lines with parents. Also, all schools operated by Success Academy have detailed plans for serving students with special education needs once they are enrolled.	The Schools work to retain all of their students through the strength of their programs, their inspiring school culture, their efforts to meet students' individual needs, and through open communication lines with parents. Also, all schools operated by Success Academy have detailed plans for serving students with special education needs once they are enrolled.

# **Entry 10 - Teacher and Administrator Attrition**

**Completed** Jul 30 2021

# Form for "Entry 10 - Teacher and Administrator Attrition" Revised to Employee Fingerprint Requirements Attestation

### A. TEACH System - Employee Clearance

Charter schools must ensure that all prospective employees[1] receive clearance through the NYSED Office of School Personnel Review and Accountability (OSPRA) prior to employment. This includes paraprofessionals and other school personnel that are provided or assigned by the district of location, or related/contracted service providers. After an employee has been cleared, schools are required to maintain proof of such clearance in the file of each employee. For the safety of all students, charter schools must take immediate steps to terminate the employment of individuals who have been denied clearance. Once the employees have been terminated, the school must terminate the request for clearance in the TEACH system.

In the Annual Report, charter schools are asked to confirm that all employees have been cleared through the NYSED TEACH system; and, if denied clearance, confirm that the individual or employee has been removed from the TEACH system, and is <u>not</u> employed by the school.

[1] Employees that must be cleared include, but are not limited to, teachers, administrative staff, janitors, security personnel and cafeteria workers, and other staff who are present when children are in the school building. This includes paraprofessionals and other school personnel that are provided or assigned by the district of location, as well as related/contracted service providers. See NYSED memorandum dated October 1, 2019 at

http://www.p12.nysed.gov/psc/aboutcharterschools/lawsandregs/EmployeeFingerprintOct19.pdf or visit the NYSED website at: <a href="http://www.highered.nysed.gov/tsei/ospra/fingerprintingcharts.html">http://www.highered.nysed.gov/tsei/ospra/fingerprintingcharts.html</a> for more information regarding who must be fingerprinted. Also see, 8 NYCRR §87.2.

### **B.** Emergency Conditional Clearances

Charter schools are **strongly discouraged** from using the emergency conditional clearance provisions for prospective employees. This is because the school must simultaneously request clearance through NYSED TEACH, and the school's emergency conditional clearance of the employee terminates <u>automatically</u> once the school receives notification from NYSED regarding the clearance request. Status notification is provided for all prospective employees through the NYSED TEACH portal within 48 hours after the clearance request is submitted. Therefore, at most, a school's emergency conditional clearance will be valid for only 48 hours after approval by the board.

Schools are not permitted to renew or in any way re-establish a prospective employee's emergency conditional clearance after status notification is sent by NYSED through the TEACH portal.

Schools are asked to attest that they have reviewed and understand these requirements. More information can be found in the memo at

http://www.p12.nysed.gov/psc/aboutcharterschools/lawsandregs/EmployeeFingerprintOct19.pdf.

### **Attestation**

# **Responses Selected:**

I hereby attest that the school has reviewed, understands, and will comply with these requirements.

# **Entry 11 Percent of Uncertified Teachers**

Incomplete Hidden from applicant

### Instructions

### Required of Regents, NYCDOE, and Buffalo BOE Authorized Charter Schools ONLY

The table below reflects the information collected through the online portal for compliance with New York State Education Law 2854(3)(a-1) for teaching staff qualifications. Uncertified teachers are those not certified pursuant to the State Certification Requirements established by the NYSED Commissioner of Education.

Enter the relevant full-time equivalent (FTE) count of teachers in each column. For example, a school with 20 full-time teachers and 5 half-time teachers would have an FTE count of 22.5.

# **Entry 11 Uncertified Teachers**

#### **School Name:**

# Instructions for Reporting Percent of Uncertified Teachers

# Required of Regents, NYCDOE, and Buffalo BOE Authorized Charter Schools

The table below reflects the information collected through the online portal for compliance with New York State Education Law 2854(3)(a-1) for teaching staff qualifications. Uncertified teachers are those not certified pursuant to the State Certification Requirements established by the NYSED Commissioner of Education. Enter the relevant full-time equivalent (FTE) count of teachers in each column. For example, a school with 20 full-time teachers and 5 half-time teachers would have an FTE count of 22.5.

If more than one line applies to a teacher, please include in only one FTE uncertified category. Please do not include paraprofessionals, such as teacher aides.

### **CATEGORY A. 30% OR 5 UNCERTIFIED TEACHERS WHICHEVER IS LESS**

	FTE Count
i. FTE count of uncertified teacher with at least three years of elementary, middle or secondary classroom teaching experience (as of June 30, 2021)	
ii. FTE count of uncertified teachers who are tenured or tenure track college faculty (as of June 30, 2021)	
iii. FTE count of uncertified teachers with two years of Teach for America experience (as of June 30, 2021)	
iv. FTE count of uncertified teachers with exceptional business, professional, artistic, athletic, or military experience (as June 30, 2021)	
Total Category A: 5 or 30% whichever is less	0

# CATEGORY B. PLUS FIVE UNCERTIFIED TEACHERS IN MATHEMATICS, SCIENCE, COMPUTER SCIENCE, TECHNOLOGY OR CAREER AND TECHNICAL EDUCATION.

	FTE Count
i. FTE count of uncertified teacher with at least three years of elementary, middle or secondary classroom teaching experience (as of June 30, 2021)	
ii. FTE count of uncertified teachers who are tenured or tenure track college faculty (as of June 30, 2021)	
iii. FTE count of uncertified teachers with two years of Teach for America experience (as of June 30, 2021)	
iv. FTE count of uncertified teachers with exceptional business, professional, artistic, athletic, or military experience (as June 30, 2021)	
Total Category B: not to exceed 5	0

## **CATEGORY C: PLUS 5 ADDITIONAL UNCERTIFIED TEACHERS**

	FTE Count
i. FTE count of uncertified teacher with at least three years of elementary, middle or secondary classroom teaching experience (as of June 30, 2021)	
ii. FTE count of uncertified teachers who are tenured or tenure track college faculty (as of June 30, 2021)	
iii. FTE count of uncertified teachers with two years of Teach for America experience (as of June 30, 2021)	
iv. FTE count of uncertified teachers with exceptional business, professional, artistic, athletic, or military experience (as June 30, 2021)	
Total Category C: not to exceed 5	0

# CATEGORY D: TOTAL FTE COUNT OF **UNCATEGORIZED**, **UNCERTIFIED** TEACHERS

(Include teachers who do not fit in one of these categories or if did fit would exceed the numerical limits for that category)

	FTE Count
Total Category D	

# **CATEGORY E: TOTAL FTE COUNT OF <u>CERTIFIED</u> TEACHERS**

	FTE Count
Total Category E	

#### **CATEGORY F: TOTAL FTE COUNT OF ALL TEACHERS**

Please do not include paraprofessionals, such as teacher aides.

	FTE Count
Total Category F	



Thank you.

# **Entry 12 Organization Chart**

Incomplete Hidden from applicant

**Instructions** 

### Required of Regents, NYCDOE, and Buffalo BOE Authorized Charter Schools ONLY

Upload the 2020-2021 **Organization Chart.** The organization chart should include position titles and reporting relationships. Employee names should not appear on the chart

# **Entry 13 School Calendar**

Completed Jul 30 2021

Instructions for submitting School Calendar

### **Required of ALL Charter Schools**

Given these uncertain and changing times, charter schools may or may not have a school calendar ready to upload by the submission deadline this year of August 2, 2021. If the charter school has a tentative calendar based on available information and guidance at the time, please submit with the August 2<sup>nd</sup> submission. Charter schools will be able to upload an updated school calendar into the portal at any time but no later than **September 15, 2021**.

School calendars must meet the <u>minimum instructional requirements</u> as required of other public schools "... unless the school's charter requires more instructional time than is required under the regulations."

Board of Regents-authorized charter schools are required to submit school calendars that clearly indicate the start and end date of the instructional year AND the number of instructional hours and/or instructional days for each month.

PLEASE NOTE: This is a required task, and it is marked optional for administrative purposes only.

### **Entry 13 - SA Academic Calendar**

Filename: Entry 13 SA Academic Calendar 0ZyLyFE.pdf Size: 149.3 kB

# **Entry 14 Links to Critical Documents on School Website**

Completed Jul 30 2021

### **Instructions**

### Required of Regents, NYCDOE, and Buffalo BOE Authorized Charter Schools ONLY

By law, each charter school is required to maintain certain notices and policies listed on its website. Please insert the link from the school's website for each of the items:

- 1. Most recently filed Annual Report (i.e., 2019-2020 Annual Report);
- 2. Most recent board meeting notice, documents to be discussed at the meeting (if any), and webcast of Board meetings (if held virtually per Governor's Executive Order);
- 3. Link to New York State School Report Card;
- 4. Lottery Notice announcing date of lottery;
- 5. Authorizer-approved DASA Policy;
- 6. District-wide safety plan and Authorizer-approved Discipline Policy (as per August 29, 2019 Emergency Response Plan Memo);
- 7. Authorizer-approved FOIL Policy; and
- 8. Subject matter list of FOIL records.
- 9. Link to School Reopening Plan

# Form for Entry 14 Links to Critical Documents on School Website

School Name: Success Academy - Washington Heights

Required of ALL Charter Schools noting that SUNY-authorized charter schools are not required to submit item 5: Authorizer-approved DASA policy

By law, each charter school is required to maintain certain notices and policies listed on its website. Please insert the link from the school's website for each of the items:

	Link to Documents
1. Most Recent Annual Report (i.e., 2019-20)	https://www.newyorkcharters.org/school- performance-reports/
2. Most recent board meeting notice, documents to be discussed at the meeting (if any)	https://www.successacademies.org/
2a. Webcast of Board Meetings (per Governor's Executive Order)	https://www.successacademies.org/
3. Link to NYS School Report Card	https://data.nysed.gov/
4. Lottery Notice announcing date of lottery	https://www.successacademies.org/apply/
5. Authorizer-approved DASA Policy (For Regents, NYCDOE, and Buffalo BOE Authorized Charter Schools ONLY);	
6. District-wide Safety Plan	https://www.successacademies.org/district-wide-safety-plan/
6a. Authorizer-Approved Discipline Policy (as per August 29, 2019 Emergency Response Plan Memo)	https://www.successacademies.org/district-wide-safety-plan/
7. Authorizer-Approved FOIL Policy	https://drive.google.com/file/d/1b7acYZ1YTCK8z7q OhyvdTtAUxNKVqYMC/view
8. Subject matter list of FOIL records	https://drive.google.com/file/d/1b7acYZ1YTCK8z7q OhyvdTtAUxNKVqYMC/view



Thank you.

# **Entry 15 Staff Roster**

Incomplete Hidden from applicant

**INSTRUCTIONS** 

**Required of Regents-Authorized Charter Schools ONLY** 

Please click on <u>the MS Excel Staff Roster Template</u> and provide the following information for ANY and ALL instructional and non-instructional employees.

- •Full name for any and all employees
- •TEACH IDs for any and all employees
- •Using the drop down menu, select a role/position (or the best fit) for each employee in the charter school. (Please provide additional information to the Notes Section of the Staff Roster Template as necessary)
- Date of hire and employment start dates
- Number of years each employee has had in their respective professions
- •Number of years each employee has had in their current role in the charter school
- •Using the drop down menu, select the correct explanation as to why a teacher is teaching outside of their certification area.

# Success Academy Charter Schools - NYC

Audit of Financial Statements and Supplementary Information and Supplemental Schedule of Expenditures of Federal Awards Year Ended June 30, 2021

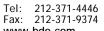
# Success Academy Charter Schools - NYC

Audit of Financial Statements and Supplementary Information and Supplemental Schedule of Expenditures of Federal Awards
Year Ended June 30, 2021

# Success Academy Charter Schools - NYC

# Contents

Independent Auditor's Report	3-5
Financial Statements	
Statement of Financial Position as of June 30, 2021	6
Statement of Activities for the Year Ended June 30, 2021	7
Statement of Functional Expenses for the Year Ended June 30, 2021	8
Statement of Cash Flows for the Year Ended June 30, 2021	9
Notes to Financial Statements	10-21
Supplementary Information	
Detailed Schedule of Activities by School for the Year Ended June 30, 2021	23-26
Detailed Schedule of Activities by School for the Year Ended June 30, 2020	27-30
Schedule of Expenditures of Federal Awards for the Year Ended June 30, 2021	31
Notes to Schedule of Expenditures of Federal Awards	32
Independent Auditor's Report on Internal Control Over Financial Reporting and on Compliance and Other Matters Based on an Audit of Financial Statements Performed in Accordance with <i>Government Auditing Standards</i>	33-34
Independent Auditor's Report on Compliance for Each Major Federal Program and Report on Internal Control Over Compliance Required by the Uniform Guidance	35-37
Schedule of Findings and Questioned Costs for the Year Ended June 30, 2021	38



www.bdo.com

622 Third Ave, Suite 3100 New York, NY 10017

# Independent Auditor's Report

The Board of Trustees Success Academy Charter Schools - NYC New York, New York

### Report on the Audit of the Financial Statements

### Opinion

We have audited the financial statements of Success Academy Charter Schools - NYC (SACS-NYC), which comprise the statement of financial position as of June 30, 2021, and the related statements of activities, functional expenses, and cash flows for the year then ended, and the related notes to the financial statements.

In our opinion, the accompanying financial statements present fairly, in all material respects, the financial position of Success Academy Charter Schools - NYC as of June 30, 2021, and the changes in its net assets and its cash flows for the year then ended in accordance with accounting principles generally accepted in the United States of America.

### Basis for Opinion

We conducted our audit in accordance with auditing standards generally accepted in the United States of America (GAAS) and the standards applicable to financial audits contained in Government Auditing Standards, issued by the Comptroller General of the United States. Our responsibilities under those standards are further described in the Auditor's Responsibilities for the Audit of the Financial Statements section of our report. We are required to be independent of SACS-NYC and to meet our other ethical responsibilities, in accordance with the relevant ethical requirements relating to our audit. We believe that the audit evidence we have obtained is sufficient and appropriate to provide a basis for our audit opinion.

## Responsibilities of Management for the Financial Statements

Management is responsible for the preparation and fair presentation of the financial statements in accordance with accounting principles generally accepted in the United States of America, and for the design, implementation, and maintenance of internal control relevant to the preparation and fair presentation of financial statements that are free from material misstatement, whether due to fraud or error.

In preparing the financial statements, management is required to evaluate whether there are conditions or events, considered in the aggregate, that raise substantial doubt about SACS-NYC's ability to continue as a going concern within one year after the date that the financial statements are issued or available to be issued.



### Auditor's Responsibilities for the Audit of the Financial Statements

Our objectives are to obtain reasonable assurance about whether the financial statements as a whole are free from material misstatement, whether due to fraud or error, and to issue an auditor's report that includes our opinion. Reasonable assurance is a high level of assurance but is not absolute assurance and, therefore, is not a guarantee that an audit conducted in accordance with GAAS and *Government Auditing Standards* will always detect a material misstatement when it exists. The risk of not detecting a material misstatement resulting from fraud is higher than for one resulting from error, as fraud may involve collusion, forgery, intentional omissions, misrepresentations, or the override of internal control. Misstatements are considered material if there is a substantial likelihood that, individually or in the aggregate, they would influence the judgment made by a reasonable user based on the financial statements.

In performing an audit in accordance with GAAS and Government Auditing Standards, we:

- Exercise professional judgment and maintain professional skepticism throughout the audit.
- Identify and assess the risks of material misstatement of the financial statements, whether due to fraud or error, and design and perform audit procedures responsive to those risks. Such procedures include examining, on a test basis, evidence regarding the amounts and disclosures in the financial statements.
- Obtain an understanding of internal control relevant to the audit in order to design audit
  procedures that are appropriate in the circumstances, but not for the purpose of
  expressing an opinion on the effectiveness of SACS-NYC's internal control. Accordingly, no
  such opinion is expressed.
- Evaluate the appropriateness of accounting policies used and the reasonableness of significant accounting estimates made by management, as well as evaluate the overall presentation of the financial statements.
- Conclude whether, in our judgment, there are conditions or events, considered in the aggregate, that raise substantial doubt about SACS-NYC's ability to continue as a going concern for a reasonable period of time.

We are required to communicate with those charged with governance regarding, among other matters, the planned scope and timing of the audit, significant audit findings, and certain internal control-related matters that we identified during the audit.

### **Report on Summarized Comparative Information**

We have previously audited the financial statements of SACS-NYC as of and for the year ended June 30, 2020, and our report, dated October 27, 2020, expressed an unmodified opinion on those audited financial statements. In our opinion, the summarized comparative information presented herein as of and for the year ended June 30, 2020 is consistent, in all material respects, with the audited financial statements from which it has been derived.



#### Other Matters

# Supplementary Information

Our audit was conducted for the purpose of forming an opinion on the financial statements as a whole. The accompanying schedule of expenditures of federal awards, as required by Title 2 U.S. Code of Federal Regulations (CFR) Part 200, Uniform Administrative Requirements, Cost Principles, and Audit Requirements for Federal Awards, is presented for purposes of additional analysis and is not a required part of the financial statements. The accompanying supplementary information is the responsibility of management and was derived from and relates directly to the underlying accounting and other records used to prepare the financial statements. Such information has been subjected to the auditing procedures applied in the audit of the financial statements and to certain additional procedures, including comparing and reconciling such information directly to the underlying accounting and other records used to prepare the financial statements or to the financial statements themselves, and to other additional procedures in accordance with auditing standards generally accepted in the United States of America. In our opinion, the information is fairly stated, in all material respects, in relation to the financial statements as a whole.

### Other Reporting Required by Government Auditing Standards

In accordance with *Government Auditing Standards*, we have also issued our report dated October 29, 2021 on our consideration of SACS-NYC's internal control over financial reporting and on our tests of its compliance with certain provisions of laws, regulations, contracts, grant agreements, and other matters. The purpose of that report is solely to describe the scope of our testing of internal control over financial reporting and compliance and the results of that testing, and not to provide an opinion on the effectiveness of SACS-NYC's internal control over financial reporting or on compliance. That report is an integral part of an audit performed in accordance with *Government Auditing Standards* in considering SACS-NYC's internal control over financial reporting and compliance.

Bbo USA, LLP October 29, 2021

# Statement of Financial Position (with comparative totals for 2020)

June 30,	2021	2020
Assets		
Current Assets Cash and cash equivalents (Note 2) Grants and contracts receivables, net (Note 2) Prepaid expenses and other assets	\$ 49,249,879 16,733,785 5,983,930	\$ 33,408,593 10,730,964 1,583,551
Total Current Assets	71,967,594	45,723,108
Fixed Assets, Net (Notes 2 and 5)	36,236,373	41,880,440
Funds - designated for community reinvestment (Note 2)	45,000,000	
Total Assets	\$ 153,203,967	\$ 87,603,548
Liabilities and Net Assets		
Current Liabilities Accounts payable and accrued expenses Accrued payroll and payroll taxes Due to affiliate, net (Note 6) Current portion loans payable to affiliated organization (Note 6) Current portion capital lease payable (Note 7)	\$ 2,422,187 11,014,031 2,981,313 3,500,000 5,119,884	\$ 7,430,623 4,962,899 5,321,513 129,663 3,485,789
Total Current Liabilities	25,037,415	21,330,487
Loans Payable to Affiliate, less current portion (Note 6)	-	3,500,000
Capital Lease Payable, less current portion (Note 7)	5,255,228	3,764,171
Deferred Rent (Note 10)	1,670,519	3,114,496
Total Liabilities	31,963,162	31,709,154
Commitments and Contingencies (Notes 6, 9, 10, and 11)		
Net Assets (Note 2) Without donor restrictions: Undesignated Board-designated for community reinvestment	76,240,805 45,000,000	55,894,394 -
Total Without Donor Restrictions	121,240,805	55,894,394
Total Net Assets	121,240,805	55,894,394
Total Liabilities and Net Assets	\$ 153,203,967	\$ 87,603,548

# Statement of Activities (with comparative totals for 2020)

Year ended June 30,

·	Without Donor	То	tal	
	Without Donor Restrictions	2021		2020
Revenue, Support, and Gains, Net (Note 2)				
State per-pupil operating revenue	\$ 365,240,140	\$ 365,240,140	\$	318,255,006
Government grants	25,606,575	25,606,575		14,097,855
Interest and other income	177,057	177,057		451,520
Loss on asset impairment	(3,027,551)	(3,027,551)		-
Total Revenue, Support, and Gains, Net	387,996,221	387,996,221		332,804,381
Expenses Program services:				
General education	220,116,229	220,116,229		191,074,432
Special education	69,576,171	69,576,171		78,044,485
Total Program Services	289,692,400	289,692,400		269,118,917
Supporting services:				
General and administrative	32,957,410	32,957,410		30,527,886
Total Expenses	322,649,810	322,649,810		299,646,803
Change in Net Assets	65,346,411	65,346,411		33,157,578
Net Assets, beginning of year	55,894,394	55,894,394		22,736,816
Net Assets, end of year	\$ 121,240,805	\$ 121,240,805	\$	55,894,394

## Statement of Functional Expenses (with comparative totals for 2020)

Year ended June 30,

			Prog	gram Services			Supporting Services	Tot	al
	FTEs	General Education		Special Education	Total Program Services	Ac	General dministrative	2021	2020
Salaries and Staff Administrative staff personnel Instructional personnel	388 2,086	\$ 25,178,217 88,149,742	\$	7,958,541 27,863,105	\$ 33,136,758 116,012,847	\$	2,881,457 10,088,074	\$ 36,018,215 126,100,921	\$ 38,574,851 112,970,478
Total Salaries and Staff		113,327,959		35,821,646	149,149,605		12,969,531	162,119,136	151,545,329
Payroll taxes and benefits Professional development Legal fees Audit and accounting fees		24,506,988 1,210,545 -		7,746,373 382,640 -	32,253,361 1,593,185 -		2,804,641 - 760,017 72,793	35,058,002 1,593,185 760,017 72,793	30,369,629 3,013,618 3,330,546 123,184
Professional and consulting fees Transportation Scholar food service		2,092,572 14,253 6,340		661,438 4,505 2,003	2,754,010 18,758 8,343		239,479 1,631	2,993,489 20,389 8,343	1,130,635 847,021 711,663
Instructional supplies and textbooks Management fee Interest expense		4,381,613 33,215,330 340,403		1,384,977 10,498,978 107,597	5,766,590 43,714,308 448,000		- 10,928,577 38,956	5,766,590 54,642,885 486,956	7,322,154 42,678,091 360,683
Office expense Equipment lease Telecommunications and internet		1,607,031 2,041,395 2,755,674		507,964 645,261 871,036	2,114,995 2,686,656 3,626,710		183,912 233,622 315,366	2,298,907 2,920,278 3,942,076	3,262,108 2,862,581 4,236,953
Insurance Information technology Marketing/Recruitment		1,434,276 9,500,689 2,528,743		453,358 3,003,057 799,306	1,887,634 12,503,746 3,328,049		164,143 1,087,283	2,051,777 13,591,029 3,328,049	1,947,473 8,723,179 5,108,127
Student Services Facility		1,739,317 4,647,611		549,778 1,469,055	2,289,095 6,116,666		5,356 531,885	2,294,451 6,648,551	5,306,670 7,136,799
Depreciation Bad debt expense Miscellaneous		13,111,741 - 1,653,749		4,144,468 - 522,731	17,256,209 - 2,176,480		1,500,540 930,421 189,257	18,756,749 930,421 2,365,737	19,363,531 - 266,829
Total Expenses		\$ 220,116,229	\$	69,576,171	\$ 289,692,400	\$	32,957,410	\$ 322,649,810	\$ 299,646,803

# Statement of Cash Flows (with comparative totals for 2020)

Year ended June 30,	2021	2020
Cash Flows from Operating Activities Change in net assets Adjustments to reconcile change in net assets to net cash provided by operating activities:	\$ 65,346,411	\$ 33,157,578
Depreciation	18,756,749	19,363,531
Change in allowance for grants and contracts receivables	930,421	-
Loss on asset impairment Increase (decrease) in assets:	3,027,551	-
Grants and contracts receivables Prepaid expenses and other assets Increase (decrease) in liabilities:	(6,933,242) (4,400,379)	(2,208,734) 1,156,492
Accounts payable and accrued expenses	(5,008,436)	(6,607,737)
Accrued payroll and payroll taxes  Due to affiliate  Deferred rent	6,051,132 (2,340,200) (1,443,977)	1,972,388 (15,321,264) (137,002)
Net Cash Provided by Operating Activities	73,986,030	31,375,252
Cash Flows from Investing Activities Purchases of fixed assets	(8,196,946)	(2,717,258)
Net Cash Used in Investing Activities	(8,196,946)	(2,717,258)
Cash Flows from Financing Activities Repayment from loans payable Repayment of capital leases	(129,663) (4,818,135)	(3,870,337) (2,467,999)
Net Cash Used in Financing Activities	(4,947,798)	(6,338,336)
Net Increase in Cash and Cash Equivalents	60,841,286	22,319,658
Cash and Cash Equivalents, beginning of year	33,408,593	11,088,935
Cash and Cash Equivalents, end of year	\$ 94,249,879	\$ 33,408,593
Supplemental Disclosure of Cash Flow Information Noncash transaction related to capital leases Cash paid during the year for interest	\$ 7,943,287 451,956	\$ 5,963,846 256,280
Supplemental Schedule of Cash Cash and cash equivalents Funds - designated for community reinvestment	\$ 49,249,879 45,000,000	\$ 33,408,593
Total Cash and Cash Equivalents	\$ 94,249,879	\$ 33,408,593

#### **Notes to Financial Statements**

#### 1. Description of School

Success Academy Charter Schools - NYC (SACS-NYC) is a New York State, not-for-profit educational corporation that was incorporated on March 11, 2008 to operate a charter school pursuant to Article 56 of the Education Law of the State of New York. SACS-NYC schools are granted provisional charters valid for a term of five years and renewable upon expiration by the Board of Regents of the University of the State of New York. SAC-NYC is dedicated to providing a high-quality education to primarily disadvantaged students to narrow the achievement gap.

Success Academy Charter School - Harlem 1, Success Academy Charter School - Harlem 2, Success Academy Charter School - Harlem 3, Success Academy Charter School - Harlem 4, and Success Academy Charter School - Harlem 5 merged into a single legal entity under Success Academy Charter School - Harlem 3, which serves as the sole surviving education corporation. The plan of merger was approved by the Board of Trustees of the State University of New York and the New York State Education Department Board of Regents and became effective for financial purposes on October 1, 2012. Success Academy Charter School - Harlem 3 changed its name to Success Academy Charter Schools - NYC, and each school is authorized by The Charter Schools Institute of the State University of New York.

Success Academy Charter School - Bronx 1, Success Academy Charter School - Bronx 2, Success Academy Charter School - Upper West, Success Academy Charter School - Bed Stuy 1, Success Academy Charter School - Bed Stuy 2, Success Academy Charter School - Cobble Hill, and Success Academy Charter School - Williamsburg merged into SACS-NYC, which serves as the sole surviving education corporation. The plan of merger, dated September 20, 2013, was approved by SACS-NYC's Board of Trustees and is effective July 1, 2014. Pursuant to the effective date, all schools ceased to exist as legal entities and all schools' operations are under SACS-NYC. The merger was approved by the New York State Board of Regents and the Charter Schools Institute of the State University of New York on February 26, 2014.

The remainder of this page intentionally left blank.

#### **Notes to Financial Statements**

The financial statements of SACS-NYC include the following schools that all form a single legal entity:

<ol> <li>Success Academy CS - Harlem 1</li> <li>Success Academy CS - Harlem 2</li> <li>Success Academy CS - Harlem 2</li> <li>Success Academy CS - Harlem 3</li> <li>Success Academy CS - Harlem 3</li> <li>Success Academy CS - Harlem 4</li> <li>Success Academy CS - Harlem 4</li> <li>Success Academy CS - Harlem 5</li> <li>Success Academy CS - Harlem 5</li> <li>Success Academy CS - Harlem 6</li> <li>Success Academy CS - Harlem 6</li> <li>Success Academy CS - Bed Stuy 1</li> <li>Success Academy CS - Bed Stuy 2</li> <li>Bed Stuy 2 (Elementary)</li> <li>Serving Grades</li> </ol>	(-4 (-4 (-4 (-3 (-4 (-4 (-4 (-4
<ol> <li>Success Academy CS - Harlem 2</li> <li>Success Academy CS - Harlem 3</li> <li>Success Academy CS - Harlem 3</li> <li>Success Academy CS - Harlem 4</li> <li>Success Academy CS - Harlem 4</li> <li>Success Academy CS - Harlem 5</li> <li>Success Academy CS - Harlem 5</li> <li>Success Academy CS - Harlem 6</li> <li>Success Academy CS - Harlem 6</li> <li>Success Academy CS - Bed Stuy 1</li> <li>Bed Stuy 1 (Elementary)</li> <li>Serving Grades</li> </ol>	(-4 (-4 (-4 (-3 (-4 (-4 (-4 (-4
<ol> <li>Success Academy CS - Harlem 3</li> <li>Success Academy CS - Harlem 4</li> <li>Success Academy CS - Harlem 4</li> <li>Success Academy CS - Harlem 5</li> <li>Success Academy CS - Harlem 5</li> <li>Success Academy CS - Harlem 6</li> <li>Success Academy CS - Harlem 6</li> <li>Success Academy CS - Bed Stuy 1</li> <li>Bed Stuy 1 (Elementary)</li> <li>Serving Grades</li> <li>Serving Grades</li> <li>Serving Grades</li> <li>Serving Grades</li> </ol>	(-4 (-4 (-3 (-4 (-4 (-4 (-4
<ol> <li>Success Academy CS - Harlem 4</li> <li>Success Academy CS - Harlem 5</li> <li>Success Academy CS - Harlem 5</li> <li>Success Academy CS - Harlem 6</li> <li>Success Academy CS - Harlem 6</li> <li>Success Academy CS - Bed Stuy 1</li> <li>Bed Stuy 1 (Elementary)</li> <li>Serving Grades</li> <li>Serving Grades</li> <li>Serving Grades</li> </ol>	<-4 <-4 <-3 <-4 <-4 <-4 <-4
5.Success Academy CS - Harlem 5Harlem 5 (Elementary)Serving Grades6.Success Academy CS - Harlem 6Harlem 6 (Elementary)Serving Grades7.Success Academy CS - Bed Stuy 1Bed Stuy 1 (Elementary)Serving Grades	<-4 <-3 <-4 <-4 <-4 <-4
6. Success Academy CS - Harlem 6 Harlem 6 (Elementary) Serving Grades 7. Success Academy CS - Bed Stuy 1 Bed Stuy 1 (Elementary) Serving Grades	<-3 <-4 <-4 <-4 <-4
7. Success Academy CS - Bed Stuy 1 Bed Stuy 1 (Elementary) Serving Grades	<-4 <-4 <-4 <-4
	<-4 <-4 <-4 <-4
o. Success rioducing of Bed Stay 2 Bed Stay 2 (Elementally)	<-4 <-4 <-4
9. Success Academy CS - Cobble Hill Cobble Hill (Elementary) Serving Grades	<-4 <-4
10. Success Academy CS - Williamsburg Williamsburg (Elementary) Serving Grades	
11. Success Academy CS - Crown Heights Crown Heights (Elementary) Serving Grades	
12. Success Academy CS - Fort Greene Fort Greene (Elementary) Serving Grades	<b>\-4</b>
13. Success Academy CS - Prospect Heights Prospect Heights (Elementary) Serving Grades	
14. Success Academy CS - Bensonhurst Bensonhurst (Elementary) Serving Grades	
15. Success Academy CS - Bergen Beach Bergen Beach (Elementary) Serving Grades	
16. Success Academy CS - Bushwick Bushwick (Elementary) Serving Grades	(-4
17. Success Academy CS - Flatbush Flatbush (Elementary) Serving Grades	(-4
18. Success Academy CS - Upper West Upper West (Elementary) Serving Grades	(-4
19. Success Academy CS - Hell's Kitchen Hell's Kitchen (Elementary) Serving Grades	(-4
20. Success Academy CS - Union Square Union Square (Elementary) Serving Grades	(-4
21. Success Academy CS - Washington Heights Washington Heights (Elementary) Serving Grades	(-4
22. Success Academy CS - Hudson Yards Hudson Yards (Elementary) Serving Grades	(-3
23. Success Academy CS - Rosedale Rosedale (Elementary) Serving Grades	(-4
24. Success Academy CS - Springfield Gardens Springfield Gardens (Elementary) Serving Grades	(-4
25. Success Academy CS - Far Rockaway Far Rockaway (Elementary) Serving Grades	(-4
26. Success Academy CS - South Jamaica South Jamaica (Elementary) Serving Grades	(-4
27. Success Academy CS - Bronx 1 Bronx 1 (Elementary) Serving Grades	(-4
28. Success Academy CS - Bronx 2 Bronx 2 (Elementary) Serving Grades	(-4
29. Success Academy CS - Bronx 3 Bronx 3 (Elementary) Serving Grades	(-4
30. Success Academy CS - Bronx 4 Bronx 4 (Elementary) Serving Grades	
31. Success Academy CS - Harlem 1 Harlem West (Middle) Serving Grades	5-8
32. Success Academy CS - Harlem 5 Harlem North Central (Middle) Serving Grades	
33. Success Academy CS - Harlem 3 Harlem East (Middle) Serving Grades	
34. Success Academy CS - Harlem 2 Harlem North West (Middle) Serving Grades	
35. Success Academy CS - Bed Stuy 1 Bed Stuy 1 (Middle) Serving Grades	
36. Success Academy CS - Prospect Heights Myrtle (Middle) Serving Grades	
37. Success Academy CS - Crown Heights Ditmas Park (Middle) Serving Grades	
38. Success Academy CS - Bergen Beach East Flatbush (Middle) Serving Grades	
39. Success Academy CS - Bed Stuy 3 Lafayette (Middle) Serving Grades	
40. Success Academy CS - Upper West Midtown West (Middle) Serving Grades	
41. Success Academy CS - Union Square Hudson Yards (Middle) Serving Grades	
42. Success Academy CS - Springfield Gardens Springfield Gardens (Middle) Serving Grades	
43. Success Academy CS - Bronx 2 Bronx 2 (Middle) Serving Grades	
44. Success Academy CS - Bronx Bronx (Middle) Serving Grades	)-8
45. Success Academy CS - Rosedale Hollis (Middle) Serving Grade 5	
46. Success Academy CS - Far Rockaway Far Rockaway (Middle) Serving Grade 5	
47. Success Academy CS - Harlem 1 Liberal Arts (High) Serving Grades	
48. Success Academy CS - Harlem 3 Liberal Arts Bronx (High) Serving Grades	1-12

SACS-NYC provided education to 20,290 full-time equivalent (FTE) in grades kindergarten through high school during the 2020-2021 academic year.

#### **Notes to Financial Statements**

#### 2. Summary of Significant Accounting Policies

#### Basis of Presentation

The financial statements of SACS-NYC have been prepared on the accrual basis of accounting in conformity with accounting principles generally accepted in the United States of America (U.S. GAAP).

#### Financial Statement Presentation

The classification of a not-for-profit organization's net assets and its support, revenue, and expenses is based on the existence or absence of donor-imposed restrictions. It requires that the amounts for each of two classes of net assets—with and without donor restrictions—be displayed in a statement of financial position and that the amounts of change in each of those classes of net assets be displayed in a statement of activities.

Income from investment gains and losses, including unrealized gains and losses, dividends, interest, and other investment income, net of direct internal and external investment expenses should be reported as increases (or decreases) in net assets without donor restrictions, unless the use of the income received is limited by donor-imposed restrictions.

These classes are defined as follows:

Without Donor Restrictions - This class consists of net assets that are not subject to donor-imposed restrictions and may be expended for any purpose in performing the primary objectives of SACS-NYC. These net assets may be used at the discretion of SACS-NYC's management and the Board of Trustees. Board-designated net assets for community reinvestment is for long-term community reinvestment in connection with SACS-NYC's educational mission, including but not limited to, its supervision and operation of schools and its real property needs (including, but not limited to, leases, acquisitions and/or furnishing, maintenance and renovation of educational and/or administrative facilities) and all other matters in furtherance of SACS-NYC's mission to create and build high performing public charter schools.

With Donor Restrictions - This class consists of net assets subject to stipulations imposed by donors and grantors. Some donor restrictions are temporary in nature; those restrictions will be met by actions of SACS-NYC or by the passage of time. Other donor restrictions are perpetual in nature, whereby the donor has stipulated that the funds be maintained in perpetuity. Donor-restricted contributions are reported as increases in net assets with donor restrictions. When a restriction expires, net assets are reclassified from net assets with donor restrictions to net assets without donor restrictions in the statement of activities. As of June 30, 2021, the SACS-NYC had no assets with donor restrictions.

#### Cash and Cash Equivalents

SACS-NYC considers highly liquid investments with original maturities of 90 days or less to be cash and cash equivalents. SACS-NYC has not experienced any losses on these accounts. Under the provisions of its charter, SACS-NYC established an escrow account to pay for legal and audit expenses that would be associated with a dissolution should it occur. As of June 30, 2021, the escrow account amounted to \$353,059. SACS-NYC has set aside cash as board-designated net assets for long-term community reinvestment and are shown as non-current assets in the statement of financial position.

#### **Notes to Financial Statements**

#### Receivables

Receivables are recorded at their net realizable values, based upon an estimated allowance for doubtful accounts. All of SACS-NYC's grant, contract, and other receivables are expected to be collected within one year.

#### Provision for Doubtful Accounts

SACS-NYC maintains an allowance for doubtful accounts for the receivables that are specifically identified by management as to their uncertainty in regard to collectability. At June 30, 2021, management determined to reserve an amount of \$930,421 to cover any potential risk around collectability.

#### Fixed Assets

Fixed assets are recorded at cost. Additions and improvements or betterments in excess of \$2,500 with an estimated useful life of three or more years are capitalized. Depreciation and amortization is computed using the straight-line method over the estimated useful lives of the assets. Fixed assets acquired with certain government contract funds are recorded as expenses pursuant to the terms of the contract. The estimated useful lives of the assets are as follows:

	Years
Equipment	3
Furniture and fixtures	3
Software	3
Renovations and improvements	Useful life or lease term,
	whichever is shorter

#### Asset Impairment

SACS-NYC reviews long-lived assets, including equipment, for impairment whenever events or changes in business circumstances indicate that the carrying amount of an asset may not be fully recoverable. An impairment loss would be recognized when the estimated future cash flows from the use of the asset are less than the carrying amount of that asset. As of June 30, 2021, management concluded that technology equipment with a net book value of \$3,027,551 are impaired and therefore have been written off.

#### Revenue Recognition

#### Per-pupil Revenue

SACS-NYC recognizes revenues from per-pupil funding in the fiscal year in which the academic programs are provided. Per-pupil revenue is billed and received based on the total number of FTE students and the basic charter school tuition rate for the school district of residence of the students attending SACS-NYC in any given fiscal year for general education and special education. The FTE is formula-driven and based on the number of days the student has been with SACS-NYC as a proportion of the number of days in the entire school year (the calculation is done by using the New York State calculator online). SACS-NYC's total student population includes general education and special education students. SACS-NYC has determined that revenue from its students has the same

#### **Notes to Financial Statements**

performance obligations, types of contract and services rendered. As a result, the student body is viewed as one customer base for revenue recognition purposes. SACS-NYC uses a portfolio approach to account for per-pupil contracts as a collective group rather than recognizing revenue on an individual-contract basis. SACS-NYC believes that revenue recognized by utilizing the portfolio approach approximates the revenue that would have been recognized if an individual-contract approach was used.

Per-pupil invoicing is managed on a bi-monthly basis to the funding source (local school district). Billing is a function of student enrollment for the upcoming fiscal year, which is the basis for the first two invoices per-pupil due June 1<sup>st</sup> and July 31<sup>st</sup>, which is a projection. Subsequent invoices are due bi-monthly. With the implementation of an automated invoicing process through a dedicated website, the submission of each invoice is done online. After the year is complete, SACS-NYC submits the FTE per-pupil reconciliation, listing every student who attended any part of the year, and the FTE each represents. Based on this final count, as amounts are trued up to actual, the reconciliation calculates how much should have been paid to SACS-NYC or any amounts payable to the funding source. Any amounts due from the funding source are included in accounts receivable at year-end and any amounts due to the funding source are included in accounts payable at year-end.

Additional funding is also provided to support special education services. All students who are identified to need special education services or settings have an Individualized Education Program (IEP), formalized for his or her unique needs. Based on this IEP, the student is categorized into one of three levels of service; 0 - 20% service, 20 - 60% service, or 60% or more service required and provided by SACS-NYC. For a student receiving less than 20% in services, no additional funding is received. For a student receiving services between 20% and 60% and 60% or more services of the school day, additional funding per FTE is received. Billing for this support is incorporated into the per-pupil invoices and is also settled in the same FTE per-pupil reconciliation process.

As the students receive the benefit of these services simultaneously as SACS-NYC is providing them, SACS-NYC recognizes per-pupil revenue from these services over time. SACS-NYC believes that this method provides a reasonable depiction of the transfer of services over the term of the performance obligation based on the services needed to satisfy the obligation. Generally, performance obligations satisfied over time relate to students receiving academic or school services. SACS-NYC measures the performance obligation from admission or enrollment into the school to the point when the student is discharged or the end of the school year where it is no longer required to provide services to the student, which is generally at the time of discharge or the completion of the school year. All these services are bundled and considered a single-performance obligation, as such, SACS-NYC accounts for these bundled-performance obligations under state and local per-pupil operating revenue in the statement of activities and recognizes the per-pupil revenue over time.

#### Government Grants

Revenue from federal, state, and local government grants and contracts is recognized by SACS-NYC when qualifying expenditures are incurred and billable to the government, or when required services have been provided.

#### **Notes to Financial Statements**

#### Contract Assets and Contract Liabilities

In accordance with Accounting Standards Codification (ASC) 606, contract assets are to be recognized when an entity has the right to receive consideration in exchange for goods or services that have been transferred to a customer when that right is conditional on something other than the passage of time. SACS-NYC does not recognize contract assets, as the right to receive consideration is unconditional in accordance with the passage of time criteria. Also, in accordance with ASC 606, contract liabilities are to be recognized when an entity is obligated to transfer goods or services for which consideration has already been received. SACS-NYC does not receive consideration prior to the transfer of goods or services and, therefore, does not recognize contract liabilities.

#### Contributions of Nonfinancial Assets

SACS-NYC may receive contributed services that are an integral part of its operations. Such services are only recorded as contributions of nonfinancial assets, at their fair value, provided the services create or enhance nonfinancial assets, require specified skills provided by individuals possessing those skills, and typically need to be purchased, if not provided by donation.

SACS-NYC receives donated space from the New York City Department of Education (NYCDOE) that it shares with a New York City public school (Note 9). The donated space will be used for operating, general, and administrative activities. In valuing the donated space, which is located in the Bronx, Brooklyn, Queens and Manhattan, SACS-NYC estimated the fair value on the basis of recent comparable market rates in the Bronx, Brooklyn, Queens and Manhattan's real estate market, taking into account the restriction on use of the space.

#### Functional Allocation of Expenses

The costs of providing programs and other activities have been summarized on a functional basis in the accompanying statement of activities. Accordingly, certain costs have been allocated among the respective programs and activities according to the functional categories, as follows:

*Program Services* - This category represents expenses related to general education and special education for certain students requiring additional attention and guidance. These costs are allocated based on the FTE allocation method.

Management and General - This category represents expenses related to the overall administration and operation of SACS-NYC that are not specific to any program services or development. These costs are allocated based on the FTE allocation method.

#### Income Taxes

SACS-NYC is exempt from federal, state, and local income taxes under Section 501(c)(3) of the Internal Revenue Code (the IRC) and, therefore, has made no provision for income taxes in the accompanying financial statements. In addition, SACS-NYC has been determined by the Internal Revenue Service (IRS) not to be a "private foundation" within the meaning of Section 509(a) of the IRC. There was no unrelated business income for the year ended June 30, 2021.

Under U.S. GAAP, an organization must recognize the tax benefit associated with tax positions taken for tax return purposes when it is more likely than not that the position will not be sustained upon

#### **Notes to Financial Statements**

examination by a taxing authority. SACS-NYC does not believe it has taken any material uncertain tax positions and, accordingly, it has not recorded any liability for unrecognized tax benefits. SACS-NYC is subject to routine audits by a taxing authority. As of June 30, 2021, SACS-NYC was not subject to any examination by a taxing authority.

#### Use of Estimates

The preparation of the financial statements in conformity with U.S. GAAP requires management to make estimates and assumptions that affect the reported amounts of assets, liabilities, revenues, and expenses, as well as the disclosure of contingent assets and liabilities. Actual results could differ from those estimates.

#### Concentration of Credit Risk

SACS-NYC maintains cash and cash equivalent balances in bank deposit accounts, which may exceed federally insured limits. SACS-NYC has not experienced any losses in such accounts and does not believe that it is exposed to any significant credit risk on its cash and cash equivalent accounts.

#### Comparative Financial Information

The financial statements include certain prior-year summarized comparative information. With respect to the statement of activities, the prior-year information is presented in total, not by net asset information. With respect to the statement of functional expenses, the prior-year expenses are presented by expense classification in total rather than functional category. Such information does not include sufficient detail to constitute a presentation in conformity with U.S. GAAP. Accordingly, such information should be read in conjunction with the SACS-NYCs financial statements for the year ended June 30, 2020, from which the summarized information was derived.

#### Recent Accounting Pronouncements Issued but Not Yet Adopted

#### Leases

On February 25, 2016, the Financial Accounting Standards Board (FASB) issued Accounting Standards Update (ASU) 2016-02, *Leases*, which will require lessees to recognize a lease liability, which is a lessee's obligation to make lease payments arising from a lease, measured on a discounted basis; and a right-of-use asset, which is an asset that represents the lessee's right to use, or control the use of, a specified asset for the lease term. The FASB also issued ASU 2020-05, which deferred the effective date for SACS-NYC until annual periods beginning after December 15, 2021. SACS-NYC is currently evaluating the impact of the adoption of ASU 2016-02.

#### Presentation and Disclosures by Not-for-Profit Entities for Contributed Nonfinancial Assets

In September 2020, the FASB issued ASU 2020-07, *Presentation and Disclosures by Not-for-Profit Entities for Contributed Nonfinancial Assets (Topic 958)*. The update requires not-for-profits to present contributed nonfinancial assets as a separate line item on the statement of activities, and to disclose information regarding each type of contributed nonfinancial assets. The update is effective for financial statements issued for fiscal years beginning after June 15, 2021, and interim periods within fiscal years beginning after June 15, 2022, with early application permitted. SACS-NYC is currently evaluating the impact of the adoption of ASU 2020-07.

#### **Notes to Financial Statements**

#### 3. Liquidity and Availability of Resources

The SACS-NYC's financial assets available within one year of the statement of financial position date for general expenditures are as follows:

June 30, 2021	
Cash and cash equivalents	\$ 49,249,879
Grants and contracts receivables, net	16,733,785
	65,983,664
Less: amounts unavailable for general expenditures within one year due to: Cash escrow (Note 2)	(353,059)
Financial Assets Available to Meet Cash Needs for General Expenditures Within One Year	\$ 65,630,605

#### Liquidity Management

SACS-NYC regularly monitors liquidity required to meet its operating needs and other contractual commitments, while also striving to maximize the investment of available funds. In addition to financial assets available to meet general expenditures over the next 12 months, SACS-NYC seeks to operate with a balanced budget and anticipates collecting sufficient revenue to cover general expenditures not covered by donor-restricted resources.

#### 4. Grants and Contracts Receivable, Net

The net present value of grants and contracts receivable is \$16,733,785 as of June 30, 2021, and SACS-NYC expects collection within the next 12 months.

#### 5. Fixed Assets, Net

SACS-NYC's fixed assets, net, consist of the following:

- /	'ı ıı	10	30	)	2	n	21	1
J	u	10	00	' '	_	$\boldsymbol{\circ}$	_ ,	,

Renovations and improvements	\$ 69,847,945
Equipment	16,757,108
Software	2,730,472
Furniture and fixtures	571,636
Fixed assets not placed in service	6,553,492
Fixed Assets	96,460,653
Less: accumulated depreciation	(60,224,280)
Fixed Assets, Net	\$ 36,236,373

For the year ended June 30, 2021, depreciation expense was \$18,756,749.

#### **Notes to Financial Statements**

#### 6. Related-Party Transactions

#### Due to Affiliate

Success Academy Charter Schools, Inc. (the Network), a not-for-profit organization dedicated to helping start and manage charter schools, provides curriculum development, teacher leader training, and school operations management to SACS-NYC. Pursuant to the terms of the Academic and Business Service Agreement, with an effective date of July 1, 2020, SACS-NYC pays the Network an annual fee of equal to the total full-time equivalent enrollment of students in SACS-NYC multiplied by the "per-pupil fee." The per-pupil fee shall be equal to 15% of the final and adjusted expense per-pupil for charter schools in the New York City school district, as calculated by the New York City Department of Education annually. For operational efficiency and purchasing power, SACS-NYC also shares common expenses with the Network.

For the year ended June 30, 2021, SACS-NYC incurred \$54,642,885 in management fees with a balance due to the Network for \$2,976,313. This balance represents expenses paid by the Network on behalf of SACS-NYC.

Amounts due to or from the Network, which included expenses paid on behalf of SACS-NYC that are included in due to affiliates, net, are as follows:

June 30,	2021
----------	------

Employee benefits School purchases Medical insurance	\$ 809,939 2,657,495 (491,121)
	\$ 2,976,313

#### Loans Payable to Affiliated Organization

At various dates from July 2012 through June 2015, SACS-NYC entered into borrowing arrangements with the Network totaling \$8,500,000 with annual interest equal to the prevailing interest rate available to the Network as of the date of each advance, which was 1%. The loans and any accrued unpaid interest are due in full within various dates of the borrowing arrangements. The loans may be prepaid by SACS-NYC at any time, in whole or in part, without penalty. The proceeds were used to finance SACS-NYC's operations. Additionally, SACS-NYC agreed to meet certain milestones within a specific time schedule with the intent that certain of the amounts due under this loan be forgiven. The outstanding principal balance of the loan was \$3,500,000. At June 30, 2021, interest expense on the loan during the period was \$35,000 and at June 30, 2021, the total outstanding interest balance was \$0.

#### Loan Guarantee

On January 29, 2020, SACS-NYC entered and signed a loan guarantee for the Network's revolving line of credit in the amount of \$30,000,000 with a financial institution, whereby SACS-NYC, identified as a guarantor, guarantees the obligation of the Network under the respective financing arrangement. The line of credit has a sub-limit of \$4,935,886 for purposes of issuing letters of credit. At June 30, 2021, the outstanding balance for the line of credit was \$0. A letter of credit has been allocated in the amount of \$4,935,886 against the sub-limit to secure the construction of leasehold

#### **Notes to Financial Statements**

improvements and security to the lease property of office space at 95 Pine Street. The letter of credit expires on January 1, 2023.

Additionally, SACS-NYC is named a guarantor and guarantees the obligation of the Network for the full payment when due on the capital lease for the Hudson Yards site.

#### 7. Capital Lease Payable

SACS-NYC leases equipment under multiple capital leases that expire on various dates between July 2021 to May 2024. The leases are secured by the equipment and require monthly payments of principal and interest, with rates ranging from 4.46% to 6.18% per annum.

The following is a schedule of future minimum lease payments, including interest under the terms of the lease, together with the present value of the net minimum lease payments, as of June 30, 2021.

Year ending June 30,	
2022	\$ 5,495,344
2023	4,141,379
2024	1,287,935
Total Minimum Lease Payments	10,924,658
Less: amount representing interest	 (549,546)
Present Value of Net Minimum Lease Payments	10,375,112
Less: current portion	 (5,119,884)
Long-Term	\$ 5,255,228

#### 8. Revenue Concentrations

SACS-NYC receives substantially all of its support and revenue from the New York City Department of Education. If the funding from the Department of Education were to be reduced or eliminated, SACS-NYC's finances could be materially adversely affected.

#### 9. Agreement for School Facilities

SACS-NYC shares space with various New York City public schools in the Bronx, Brooklyn, Queens and Manhattan. Under New York State's Charter Schools Act, the NYCDOE has provided this space to the School at no charge. The services provided by the NYCDOE to SACS-NYC, such as rent, utilities, custodial services, maintenance and school safety services are provided at no cost.

SACS-NYC is using a relative valuation model to measure the fair value of the donated space. The NYCDOE has not provided a fair value for the space and there is no lease agreement in place. In applying the fair valuation model, significant inputs include the total square footage allocated to SACS-NYC, the average cost per square foot based on comparable market rates in the Bronx, Brooklyn, Queens and Manhattan, and the estimated discount factor applied to the cost per square foot to account for the restricted use of the space. Based on such assumptions, SACS-NYC applies a relative cost per square foot calculated using all available market information in the Bronx, Brooklyn, Queens and Manhattan.

#### **Notes to Financial Statements**

The average square footage of the space provided by the NYCDOE to forty-five SACS-NYC schools is approximately twenty thousand square feet. The value of the space and related utilities and services calculated by applying the relative fair valuation model is not significant and, therefore, is not recorded in the financial statements.

#### 10. Commitments and Contingencies

#### Commitments

On November 2, 2017, SACS-NYC entered into an operating sub-lease agreement with a related party to sub-lease the community facility unit at 555 10<sup>th</sup> Avenue. The agreement expires on June 30, 2022. SACS-NYC leases equipment under multiple operating leases that expire on various dates through August 2024.

Future minimum lease payments for operating lease agreements are as follows:

Year ending June 30,	
2022	\$ 7,560,109
2023	312,722
2024	68,456
2025	5,192
	\$ 7,946,479

The aggregate rental expense is recognized on a straight-line basis over the lease term. The difference between the expenses charged to operations in any year and the amount payable under the lease during the year is recorded as deferred rent on the SACS-NYC's statement of financial position, which will reverse over the lease terms. Deferred rent payable amounted to \$1,670,519 as of June 30, 2021.

Rent expense under the occupancy operating leases for the year ended June 30, 2021 amounted to \$3,706,960 included in total facility expense in the statement of functional expenses.

#### Contingencies

Certain grants and contracts may be subject to audit by the funding sources. Such audits might result in disallowances of costs submitted for reimbursements. Management is of the opinion that such cost disallowances, if any, will not have a material effect on SACS-NYC's financial statements. Accordingly, no amounts have been provided in the accompanying financial statements for such potential claims. Additionally, SACS-NYC signed a loan guarantee for the Network's non-revolving line of credit as indicated in Note 6.

From time to time, SACS-NYC is involved in claims, lawsuits, and proceedings that arise in the ordinary course of business. Such matters include, but are not limited to, claims involving particular students, employment law, and personal injury. Management believes that SACS-NYC has strong defenses with respect to these matters, and SACS-NYC intends to vigorously defend its positions. SACS-NYC evaluates estimated contingencies or losses related to these matters on an on-going basis, in conjunction with internal and external counsel. Should any matter, based on applicable accounting standards, be determined to likely result in adverse financial impact, SACS-NYC accrues a contingency accordingly. As of June 30, 2021, there are no matters for which SACS-NYC believes the ultimate outcome would have a material adverse effect on SACS-NYC's financial position.


#### **Notes to Financial Statements**

#### 11. Employee Benefit Plan

SACS-NYC maintains a deferred compensation plan qualified under Section 403(b) of the IRC. SACS-NYC matches up to 3% of eligible employee's annual compensation not to exceed the employee's annual salary deferral amount. SACS-NYC made contributions totaling \$4,027,510 for the year ended June 30, 2021.

#### 12. Subsequent Events

The SACS-NYC's management has performed subsequent event procedures through October 29, 2021, which is the date the financial statements were available to be issued, and there were no other subsequent events requiring adjustment to the financial statements or disclosures as stated herein.



### **Detailed Schedule of Activities by School**

Year ended June 30, 2021												
	Ed Corp	Harlem 1	Harlem 2	Harlem 3	Harlem 4	Harlem 5	Harlem 6	Bed Stuy 1	Bed Stuy 2	Cobble Hill	Williamsburg	Crown Heights
Revenue, Support, and Gains, Net State per-pupil operating revenue Government grants Interest and other income Loss on asset impairment	\$ 689,203 33,239 148,754	570,883	565,766 579	\$ 6,861,382 389,107 509 (74,761)	\$ 6,892,290 441,116 523 (75,195)	\$ 7,625,705 488,174 602 (85,529)	\$ 6,600,492 627,227 558 (66,474)	\$ 6,711,261 380,623 492 (73,483)	\$ 5,142,179 306,358 388 (59,299)	\$ 7,750,274 344,576 508 (86,038)	\$ 7,422,082 396,620 487 (81,233)	410,420 600
Total Revenue, Support, and Gains, Net	871,196	9,960,692	9,323,624	7,176,237	7,258,734	8,028,952	7,161,803	7,018,893	5,389,626	8,009,320	7,737,956	8,158,942
Expenses Program services: General education Special education	142,113 44,920	5,430,235 1,716,434	4,947,354 1,563,801	3,803,267 1,202,168	4,277,238 1,351,985	4,486,381 1,418,093	4,284,195 1,354,184	4,289,688 1,355,920	3,664,820 1,158,407	4,761,939 1,505,193	4,444,604 1,404,888	4,566,781 1,443,506
Total Program Services	187,033	7,146,669	6,511,155	5,005,435	5,629,223	5,904,474	5,638,379	5,645,608	4,823,227	6,267,132	5,849,492	6,010,287
Supporting services: General and administrative	13,310	823,421	756,697	584,048	660,658	677,045	652,638	634,985	536,888	726,117	669,623	714,034
Total Expenses	200,343	7,970,090	7,267,852	5,589,483	6,289,881	6,581,519	6,291,017	6,280,593	5,360,115	6,993,249	6,519,115	6,724,321
Change in Net Assets	670,853	1,990,602	2,055,772	1,586,754	968,853	1,447,433	870,786	738,300	29,511	1,016,071	1,218,841	1,434,621
Net Assets (Deficit), beginning of year	(22,366,664)	10,073,638	10,260,244	6,533,849	6,444,160	6,861,853	852,753	(99,909)	(731,562)	(315,410)	2,962,912	4,836,541
Net Assets (Deficit), end of year	\$ (21,695,811)	\$ 12,064,240	\$ 12,316,016	\$ 8,120,603	\$ 7,413,013	\$ 8,309,286	\$ 1,723,539	\$ 638,391	\$ (702,051)	\$ 700,661	\$ 4,181,753	\$ 6,271,162

### Detailed Schedule of Activities by School (Continued)

Year ended June 30, 2021

	Fort Greene	Prospect Heights	Bensonhurst	Bergen Beach	Bushwick	Flatbush	Upper West	Hell's Kitchen	Union Square	Washington Heights	Hudson Yards	Rosedale	Springfield Gardens
Revenue, Support, and Gains, Net													
State per-pupil operating revenue	\$ 4,241,750	\$ 6,798,422	\$ 11,130,344	\$ 10,158,952	\$ 9,190,072	\$ 10,218,581	\$ 7,604,985	\$ 8,036,334	\$ 10,103,765	\$ 10,276,699	\$ 7,429,885	\$ 11,135,956	\$ 9,633,089
Government grants	258,609	343,635	479,649	511,556	580,004	572,854	272,847	405,042	363,132	500,437	2,426,955	389,465	346,657
Interest and other income	294	645	837	831	797	756	607	732	715	745	620	874	849
Loss on asset impairment	(50,671)	(76,932)	(113,587)	(111,536)	(97,732)	(100,340)	(91,074)	(90,176)	(99,705)	(112,190)	(67,073)	(114,680)	(101,069)
Total Revenue, Support, and Gains, Net	4,449,982	7,065,770	11,497,243	10,559,803	9,673,141	10,691,851	7,787,365	8,351,932	10,367,907	10,665,691	9,790,387	11,411,615	9,879,526
Expenses													
Program services:													
General education	3,084,093	3,966,882	5,492,074	5,176,139	4,822,817	5,468,044	4,665,021	4,459,043	5,288,713	5,560,812	5,677,354	5,748,103	4,831,310
Special education	974,846	1,253,885	1,735,980	1,636,117	1,524,436	1,728,385	1,474,559	1,409,451	1,671,700	1,757,708	1,794,545	1,816,908	1,527,121
Total Program Services	4,058,939	5,220,767	7,228,054	6,812,256	6,347,253	7,196,429	6,139,580	5,868,494	6,960,413	7,318,520	7,471,899	7,565,011	6,358,431
Supporting services:													
General and administrative	474,501	608,568	863,765	808,831	748,473	840,995	695,033	685,149	810,519	852,503	808,321	886,158	753,182
Total Expenses	4,533,440	5,829,335	8,091,819	7,621,087	7,095,726	8,037,424	6,834,613	6,553,643	7,770,932	8,171,023	8,280,220	8,451,169	7,111,613
Change in Net Assets	(83,458)	1,236,435	3,405,424	2,938,716	2,577,415	2,654,427	952,752	1,798,289	2,596,975	2,494,668	1,510,167	2,960,446	2,767,913
Net Assets (Deficit), beginning of year	(3,047,269)	2,420,421	7,530,161	4,517,654	3,555,024	769,327	7,043,536	4,809,615	3,059,345	4,956,993	(1,963,123)	6,953,324	6,468,975
Net Assets (Deficit), end of year	\$ (3,130,727)	\$ 3,656,856	\$ 10,935,585	\$ 7,456,370	\$ 6,132,439	\$ 3,423,754	\$ 7,996,288	\$ 6,607,904	\$ 5,656,320	\$ 7,451,661	\$ (452,956)	\$ 9,913,770	\$ 9,236,888

### Detailed Schedule of Activities by School (Continued)

#### Year ended June 30, 2021

	Far Rockaway	South Jamaica	Bronx 1	Bronx 2	Bronx 3	Bronx 4	MS Harlem West	MS Harlem North Central		MS Harlem North West	MS Bed Stuy 1	MS Myrtle
Revenue, Support, and Gains, Net State per-pupil operating revenue Government grants Interest and other income Loss on asset impairment	\$ 9,272,303 549,724 710 (100,761)	\$ 7,710,684 297,230 563 (79,272)	\$ 10,909,976 1,143,510 837 (109,927)	\$ 10,783,359 680,177 853 (111,596)	\$ 11,278,658 769,459 928 (113,793)	\$ 10,594,328 403,353 897 (113,696)	\$ 6,402,477 402,849 487 (16,745)	\$ 6,516,850 420,052 524 (18,347)	\$ 8,303,977 471,489 580 (20,552)	\$ 2,863,348 192,287 214 (17,218)	\$ 6,787,768 393,589 516 (17,895)	\$ 4,044,987 215,952 292 (11,008)
Total Revenue, Support, and Gains, Net	9,721,976	7,929,205	11,944,396	11,352,793	11,935,252	10,884,882	6,789,068	6,919,079	8,755,494	3,038,631	7,163,978	4,250,223
Expenses Program services: General education Special education	5,200,822 1,643,919	4,292,076 1,356,675	5,679,166 1,795,118	5,009,864 1,583,560	5,305,974 1,677,156	5,542,005 1,751,763	3,845,909 1,215,647	4,605,052 1,455,603	5,767,644 1,823,085	2,736,370 864,934	4,609,595 1,457,039	3,615,383 1,142,780
Total Program Services	6,844,741	5,648,751	7,474,284	6,593,424	6,983,130	7,293,768	5,061,556	6,060,655	7,590,729	3,601,304	6,066,634	4,758,163
Supporting services: General and administrative	789,150	654,818	893,678	807,981	853,384	864,687	571,036	656,321	836,095	382,589	666,901	499,169
Total Expenses	7,633,891	6,303,569	8,367,962	7,401,405	7,836,514	8,158,455	5,632,592	6,716,976	8,426,824	3,983,893	6,733,535	5,257,332
Change in Net Assets	2,088,085	1,625,636	3,576,434	3,951,388	4,098,738	2,726,427	1,156,476	202,103	328,670	(945,262)	430,443	(1,007,109)
Net Assets (Deficit), beginning of year	4,578,712	1,651,854	7,300,166	11,888,613	4,990,048	8,486,159	(3,954,350)	(4,692,389)	(358,929)	(7,756,253)	(3,294,312)	(4,594,957)
Net Assets (Deficit), end of year	\$ 6,666,797	\$ 3,277,490	\$ 10,876,600	\$ 15,840,001	\$ 9,088,786	\$ 11,212,586	\$ (2,797,874)	\$ (4,490,286)	\$ (30,259)	\$ (8,701,515)	\$ (2,863,869)	\$ (5,602,066)

### **Detailed Schedule of Activities by School (Continued)**

Year ended June 30, 2021

	MS Ditmas Park	MS East Flatbush	MS LaFayette	MS Midtown West	MS Hudson Yards	MS Springfield Gardens	MS Bronx 2	MS Bronx	MS Hollis	MS Far Rockaway	HS Liberal Arts	HS Liberal Arts Bronx	Success Academy Charter Schools-NYC
Revenue, Support, and Gains, Net State per-pupil operating revenue	\$ 7,116,044	\$ 5,875,288	\$ 2,813,443	\$ 8,431,770	\$ 7,599,034	\$ 5,919,318	\$ 6,856,781	\$ 10,136,243	\$ 1,707,902	\$ 1,036,616	\$ 7,589,879	\$ 6,854,524	\$ 365,240,140
Government grants Interest and other income Loss on asset impairment	534,508 526 (18,400)	444,412 448 (15,754)	289,805 187 (7,544)	337,245 591 (21,031)	2,256,923 567 (19,495)	410,627 485 (17,146)	480,284 535 (9,763)	858,076 737 (25,603)	351,341 119 (13,583)	225,248 72 (3,415)	661,831 1,204 (29,476)	411,653	25,606,575 177,057 (3,027,551)
Total Revenue, Support, and Gains, Net	7,632,678	6,304,394	3,095,891	8,748,575	9,837,029	6,313,284	7,327,837	10,969,453	2,045,779	1,258,521	8,223,438	7,266,177	387,996,221
Expenses Program services: General education Special education	4,583,445 1,448,774	4,257,362 1,345,703	2,658,729 840,394	5,461,848 1,726,426	5,552,444 1,755,063	4,149,145 1,311,496	4,336,884 1,370,839	6,147,240 1,943,071	1,596,890 504,759	1,095,763 346,359	9,566,492 3,023,856	1,161,107 367,012	- - 220,116,229 69,576,171
Total Program Services	6,032,219	5,603,065	3,499,123	7,188,274	7,307,507	5,460,641	5,707,723	8,090,311	2,101,649	1,442,122	12,590,348	1,528,119	289,692,400
Supporting services: General and administrative	668,446	604,962	365,216	793,412	783,160	589,884	645,825	924,749	220,021	154,450	1,172,771	273,243	- 32,957,410
Total Expenses	6,700,665	6,208,027	3,864,339	7,981,686	8,090,667	6,050,525	6,353,548	9,015,060	2,321,670	1,596,572	13,763,119	1,801,362	322,649,810
Change in Net Assets	932,013	96,367	(768,448)	766,889	1,746,362	262,759	974,289	1,954,393	(275,891)	(338,051)	(5,539,681)	5,464,815	65,346,411
Net Assets (Deficit), beginning of year	(2,158,444)	(1,501,401)	(1,098,906)	(2,032,925)	(2,256,597)	492,317	(2,122,194)	(3,657,235)	-	-	(20,306,169)	3,905,198	55,894,394
Net Assets (Deficit), end of year	\$ (1,226,431)	\$ (1,405,034)	\$ (1,867,354)	\$ (1,266,036)	\$ (510,235)	\$ 755,076	\$ (1,147,905)	\$ (1,702,842)	\$ (275,891)	\$ (338,051)	\$ (25,845,850)	\$ 9,370,013	\$ 121,240,805

<sup>\*</sup> Bed Stuy 3, MS Harlem Central, MS Cobble Hill and MS Williamsburg were closed and net asset balance was rolled into Ed Corp. Bronx 1 and MS Bronx 3 were closed and net asset balance was rolled into MS Bronx.

### **Detailed Schedule of Activities by School**

Year ended June 30, 2020												
	Ed Co	rp Harlem 1	Harlem 2	Harlem 3	Harlem 4	Harlem 5	Harlem 6	Bed Stuy 1	Bed Stuy 2	Cobble Hill	Williamsburg	Crown Heights
Revenue, Support, and Gains, Net State per-pupil operating revenue Government grants Interest and other income	\$ (295,7 716,0 (1,6	53 214,880	238,547	\$ 7,091,801 197,184 3,605	\$ 6,806,586 235,997 4,787	\$ 7,698,254 226,287 4,548	\$ 5,185,172 333,646 -	\$ 6,712,042 220,948 3,845	\$ 5,387,844 203,730 4,040	\$ 6,747,071 174,782 5,830	\$ 7,221,784 231,530 4,838	\$ 7,308,552 193,135 5,657
Total Revenue, Support, and Gains, Net	418,7	24 8,379,786	8,227,392	7,292,590	7,047,370	7,929,089	5,518,818	6,936,835	5,595,614	6,927,683	7,458,152	7,507,344
Expenses Program services: General education Special education	473, <i>6</i> 193,4			3,770,929 1,540,239	3,984,828 1,627,606	4,414,664 1,803,173	3,152,125 1,287,488	4,195,282 1,713,566	3,865,401 1,578,826	3,897,618 1,591,985	4,349,876 1,776,710	
Total Program Services	667,0	68 6,610,286	6,107,163	5,311,168	5,612,434	6,217,837	4,439,613	5,908,848	5,444,227	5,489,603	6,126,586	6,271,690
Supporting services: General and administrative	58,C	18 679,204	636,173	549,155	715,917	638,499	446,630	737,427	526,798	828,683	621,715	657,007
Total Expenses	725,0	86 7,289,490	6,743,336	5,860,323	6,328,351	6,856,336	4,886,243	6,646,275	5,971,025	6,318,286	6,748,301	6,928,697
Change in Net Assets	(306,3	62) 1,090,296	1,484,056	1,432,267	719,019	1,072,753	632,575	290,560	(375,411)	609,397	709,851	578,647
Net Assets (Deficit), beginning of year	(14,985,3	77) 8,983,342	8,776,188	5,101,582	5,725,141	5,789,100	220,178	(390,469)	(356,151)	(924,807)	2,253,061	4,257,894
Net Assets (Deficit), end of year	\$ (15,291,7	39) \$ 10,073,638	\$ 10,260,244	\$ 6,533,849	\$ 6,444,160	\$ 6,861,853	\$ 852,753	\$ (99,909)	\$ (731,562)	\$ (315,410)	\$ 2,962,912	\$ 4,836,541

### Detailed Schedule of Activities by School (Continued)

Year ended June 30, 2020

	Fort Greene	Prospect Heights	Bensonhurst	Bergen Beach	Bushwick	Flatbush	Upper West	Hell's Kitchen	Union Square	Washington Heights	Hudson Yards	Rosedale	Springfield Gardens	Far Rockaway
Revenue, Support, and Gains, Net State per-pupil operating revenue Government grants Interest and other income	\$ 4,915,298 185,232 3,844	\$ 6,332,406 182,209 5,562	\$ 9,727,240 190,513 6,070	\$ 9,151,399 175,603 5,585	\$ 8,222,944 295,770 3,626	\$ 7,566,879 252,914 3,409	\$ 7,713,626 141,838 6,701	\$ 7,565,544 197,562 5,223	\$ 7,953,011 155,534 6,674	\$ 8,824,581 222,193 5,948	\$ 5,634,897 1,667,819 -	\$ 9,447,610 141,267 5,440	\$ 8,487,539 144,012 5,368	\$ 8,674,372 276,586 4,641
Total Revenue, Support, and Gains, Net	5,104,374	6,520,177	9,923,823	9,332,587	8,522,340	7,823,202	7,862,165	7,768,329	8,115,219	9,052,722	7,302,716	9,594,317	8,636,919	8,955,599
Expenses Program services: General education Special education	3,394,276 1,386,394	3,819,364 1,560,022	4,703,437 1,921,122	4,791,558 1,957,115	4,129,965 1,686,887	4,609,236 1,882,646	4,250,916 1,736,290	3,826,718 1,563,026	4,499,452 1,837,804	5,045,930 2,061,014	4,307,646 1,759,461	4,308,717 1,759,898	4,275,921 1,746,503	4,408,389 1,800,610
Total Program Services	4,780,670	5,379,386	6,624,559	6,748,673	5,816,852	6,491,882	5,987,206	5,389,744	6,337,256	7,106,944	6,067,107	6,068,615	6,022,424	6,208,999
Supporting services: General and administrative	2,628,165	811,052	706,904	707,430	605,029	661,087	616,387	593,509	653,827	742,710	593,505	657,085	639,020	648,635
Total Expenses	7,408,835	6,190,438	7,331,463	7,456,103	6,421,881	7,152,969	6,603,593	5,983,253	6,991,083	7,849,654	6,660,612	6,725,700	6,661,444	6,857,634
Change in Net Assets	(2,304,461)	329,739	2,592,360	1,876,484	2,100,459	670,233	1,258,572	1,785,076	1,124,136	1,203,068	642,104	2,868,617	1,975,475	2,097,965
Net Assets (Deficit), beginning of year	(742,808)	2,090,682	4,937,801	2,641,170	1,454,565	99,094	5,784,964	3,024,539	1,935,209	3,753,925	(2,605,227)	4,084,707	4,493,500	2,480,747
Net Assets (Deficit), end of year	\$ (3,047,269)	\$ 2,420,421	\$ 7,530,161	\$ 4,517,654	\$ 3,555,024	\$ 769,327	\$ 7,043,536	\$ 4,809,615	\$ 3,059,345	\$ 4,956,993	\$ (1,963,123)	\$ 6,953,324	\$ 6,468,975	\$ 4,578,712

### Detailed Schedule of Activities by School (Continued)

Year ended June 30, 2020

	South Jamaica	Bronx 1	Bronx 2	Bronx 3	Bronx 4	MS Harlem West	MS Harlem North Central	MS Harlem East	MS Harlem North West	MS Bed Stuy 1	MS Myrtle	MS Ditmas Park	MS East Flatbush	MS LaFayette
Revenue, Support, and Gains, Net State per-pupil operating revenue Government grants Interest and other income	\$ 6,436,486 177,152 3,917	\$ 9,295,072 519,836 4,910	\$ 9,390,402 373,945 6,240	\$ 10,278,065 293,899 4,837	\$ 10,227,694 381,879 6,093	\$ 5,408,102 147,797 12,769	\$ 5,685,480 165,079 14,828	\$ 8,756,120 265,267 14,729	\$ 3,406,883 97,699 10,328	\$ 6,272,855 242,790 15,380	\$ 3,302,538 181,886 11,827	\$ 5,087,889 251,163 17,242	\$ 3,084,732 280,099 11,245	\$ 1,560,031 227,672 5,585
Total Revenue, Support, and Gains, Net	6,617,555	9,819,818	9,770,587	10,576,801	10,615,666	5,568,668	5,865,387	9,036,116	3,514,910	6,531,025	3,496,251	5,356,294	3,376,076	1,793,288
Expenses Program services: General education Special education	3,584,253 1,463,991	4,802,158 1,961,445	4,436,550 1,812,112	4,720,228 1,927,980	5,084,311 2,076,690	3,789,864 1,547,973	3,990,460 1,629,906	5,568,079 2,274,286	3,518,576 1,437,165	4,444,379 1,815,310	3,230,065 1,319,322	3,652,576 1,491,897	2,593,405 1,059,278	1,758,355 718,200
Total Program Services	5,048,244	6,763,603	6,248,662	6,648,208	7,161,001	5,337,837	5,620,366	7,842,365	4,955,741	6,259,689	4,549,387	5,144,473	3,652,683	2,476,555
Supporting services: General and administrative	521,307	708,596	965,916	711,093	749,540	522,304	554,104	775,445	471,279	605,945	424,916	500,360	346,791	221,396
Total Expenses	5,569,551	7,472,199	7,214,578	7,359,301	7,910,541	5,860,141	6,174,470	8,617,810	5,427,020	6,865,634	4,974,303	5,644,833	3,999,474	2,697,951
Change in Net Assets	1,048,004	2,347,619	2,556,009	3,217,500	2,705,125	(291,473)	(309,083)	418,306	(1,912,110)	(334,609)	(1,478,052)	(288,539)	(623,398)	(904,663)
Net Assets (Deficit), beginning of year	603,850	4,952,547	9,332,604	1,772,548	5,781,034	(3,662,877)	(4,383,306)	(777,235)	(5,844,143)	(2,959,703)	(3,116,905)	(1,869,905)	(878,003)	(194,243)
Net Assets (Deficit), end of year	\$ 1,651,854	\$ 7,300,166	\$ 11,888,613	\$ 4,990,048	\$ 8,486,159	\$ (3,954,350)	\$ (4,692,389)	\$ (358,929)	\$ (7,756,253)	\$ (3,294,312)	\$ (4,594,957)	\$ (2,158,444)	\$ (1,501,401)	\$ (1,098,906)

### Detailed Schedule of Activities by School (Continued)

Year ended June 30, 2020

	MS Midtown West	MS Hudson Yards	MS Springfield Gardens	MS Bronx 2	HS Liberal Arts	HS Liberal Arts Bronx	MS Bronx 1	MS Bronx 3	Bed Stuy 3	MS Harlem Central	MS Cobble Hill	MS Williamsburg	Success Academy Charter Schools-NYC
Revenue, Support, and Gains, Net													
State per-pupil operating revenue Government grants Interest and other income	\$ 7,483,387 217,795 22,420	\$ 5,931,137 1,688,401 20,753	\$ 4,459,871 219,439 17,385	\$ 5,578,309 223,827 12,118	\$ 8,359,098 210,823 99,360	\$ 4,203,973 114,829 -	\$ 33,679 13,867 -	\$ 7,788,594 386,940 26,048	\$ - - -	\$ - - -	\$ - - -	\$ - -	\$ 318,255,006 14,097,855 451,520
Total Revenue, Support, and Gains, Net	7,723,602	7,640,291	4,696,695	5,814,254	8,669,281	4,318,802	47,546	8,201,582	-	-	-	-	332,804,381
Expenses Program services: General education Special education	4,768,407 1,947,659	4,905,512 2,003,660	2,693,273 1,100,069	3,512,954 1,434,869	8,284,906 3,383,976	1,016,263 415,093	356,375 145,562	4,405,326 1,799,359	-	- -	- -	- -	191,074,432 78,044,485
Total Program Services	6,716,066	6,909,172	3,793,342	4,947,823	11,668,882	1,431,356	501,937	6,204,685	-	-	-	-	269,118,917
Supporting services: General and administrative	662,222	659,073	382,104	499,059	1,028,675	186,402	31,091	640,697	-	-	-	-	30,527,886
Total Expenses	7,378,288	7,568,245	4,175,446	5,446,882	12,697,557	1,617,758	533,028	6,845,382	-	-	-	-	299,646,803
Change in Net Assets	345,314	72,046	521,249	367,372	(4,028,276)	2,701,044	(485,482)	1,356,200	-	-	-	-	33,157,578
Net Assets (Deficit), beginning of year	(2,378,239)	(2,328,643)	(28,932)	(2,489,566)	(16,277,893)	1,204,154	(3,892,993)	(634,960)	(921,797)	(5,452,285)	(423,640)	(277,203)	22,736,816
Net Assets (Deficit), end of year	\$ (2,032,925)	\$ (2,256,597)	\$ 492,317	\$ (2,122,194)	\$ (20,306,169)	\$ 3,905,198	\$ (4,378,475)	\$ 721,240	\$ (921,797)	\$ (5,452,285)	\$ (423,640)	\$ (277,203)	\$ 55,894,394

# Success Academy Charter Schools - NYC Schedule of Expenditures of Federal Awards

Ye	ar	end	ed	June	30,	2021
----	----	-----	----	------	-----	------

Federal Grantor/Pass-Through Grantor/Program or Cluster Title	Federal CFDA Number	Pass-Through Entity Identifying Number	Provided to Subrecipients	Total Federal Expenditures
U.S. Department of Education				
Passed through the New York State				
Education Department:				
Title I Grants to Local Educational	04.010	NI - + A   !   -   -	Φ.	ф / O1O 2/O
Agencies (Title I Part A of the ESEA)	84.010	Not Applicable	\$ -	\$ 6,910,369
Supporting Effective Instruction State Grants	84.367	Not Applicable		1 122 040
Student Support and Academic	84.307	Not Applicable	-	1,132,869
Enrichment Program	84.424	Not Applicable		872,995
Special Education Cluster (IDEA):	04.424	Not Applicable	-	012,773
Special Education - Grants to States				
(IDEA, Part B)	84.027	Not Applicable	_	2,133,132
Coronavirus Relief Fund	21.019	Not Applicable	-	4,725,175
Elementary and Secondary School				
Emergency Relief Fund	84.425D	Not Applicable	-	4,087,254
Passed through Success Academy		• •		
Charter Schools, Inc.:				
Charter Schools - Grants for				
Replication and Expansion of				
High-Quality Charter Schools				
Program - CSP	84.282M	Not Applicable	-	1,795,374
Total U.S. Department of Education			-	21,657,168
Total Expenditures of Federal Awards			\$ -	\$ 21,657,168

The accompanying notes are an integral part of this schedule.

#### Notes to Schedule of Expenditures of Federal Awards Year Ended June 30, 2021

#### 1. Basis of Presentation

The accompanying Schedule of Expenditures of Federal Awards (the Schedule) includes the federal award activity of Success Academy Charter Schools - NYC (SACS-NYC) under programs of the federal government for the year ended June 30, 2021. The information in this Schedule is presented in accordance with the requirements of Title 2 U.S. Code of Federal Regulations Part 200, Uniform Administrative Requirements, Cost Principles, and Audit Requirements for Federal Awards (Uniform Guidance). Because the Schedule presents only a selected portion of the operations of SACS-NYC, it is not intended to and does not present the financial position, changes in net assets, or cash flows of SACS-NYC.

#### 2. Summary of Significant Accounting Policies

Expenditures reported on the Schedule are reported on the accrual basis of accounting. Such expenditures are recognized following the cost principles contained in the Uniform Guidance, wherein certain types of expenditures are not allowable or limited as to reimbursement.

#### 3. Indirect Cost Rate

SACS-NYC has elected not to use the 10% de minimis indirect cost rate allowed under the Uniform Guidance.





Tel: 212-371-4446 Fax: 212-371-9374 www.bdo.com

622 Third Ave, Suite 3100 New York, NY 10017

#### Independent Auditor's Report on Internal Control Over Financial Reporting and on Compliance and Other Matters Based on an Audit of Financial Statements Performed in Accordance with Government Auditing Standards

The Board of Trustees Success Academy Charter Schools - NYC New York, New York

We have audited, in accordance with the auditing standards generally accepted in the United States of America and the standards applicable to financial audits contained in Government Auditing Standards issued by the Comptroller General of the United States, the financial statements of Success Academy Charter Schools - NYC (SACS-NYC), which comprise the statement of financial position as of June 30, 2021, and the related statements of activities, functional expenses, and cash flows for the year then ended, and the related notes to the financial statements, and have issued our report thereon dated October 29, 2021.

#### Internal Control Over Financial Reporting

In planning and performing our audit of the financial statements, we considered SACS-NYC's internal control over financial reporting (internal control) as a basis for designing audit procedures that are appropriate in the circumstances for the purpose of expressing our opinion on the financial statements, but not for the purpose of expressing an opinion on the effectiveness of SACS-NYC's internal control. Accordingly, we do not express an opinion on the effectiveness of SACS-NYC's internal control.

A deficiency in internal control exists when the design or operation of a control does not allow management or employees, in the normal course of performing their assigned functions, to prevent, or detect and correct, misstatements on a timely basis. A material weakness is a deficiency, or a combination of deficiencies, in internal control, such that there is a reasonable possibility that a material misstatement of the entity's financial statements will not be prevented, or detected and corrected, on a timely basis. A significant deficiency is a deficiency, or a combination of deficiencies, in internal control that is less severe than a material weakness, yet important enough to merit attention by those charged with governance.

Our consideration of internal control was for the limited purpose described in the first paragraph of this section and was not designed to identify all deficiencies in internal control that might be material weaknesses or significant deficiencies. Given these limitations, during our audit we did not identify any deficiencies in internal control that we consider to be material weaknesses. However, material weaknesses or significant deficiencies may exist that have not been identified.



#### **Compliance and Other Matters**

As part of obtaining reasonable assurance about whether SACS-NYC's financial statements are free from material misstatement, we performed tests of its compliance with certain provisions of laws, regulations, contracts, and grant agreements, noncompliance with which could have a direct and material effect on the financial statements. However, providing an opinion on compliance with those provisions was not an objective of our audit, and accordingly, we do not express such an opinion. The results of our tests disclosed no instances of noncompliance or other matters that are required to be reported under *Government Auditing Standards*.

#### **Purpose of This Report**

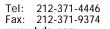
The purpose of this report is solely to describe the scope of our testing of internal control and compliance and the results of that testing, and not to provide an opinion on the effectiveness of the entity's internal control or on compliance. This report is an integral part of an audit performed in accordance with *Government Auditing Standards* in considering the entity's internal control and compliance. Accordingly, this communication is not suitable for any other purpose.

BOO USA, LLP

October 29, 2021



www.bdo.com



622 Third Ave, Suite 3100 New York, NY 10017

#### Independent Auditor's Report on Compliance for Each Major Federal Program and Report on Internal Control Over Compliance Required by the Uniform Guidance

The Board of Trustees Success Academy Charter Schools - NYC New York, New York

#### Report on Compliance

Opinion on Compliance for Each Major Federal Program

We have audited Success Academy Charter Schools - NYC's (SACS-NYC) compliance with the types of compliance requirements described in the OMB Compliance Supplement that could have a direct and material effect on each of SACS-NYC's major federal programs for the year ended June 30, 2021. SACS-NYC's major federal programs are identified in the summary of auditor's results section of the accompanying schedule of findings and questioned costs.

In our opinion, SACS-NYC complied, in all material respects, with the types of compliance requirements referred to above that could have a direct and material effect on each of its major federal programs for the year ended June 30, 2021.

#### Basis for Opinion

We conducted our audit of compliance in accordance with auditing standards generally accepted in the United States of America (GAAS); the standards applicable to financial audits contained in Government Auditing Standards issued by the Comptroller General of the United States; and the audit requirements of Title 2 U.S. Code of Federal Regulations Part 200, Uniform Administrative Requirements, Cost Principles, and Audit Requirements for Federal Awards (Uniform Guidance). Our responsibilities under those standards and the Uniform Guidance are further described in the Auditor's Responsibilities for the Audit of Compliance section of our report.

We are required to be independent of SACS-NYC and to meet our other ethical responsibilities, in accordance with relevant ethical requirements relating to our audit. We believe the audit evidence we have obtained is sufficient and appropriate to provide a basis for our opinion. Our audit does not provide a legal determination of SACS-NYC's compliance with the types of compliance requirements referred to above.

#### Responsibilities of Management for Compliance

Management is responsible for compliance with the requirements referred to above and for the design, implementation, and maintenance of effective internal control over compliance with the requirements of laws, statutes, regulations, rules, and provisions of contracts or grant agreements applicable to SACS-NYC's federal programs.



#### Auditor's Responsibilities for the Audit of Compliance

Our objectives are to obtain reasonable assurance about whether material noncompliance with the types of compliance requirements referred to above occurred, whether due to fraud or error, and express an opinion on SACS-NYC's compliance based on our audit. Reasonable assurance is a high level of assurance but is not absolute assurance and, therefore, is not a guarantee that an audit conducted in accordance with GAAS, *Government Auditing Standards*, and the Uniform Guidance will always detect material noncompliance when it exists. The risk of not detecting material noncompliance resulting from fraud is higher than for that resulting from error, as fraud may involve collusion, forgery, intentional omissions, misrepresentations, or the override of internal control. Noncompliance with the types of compliance requirements referred to above is considered material if there is a substantial likelihood that, individually or in the aggregate, it would influence the judgment made by a reasonable user of the report on compliance about SACS-NYC's compliance with the requirements of the federal program as a whole.

In performing an audit in accordance with GAAS, *Government Auditing Standards*, and the Uniform Guidance, we:

- Exercise professional judgment and maintain professional skepticism throughout the audit.
- Identify and assess the risks of material noncompliance, whether due to fraud or error, and design and perform audit procedures responsive to those risks. Such procedures include examining, on a test basis, evidence regarding SACS-NYC's compliance with the types of compliance requirements referred to above and performing such other procedures as we considered necessary in the circumstances.
- Obtain an understanding of SACS-NYC's internal control over compliance relevant to the
  audit in order to design audit procedures that are appropriate in the circumstances and
  to test and report on internal control over compliance in accordance with the Uniform
  Guidance, but not for the purpose of expressing an opinion on the effectiveness of
  SACS-NYC's internal control over compliance. Accordingly, no such opinion is expressed.

We are required to communicate with those charged with governance regarding, among other matters, the planned scope and timing of the audit and any significant deficiencies and material weaknesses in internal control over compliance that we identified during the audit.



#### Report on Internal Control Over Compliance

A deficiency in internal control over compliance exists when the design or operation of a control over compliance does not allow management or employees, in the normal course of performing their assigned functions, to prevent, or detect and correct, noncompliance with a type of compliance requirement of a federal program on a timely basis. A material weakness in internal control over compliance is a deficiency, or a combination of deficiencies, in internal control over compliance, such that there is a reasonable possibility that material noncompliance with a type of compliance requirement of a federal program will not be prevented, or detected and corrected, on a timely basis. A significant deficiency in internal control over compliance is a deficiency, or a combination of deficiencies, in internal control over compliance with a type of compliance requirement of a federal program that is less severe than a material weakness in internal control over compliance, yet important enough to merit attention by those charged with governance.

Our consideration of internal control over compliance was for the limited purpose described in the *Auditor's Responsibilities for the Audit of Compliance* section above and was not designed to identify all deficiencies in internal control over compliance that might be material weaknesses or significant deficiencies in internal control over compliance. Given these limitations, during our audit we did not identify any deficiencies in internal control over compliance that we consider to be material weaknesses, as defined above. However, material weaknesses or significant deficiencies in internal control over compliance may exist that have not been identified.

Our audit was not designed for the purpose of expressing an opinion on the effectiveness of internal control over compliance. Accordingly, no such opinion is expressed.

The purpose of this report on internal control over compliance is solely to describe the scope of our testing of internal control over compliance and the results of that testing based on the requirements of the Uniform Guidance. Accordingly, this report is not suitable for any other purpose.

Bb0 USA, LLP October 29, 2021

#### Schedule of Findings and Questioned Costs Year Ended June 30, 2021

#### Section 1. Summary of Auditor's Results Financial Statements Type of report the auditor issued on whether the financial statements audited were prepared in accordance with GAAP: Unmodified Internal control over financial reporting: • Material weakness(es) identified? ☐ Yes ⊠ No ☐ Yes Significant deficiency(ies) identified? None reported Noncompliance material to financial statements noted? ☐ Yes $\bowtie$ No Federal Awards Internal control over major federal programs: ☐ Yes Material weakness(es) identified? $\bowtie$ No Significant deficiency(ies) identified? ☐ Yes None reported Type of auditor's report issued on compliance for major federal programs: Unmodified Any audit findings disclosed that are required to be reported in accordance with 2 CFR 200.516(a)? ☐ Yes ⊠ No Identification of major federal programs: Name of Federal Program or **CFDA Number** Cluster 84.010 Title I Grants to Local Educational Agencies (Title I Part A of the ESEA) 84.367 Supporting Effective Instruction **State Grants** 21.019 Coronavirus Relief Fund 84.425D Elementary and Secondary School **Emergency Relief Fund** Dollar threshold used to distinguish between Type A and Type B programs: \$750,000 Auditee qualified as low-risk auditee? X Yes □ No Section 2. Financial Statement Findings There were no findings related to the financial statements that are required to be reported in accordance with generally accepted government auditing standards. Section 3. Federal Award Findings and Questioned Costs There were no findings and questioned costs for federal awards (as defined in 2 CFR 200.516(a)) that are required to be reported.



#### 2021 DISCLOSURE OF FINANCIAL INTEREST FORM

Disclosure of financial interest by a not-for-profit charter school education corporation trustee For the school year ended June 30, 2021

	Educa	ation Corporation, 1	rustee Name and Position(s)	
N	ame of education corporation:	Aaron	Kinnari	
Na	ame of trustee (print):	Aaron K	innari	
	osition(s) on board, if any (e.g., ch easurer, committee chair, etc.):	air,		
Er	mail Address:			
	Home Addre	ess	Business Addr	ess
	Please complete with <i>ch</i>	nanges only:	Please complete with <b>ch</b> o	anges only:
Str	reet:		Business Name:	
Cit	ty, State Zip:		Street:	
Ph	one:		City, State Zip:	
			Phone:	
7			-	
		Qu	estions	
1)	Are you, or have you been during education corporation? [If you		uly 1-June 30), an employee of the b), and 1c)].	O Yes   No
	1a) Description of the position:		N/A	
	1b) Salary:	N/A		
	1c) Start date:	N/A		
2)	the foregoing being an "interest education corporation, or who	ted person") who is, or, could otherwise benefit quested information) th	guardianship, to, or do you cohabitate wit during the last school year (July 1-June 30 from your being a trustee? If yes, please at you ("self") or any interested persons ha year.	)), was employed by the identify each interest/

Name and Relationship	Nature of Financial Interest/Transaction	Approximate Value of the Business Conducted	Steps Taken to Avoid a Conflict of Interest, (e.g., did not vote, did not participate in discussion)	Date of Transaction(s) or "Ongoing"

3) Identify each individual, business, corporation, union association, firm, partnership, committee, proprietorship, franchise holding company, joint stock company, business or real estate trust, non-profit organization, or other organization or group of people doing business with the education corporation and in which such entity, during the preceding school year (July 1 – June 30), you and/or an interested person had a financial interest or other relationship. If you or an interested person are a member, director, officer, or employee of an organization doing business with the education corporation through a management, shared services, or other services agreement, you need not list every transaction between such entity and the education corporation; rather, please identify only the name of the entity, the applicable position in the entity as well as the relationship between such entity and the education corporation.

■□ None

Name and Relationship	Entity Conducting Business with the Education Corporation	Nature of Business Conducted	Approximate Value of the Business Conducted	Steps Taken to Avoid Conflict of Interest	Date of Transaction(s) or "Ongoing"

2010/01/02		DECEMBER 1	ALCOHOL:		
Tru	cto	<b>6 S</b>	iσn	at	ure

Signature:

Aaron Kinnari Aaron Kinnari (Jun 12, 2021 08:55 EDT)

By signing this Disclosure of Financial Interest Form, the trustee certifies that the information contained in this disclosure is true and accurate to the best of his or her knowledge.



**Education Corporation, Trustee Name and Position(s)** 

#### 2021 DISCLOSURE OF FINANCIAL INTEREST FORM

Disclosure of financial interest by a not-for-profit charter school education corporation trustee For the school year ended June 30, 2021

Name of education corporation:		andrev	v d stone		
Na	ame of trustee (print):	andrew	d stone		
Position(s) on board, if any (e.g., chair, treasurer, committee chair, etc.):		air,			
En	nail Address:				
	Home Addre	ss	Business Addro	ess	
	Please complete with <i>ch</i>	anges only:	Please complete with <i>changes</i> only:		
Str	eet:		Business Name:		
Cit	y, State Zip:		Street:		
Ph	one:		City, State Zip:		
			Phone:		
77			y strato planetotos.		
		Qu	estions		
1)	Are you, or have you been during education corporation? [If you		ly 1-June 30), an employee of the b), and 1c)].	O Yes <b>⊙</b> No	
	1a) Description of the position:		N/A		
	1b) Salary:	N/A			
	1c) Start date:	N/A			
2)	Are you related, by blood, marriage, or legal adoption/guardianship, to, or do you cohabitate with, any person (any of the foregoing being an "interested person") who is, or, during the last school year (July 1-June 30), was employed by the education corporation, or who could otherwise benefit from your being a trustee? If yes, please identify each interest transaction (and provide the requested information) that you ("self") or any interested persons have held or engaged with the education corporation during the prior school year.				

Name and Relationship	Nature of Financial Interest/Transaction	Approximate Value of the Business Conducted	Steps Taken to Avoid a Conflict of Interest, (e.g., did not vote, did not participate in discussion)	Date of Transaction(s) or "Ongoing"
n/a	n/a	n/a	n/a	n/a

■□ None

Name and Relationship	Entity Conducting Business with the Education Corporation	Nature of Business Conducted	Approximate Value of the Business Conducted	Steps Taken to Avoid Conflict of Interest	Date of Transaction(s) or "Ongoing"

200						
Tri	ICT		σn	27		_
	as L		211	aı	ч.	

Signature:

andrew d stone
andrew d stone (Jun 7, 2021 13:25 MDT)



	Educa	ation Corporation, T	rustee Name and Position(s)			
Na	ame of education corporation:	Brian I	_evine			
Na	ame of trustee (print):	Brian Le	evine			
	osition(s) on board, if any (e.g., ch easurer, committee chair, etc.):	Board	Board			
En	nail Address:					
	Home Addre	ss	Business Add	Iress		
Please complete with <i>changes</i> only:			Please complete with <b>c</b>	<b>changes</b> only:		
Str	eet:		Business Name:			
Cit	ry, State Zip:		Street:			
1000000	one:		City, State Zip:			
111	one.					
			Phone:			
		Qu	estions			
1)	Are you, or have you been during education corporation? [If you		lly 1-June 30), an employee of the b), and 1c)].	O Yes <b>⊙</b> No		
	1a) Description of the position:		N/A			
	1b) Salary:	N/A				
	1c) Start date:	N/A				
2)	the foregoing being an "interes education corporation, or who	ted person") who is, or, could otherwise benefit quested information) th	guardianship, to, or do you cohabitate w during the last school year (July 1-June 3 from your being a trustee? If yes, pleas at you ("self") or any interested persons l year.	30), was employed by the eidentify each interest/		

Name and Relationship	Nature of Financial Interest/Transaction	Approximate Value of the Business Conducted	Steps Taken to Avoid a Conflict of Interest, (e.g., did not vote, did not participate in discussion)	Date of Transaction(s) or "Ongoing"

■□ None

Name and Relationship	Entity Conducting Business with the Education Corporation	Nature of Business Conducted	Approximate Value of the Business Conducted	Steps Taken to Avoid Conflict of Interest	Date of Transaction(s) or "Ongoing"

200						
Tri	ICT		σn	27		_
	as L		211	aı	ч.	

Signature:

Brian Levine
Brian Levine (Jun 4, 2021 13:02 EDT)



FOR INSTITUTE USE ONLY
FILING FOR SCHOOL YEAR:
DATE RECEIVED:

# 2019-20 DISCLOSURE OF FINANCIAL INTEREST BY A NOT-FOR-PROFIT CHARTER SCHOOL EDUCATION CORPORATION TRUSTEE

1.	Name of education corporation: Success Academy Charter Schools - NYC						
2.	Trustee's name	Trustee's name (print): Bryan Binder					
3.	Position(s) on board, if any: (e.g., chair, treasurer, committee chair, etc.):  Vice Chariman						
8.		mployee of the education co					
	NA	a description of the position	you noid, your salary and	u your start date.			
9.	<b>9.</b> Identify each interest/transaction (and provide the requested information) that you or any of your immediate family members have held or engaged in with the education corporation during the prior school year. If there has been no such financial interest or transaction, please <i>write</i> "None." Please note that if you answered yes to Question 8, you need not disclose again your employment status, salary, etc.						
	Date(s)	Nature of Financial Interest/ Transaction	Steps Taken to Avoid a Conflict of Interest, (e.g., did not vote, did not participate in discussion)	Identity of Person Holding Interest or Engaging in Transaction (e.g., you and/ or immediate family member (name)			
	None	None	None	None			
	Please w	rite "None" if applica	ble. Do not leave t	his space blank.			

10. Identify each individual, business, corporation, union association, firm, partnership, committee proprietorship, franchise holding company, joint stock company, business or real estate trust, non-profit organization, or other organization or group of people doing business with the education corporation and in which such entity, during the preceding school year (July 1 – June 30), you and/or your immediate family member(s) had a financial interest or other relationship. If you are a member, director, officer or employee of an organization formally partnered with the education corporation that is doing business with the education corporation through a management or services agreement, you need not list every transaction between such entity and the education corporation that is pursuant to such agreement; rather, please identify only the name of the entity, your position in the entity as well as the relationship between such entity and the education corporation. If there was no financial interest, please write "None."

Entity Conducting Business with the Education Corporation	Nature of Business Conducted	Approximate Value of the Business Conducted	Name of Trustee and/or Immediate Family Holding an Interest in the Entity Conducting Business with the Education Corporation and the Nature of the Interest	Steps Taken to Avoid Conflict of Interest
NA			None	None
Please	write "None" i	і дарпісавіе. I	o not leave this space blo	i п к .

Bryan Binder Bryan Binder (Jun 2, 2020 10:01 EDT)	Jun 2, 2020
Signature	Date



Disclosure of financial interest by a not-for-profit charter school education corporation trustee For the school year ended June 30, 2021

Education	Corporation, T	rustee Name and Position(s)			
Name of education corporation:	Success Academy Charter Schools - NYC				
Name of trustee (print):	Derrell Bradford				
Position(s) on board, if any (e.g., chair, treasurer, committee chair, etc.):	member				
Email Address:					
Home Address		Business Address			
Ple		Please complete with <i>changes</i> only:			
Street:		Business Name:			
City, State Zip:		Street:			

			Questions	
1)	Are you, or have you been during education corporation? [If you		or (July 1-June 30), an employee of the $(a)$ , $(a)$ , $(a)$ , $(a)$ , and $(a)$ .	O Yes <b>⊙</b> No
	1a) Description of the position:		N/A	
	1b) Salary:	N/A		
	1c) Start date:	N/A		

City, State Zip:

Phone:

2) Are you related, by blood, marriage, or legal adoption/guardianship, to, or do you cohabitate with, any person (any of the foregoing being an "interested person") who is, or, during the last school year (July 1-June 30), was employed by the education corporation, or who could otherwise benefit from your being a trustee? If yes, please identify each interest/transaction (and provide the requested information) that you ("self") or any interested persons have held or engaged in with the education corporation during the prior school year.

■ None

Phone:

Name and Relationship	Nature of Financial Interest/Transaction	Approximate Value of the Business Conducted	Steps Taken to Avoid a Conflict of Interest, (e.g., did not vote, did not participate in discussion)	Date of Transaction(s) or "Ongoing"

■□ None

Name and Relationship	Entity Conducting Business with the Education Corporation	Nature of Business Conducted	Approximate Value of the Business Conducted	Steps Taken to Avoid Conflict of Interest	Date of Transaction(s) or "Ongoing"

200						
Tri	ICT		σn	27		_
	as L		211	aı	ч.	

Signature:

Derrell Bradford



■ None

	Educ	ation Corporati	Trustee Name and Position(s)				
Na	ame of education corporation:	Suc	ss Academy Charter S	Schools - NYC			
Na	me of trustee (print):	Edw	Cespedes				
	sition(s) on board, if any (e.g., ch easurer, committee chair, etc.):	Par	nt Representative				
En	nail Address:						
	Home Addre	ess	Business Ad	dress			
	Please complete with <i>cl</i>	nanges only:	Please complete with	changes only:			
Str	eet:		Business Name:				
Cit	y, State Zip:		Street:				
Ph	one:		City, State Zip:				
(i)			Phone:				
			uestions				
1)	Are you, or have you been during education corporation? [If you	and the second contract of the second contrac	July 1-June 30), an employee of the 1b), and 1c)].	O Yes <b>⊙</b> No			
	1a) Description of the position:		N/A				
	1b) Salary:	N/A					
	1c) Start date:	N/A					
2)	the foregoing being an "interest education corporation, or who	ted person") who could otherwise be quested information	/guardianship, to, or do you cohabitate r, during the last school year (July 1-June fit from your being a trustee? If yes, plea hat you ("self") or any interested persons of year.	30), was employed by the se identify each interest/			

Name and Relationship	Nature of Financial Interest/Transaction	Approximate Value of the Business Conducted	Steps Taken to Avoid a Conflict of Interest, (e.g., did not vote, did not participate in discussion)	Date of Transaction(s) or "Ongoing"

■□ None

Name and Relationship	Entity Conducting Business with the Education Corporation	Nature of Business Conducted	Approximate Value of the Business Conducted	Steps Taken to Avoid Conflict of Interest	Date of Transaction(s) or "Ongoing"

200						
Tri	ICT		σn	27		_
	a o L		211	aı	ч.	

Signature:

Edwin Cespedes
Edwin Cespedes (Jul 19, 2021 00:10 EDT)



	Educ	ation Corporation, 1	rustee Name and Position(s)	
Na	me of education corporation:	Succes	ss Academy Charter So	chools - NYC
Naı	me of trustee (print):	Gregory	Sawers	
	sition(s) on board, if any (e.g., ch as urer, committee chair, etc.):	air,		
Em	ail Address:			
	Home Addre	ess .	Business Addr	ess
	Please complete with <i>ch</i>	nanges only:	Please complete with <i>ch</i>	anges only:
Stre	et:		Business Name:	
City	, State Zip:		Street:	
Pho	ne:		City, State Zip:	
			Phone:	
		-	estions	
10000	Are you, or have you been during education corporation? [If you		uly 1-June 30), an employee of the b), and 1c)].	O Yes
	1a) Description of the position:		N/A	
	1b) Salary:	N/A		
	1c) Start date:	N/A		
2)	the foregoing being an "interest education corporation, or who	eted person") who is, or, could otherwise benefit quested information) th	guardianship, to, or do you cohabitate wit during the last school year (July 1-June 30 from your being a trustee? If yes, please at you ("self") or any interested persons ha year.	)), was employed by the identify each interest/
	□ None			

Name and Relationship	Nature of Financial Interest/Transaction	Approximate Value of the Business Conducted	Steps Taken to Avoid a Conflict of Interest, (e.g., did not vote, did not participate in discussion)	Date of Transaction(s) or "Ongoing"

■□ None

Name and Relationship	Entity Conducting Business with the Education Corporation	Nature of Business Conducted	Approximate Value of the Business Conducted	Steps Taken to Avoid Conflict of Interest	Date of Transaction(s) or "Ongoing"

200						
Tri	ICT		σn	27		_
	a o L		211	aı	ч.	

Signature:

Gregory R. Sawers
Gregory R. Sawers (Jun 4, 2021 11:55 EDT)



	Educa	tion Corporatio	on, Tru	stee Name and	Position(s)		
Name of education	on corporation:	Succ	cess	Academy	Charter S	Schools	- NYC
Name of trustee (	(print):	Kami	lah N	/litchell-Tho	mas		
Position(s) on bottreasurer, comm	ard, if any (e.g., cha ittee chair, etc.):	=					
Email Address:							
	Home Addre	ss	**	2	Business Ad	dress	
Please	e complete with <i>ch</i>	anges only:		Pleas	se complete with	changes only:	
Street:				Business Name:			
City, State Zip:				Street:			
Phone:				City, State Zip:			
				Phone:			
				No. of the Control of			
			Ques	tions			
		g the last school yea check <b>yes</b> , answer <b>1</b>			loyee of the	O Yes	No
1a) Description	on of the position:			N/	A		
1b) Salary:		N/A					
1c) Start date	): :	N/A					
the foregoing education co transaction (a with the educ	g being an "interes rporation, or who and provide the rec	iage, or legal adopt ted person") who is could otherwise be juested informatio during the prior sc	s, or, du nefit fro n) that	ring the last school om your being a tru you ("self") or any ir	year (July 1-June stee? If yes, plea	30), was empl se identify ea	loyed by the chinterest/
None None							

Name and Relationship	Nature of Financial Interest/Transaction	Approximate Value of the Business Conducted	Steps Taken to Avoid a Conflict of Interest, (e.g., did not vote, did not participate in discussion)	Date of Transaction(s) or "Ongoing"
Kamilah Mitchell- Thomas				
Kamilah Mitchell- Thomas				
Kamilah Mitchell- Thomas				

■□ None

Name and Relationship	Entity Conducting Business with the Education Corporation	Nature of Business Conducted	Approximate Value of the Business Conducted	Steps Taken to Avoid Conflict of Interest	Date of Transaction(s) or "Ongoing"
Kamilah Mitchell- Thomas					

		ture

Signature:

Kamilah Mitchell-Thomas



	Educa	tion Corporation, Tr	ustee Name and Position(s)					
N	ame of education corporation:	Lorenz	Lorenzo Smith III					
Na	ame of trustee (print):	Lorenzo	Smith III					
	osition(s) on board, if any (e.g., cha easurer, committee chair, etc.):	Vice CI	hair					
Er	nail Address:							
	Home Addre	ss	Business Addr	ess				
	Please complete with <i>ch</i>	anges only:	Please complete with <b>ch</b>	<i>anges</i> only:				
Str	eet:		Business Name:					
Cit	y, State Zip:		Street:					
Ph	one:		City, State Zip:					
			Phone:					
			stions					
1)	Are you, or have you been during education corporation? [If you			O Yes <b>⊚</b> No				
	1a) Description of the position:	•	N/A					
	1b) Salary:	N/A						
	1c) Start date:	N/A						
2)		ted person") who is, or, d	uardianship, to, or do you cohabitate wi uring the last school year (July 1-June 30 rom your being a trustee? If yes, please	), was employed by the				

Name and Relationship	Nature of Financial Interest/Transaction	Approximate Value of the Business Conducted	Steps Taken to Avoid a Conflict of Interest, (e.g., did not vote, did not participate in discussion)	Date of Transaction(s) or "Ongoing"

□ None

Name and Relationship	Entity Conducting Business with the Education Corporation		Nature of Business Conducted	Approximate Value of the Business Conducted	Steps Taken to Avoid Conflict of Interest	Date of Transaction(s or "Ongoing"
J.P. Morgan	Banking Relationship	Employee of J.P. Morgan	Traditional Banking Accounts	30,000,00	Recusal from voting on banking related matters	Ongoing

10 10	e S	σn	-	ro
 		2		_

Signature:

Lorenzo Smith III (Jun 7, 2021 13:59 EDT)



Na	me of education corporation:	Succ	ess Academy Charter	Schools - NVC
			15	30110013 - 1410
Na	me of trustee (print):	Samu	iel Cole	
	sition(s) on board, if any (e.g., ch asurer, committee chair, etc.):	Chai	r	
Em	ail Address:			
	Home Addre	ess	Business A	ddress
	Please complete with <b>c</b>	<i>hanges</i> only:	Plea se complete wit	th <b>changes</b> only:
Stre	eet:		Business Name:	
City	, State Zip:		Street:	
Pho	one:		City, State Zip:	
	*		Phone:	
			Questions	
1)	Are you, or have you been duri education corporation? [If you		r (July 1-June 30), an employee of the $n$ 1), $n$ 2), and $n$ 3.	O Yes <b>⊙</b> No
	1a) Description of the position		N/A	
	1b) Salary:	N/A		
	1c) Start date:	N/A		
2)	the foregoing being an "intereducation corporation, or who	sted person") who is, could otherwise ben quested information	on/guardianship, to, or do you cohabitat , or, during the last school year (July 1-Jul nefit from your being a trustee? If yes, ple n) that you ("self") or any interested perso nool year.	ne 30), was employed by the ease identify each interest/

Name and Relationship	Nature of Financial Interest/Transaction	Approximate Value of the Business Conducted	Steps Taken to Avoid a Conflict of Interest, (e.g., did not vote, did not participate in discussion)	Date of Transaction(s) or "Ongoing"

■□ None

Name and Relationship	Entity Conducting Business with the Education Corporation	Nature of Business Conducted	Approximate Value of the Business Conducted	Steps Taken to Avoid Conflict of Interest	Date of Transaction(s) or "Ongoing"

1000						
Tri	ICT		σn	27		_
	a o L		211	aı	ч.	

Signature:

Samuel A Cole
Samuel A Cole (Jun 4, 2021 21:55 EDT)



Disclosure of financial interest by a not-for-profit charter school education corporation trustee For the school year ended June 30, 2021

Education Corporation, Trustee Name and Position(s)				
Name of education corporation: Scott Friedman				
Name of trustee (print):	Scott Friedman			
Position(s) on board, if any (e.g., chair, treasurer, committee chair, etc.):	Vice Chair, Treasurer			
Email Address:				

Home Address	Business Address	
Please complete with <i>changes</i> only:	Please complete with <i>changes</i> only:	
treet:	Business Name:	
City, State Zip:	Street:	
Phone:	City, State Zip:	
	Phone:	

			Questions	
1)	Are you, or have you been during education corporation? [If you		year (July 1-June 30), an employee of the er $1a$ ), $1b$ ), and $1c$ )].	O Yes
	1a) Description of the position:		N/A	
	1b) Salary:	N/A		
	1c) Start date:	N/A		

2) Are you related, by blood, marriage, or legal adoption/guardianship, to, or do you cohabitate with, any person (any of the foregoing being an "interested person") who is, or, during the last school year (July 1-June 30), was employed by the education corporation, or who could otherwise benefit from your being a trustee? If yes, please identify each interest/transaction (and provide the requested information) that you ("self") or any interested persons have held or engaged in with the education corporation during the prior school year.

■ None

Name and Relationship	Nature of Financial Interest/Transaction	Approximate Value of the Business Conducted	Steps Taken to Avoid a Conflict of Interest, (e.g., did not vote, did not participate in discussion)	Date of Transaction(s) or "Ongoing"
NONE	NONE	NONE	NONE	NONE

■□ None

Name and Relationship	Entity Conducting Business with the Education Corporation		Nature of Business Conducted	Approximate Value of the Business Conducted	Steps Taken to Avoid Conflict of Interest	Date of Transaction(s) or "Ongoing"
NONE	NONE	NONE	NONE	NONE	NONE	NONE

1000						
Tri	ICT		σn	27		_
	a o L		211	aı	ч.	

Signature:

Scott J. Friedman



Disclosure of financial interest by a not-for-profit charter school education corporation trustee For the school year ended June 30, 2021

Education Corporation, Trustee Name and Position(s)					
Name of education corporation:	Success Academy Charter Schools - NY				
Name of trustee (print):	Suleman E. Lunat				
Position(s) on board, if any (e.g., chair, treasurer, committee chair, etc.):  Board Member and Secretary					
Email Address:					

Home Address	Business Address		
Please complete with <i>changes</i> only:	Please complete with <i>changes</i> only:		
Street:	Business Name:		
City, State Zip:	Street:		
hone:	City, State Zip:		
	Phone:		

			Questions	
1)	Are you, or have you been during education corporation? [If you		year (July 1-June 30), an employee of the er $1a$ ), $1b$ ), and $1c$ )].	O Yes
	1a) Description of the position:		N/A	
	1b) Salary:	N/A		
	1c) Start date:	N/A		

2) Are you related, by blood, marriage, or legal adoption/guardianship, to, or do you cohabitate with, any person (any of the foregoing being an "interested person") who is, or, during the last school year (July 1-June 30), was employed by the education corporation, or who could otherwise benefit from your being a trustee? If yes, please identify each interest/transaction (and provide the requested information) that you ("self") or any interested persons have held or engaged in with the education corporation during the prior school year.

■ None

Name and Relationship	Nature of Financial Interest/Transaction	Approximate Value of the Business Conducted	Steps Taken to Avoid a Conflict of Interest, (e.g., did not vote, did not participate in discussion)	Date of Transaction(s) or "Ongoing"
None				

■□ None

Name and Relationship	Entity Conducting Business with the Education Corporation	Nature of Business Conducted	Approximate Value of the Business Conducted	Steps Taken to Avoid Conflict of Interest	Date of Transaction(s) or "Ongoing"
None					

1000					
Tru	ICT		 σn	-	1176
	13 L	_	211	aı	

Signature:





## SA 2021-2022 Elementary School Academic Calendar

#### All dates are subject to change.

Half-day schedule effective on Wednesdays; subject to change to other days of the week to accommodate academic programming.

DATE:	EVENT:	GRADE:
AUGUST 2021		
Monday, August 2	On-Campus School Opening	K, 3, 4
Wednesday, August 4	On-Campus School Opening	1, 2
Monday, August 2 - Friday, August 13	Half Days	K, 3, 4
Wednesday, August 4 - Friday, August 13	Half Days	1, 2
Monday, August 23	Remote School Opening	K, 1, 2, 3, 4
SEPTEMBER 2021		
Monday, September 6 - Tuesday, September 7	No School: Labor Day	K, 1, 2, 3, 4
Monday, September 20 - Wednesday, September 22	No Live Classes: F&P Assessment and Faculty Development	K, 1, 2, 3, 4
OCTOBER 2021		
Friday, October 8	Last Day of Quarter 1	K, 1, 2, 3, 4
Monday, October 11	No School: Faculty Development	K, 1, 2, 3, 4
Thursday, October 28	No School: Faculty Development	K, 1, 2, 3, 4
Friday, October 29	No School	K, 1, 2, 3, 4
NOVEMBER 2021		1200202 C 160
Monday, November 22 - Monday, November 29	No School: Thanksgiving Break	K, 1, 2, 3, 4
Monday, November 29	No School: Faculty Development	K, 1, 2, 3, 4
DECEMBER 2021		
Monday, December 13 - Wednesday, December 15	No Live Classes: F&P Assessment and	K, 1, 2, 3, 4
Friday Dagambar 17	Faculty Development	K 4 0 0 4
Friday, December 17	Last Day of Quarter 2	K, 1, 2, 3, 4
Monday, December 20 - Monday, January 3	No School: Winter Break	K, 1, 2, 3, 4
Monday, January 3	No School: Faculty Development	K 1 2 2 4
Monday, January 17	No School: Martin Luther King Jr. Day	K, 1, 2, 3, 4 K, 1, 2, 3, 4
Tuesday, January 18	No School: Faculty Development	K, 1, 2, 3, 4 K, 1, 2, 3, 4
FEBRUARY 2022	No School. Faculty Development	K, 1, 2, 3, 4
Monday, February 21	No School: Presidents' Day	K, 1, 2, 3, 4
Tuesday, February 22	No School: Faculty Development	K, 1, 2, 3, 4
Wednesday, February 23 - Friday, February 25	No Live Classes: F&P Assessment and	K, 1, 2, 3, 4
MARCH 2022	Faculty Development	
Friday, March 11	No School: Faculty Development	K, 1, 2, 3, 4
Week of March 28	NYS ELA Exam	3, 4
Thursday, March 31	End of Quarter 3	K, 1, 2, 3, 4
APRIL 2022		
Monday, April 4 - Friday, April 8	No School: Spring Break	K, 1, 2, 3, 4
Week of April 25 Friday, April 29	NYS Math Exam No School	3, 4 K, 1, 2, 3, 4
MAY 2022		
Monday, May 2 - Tuesday, May 3	No School: Faculty Development	K, 1, 2, 3, 4
Monday, May 30 - Tuesday, May 31	No School: Memorial Day	K, 1, 2, 3, 4
JUNE 2022		Nabbelgeoph in them
Monday, June 13 - Wednesday, June 15	No Live Classes: F&P Assessment and Faculty Development	K, 1, 2, 3, 4
Monday, June 20	No School: Juneteenth	K, 1, 2, 3, 4
To Be Determined	Stepping Up Ceremony (K)	K
To Be Determined	Graduation (4)	4
		K, 1, 2, 3, 4



## SA 2021-2022 Middle School Academic Calendar

#### All dates are subject to change.

Half-day schedule effective on Wednesdays; subject to change to other days of the week to accommodate academic programming.

DATE:	EVENT:	GRADE:
AUGUST 2021		
Monday, August 2	School Opening	5, 8
Wednesday, August 4	School Opening	6, 7
Monday, August 2 - Friday, August 13	Half Days	5, 8
Wednesday, August 4 - Friday, August 13	Half Days	6, 7
SEPTEMBER 2021		
Monday, September 6 - Tuesday, September 7	No School: Labor Day	5, 6, 7, 8
Monday, September 20 - Wednesday, September 22	No Live Classes: F&P Assessment and	5, 6
	Faculty Development	
OCTOBER 2021	. 2021., 2010.00	
Monday, October 8	Last Day of Quarter 1	5, 6, 7, 8
Monday, October 11	No School: Faculty Development	5, 6, 7, 8
Thursday, October 28	No School: Faculty Development	5, 6, 7, 8
Friday, October 29	No School	5, 6, 7, 8
NOVEMBER 2021		
Monday, November 22 - Monday, November 29	No School: Thanksgiving Break	5, 6, 7, 8
Monday, November 29	No School: Faculty Development	5, 6, 7, 8
DECEMBER 2021		
Monday, December 13 - Wednesday, December 15	No Live Classes: F&P Assessment and	5, 6
Friday, December 17	Faculty Development	F 0 7 0
Monday, December 17 Monday, December 20 - Monday, January 3	Last Day of Quarter 2 No School: Winter Break	5, 6, 7, 8
5. 5	No School: Willer Break	5, 6, 7, 8
JANUARY 2022	5 M	
Monday, January 3	No School: Faculty Development	5, 6, 7, 8
Monday, January 17	No School: Martin Luther King Jr. Day	5, 6, 7, 8
Tuesday, January 18	No School: Faculty Development	5, 6, 7, 8
FEBRUARY 2022	8 955 CV 908	
Monday, February 21	No School: Presidents' Day	5, 6, 7, 8
Tuesday, February 22	No School: Faculty Development	5, 6, 7, 8
Wednesday, February 23 - Friday, February 25	No Live Classes: F&P Assessment and	5, 6
MARCH 2022	Faculty Development	
Friday, March 11	No School: Faculty Development	5, 6, 7, 8
Week of March 28	NYS ELA Exam	5, 6, 7, 8
Thursday, March 31	Last Day of Quarter 3	5, 6, 7, 8
APRIL 2022		
Monday, April 4 - Friday, April 8	No School: Spring Break	5, 6, 7, 8
Week of April 25	NYS Math Exam	5, 6, 7
Friday, April 29	No School	5, 6, 7, 8
MAY 2022		
Monday, May 2 - Tuesday, May 3	No School: Faculty Development	5, 6, 7, 8
Monday, May 30 - Tuesday, May 31	No School: Memorial Day	5, 6, 7, 8
JUNE 2022		
Monday, June 13 - Wednesday, June 15	No Live Classes: F&P Assessment and	5, 6
	Faculty Development	
Week of June 13	NYS Regents Exams	7, 8
Monday, June 20	No School: Juneteenth	5, 6, 7, 8
Week of June 21	NYS Regents Exams	7, 8
Wednesday, June 22	Last Day of Classes and Quarter 4	5, 6, 7, 8
To Be Determined	Graduation (8)	8
		Last updated 6

Last updated 6.30.21

## 2021-2022 High School Academic Calendar

#### All dates are subject to change.

Additional Saturday dates may be required for testing and lab periods.
\*Scholars should expect talent commitments on staff Faculty Development days (e.g. sports practices, rehearsals)

DATE:	EVENT:	GRADE:
AUGUST 2021		
Monday, August 2	School Opening: Orientations and Senior Week	9, 10, 11, 12
Monday, August 16	No School: Faculty Development	9, 10, 11, 12*
Monday, August 23	No School: Faculty Development	9, 10, 11, 12*
Monday, August 30	No School: Faculty Development	9, 10, 11, 12*
SEPTEMBER 2021		
Monday, September 6	No School: Labor Day	9, 10, 11, 12
Monday, September 13	No School: Faculty Development	9, 10, 11, 12*
Monday, September 20	No School: Faculty Development	9, 10, 11, 12*
OCTOBER 2021		
Friday, October 8	End of Quarter 1	9, 10, 11, 12
Wednesday, October 13	PSAT Testing	11
Vednesday, October 13	No School	9, 10, 12
Monday, October 25	No School: Faculty Development	9, 10, 11, 12*
NOVEMBER 2021		
Saturday, November 6	SAT Testing	11
Monday, November 8	No School: Faculty Development	9, 10, 11, 12*
Monday, November 22 – Monday, November 29	No School: Thanksgiving Break	9, 10, 11, 12
Monday, November 29	No School: Faculty Development	9, 10, 11, 12*
DECEMBER 2021		
Monday, December 13	No School: Faculty Development	9, 10, 11, 12*
Friday, December 17	Last Day of Quarter 2	9, 10, 11, 12
Friday, December 17	No School: Faculty Development	9, 10, 11, 12*
Friday, December 17 – Monday, January 3	No School: Winter Break	9, 10, 11, 12
JANUARY 2022		
Monday, January 3	No School: Faculty Development	9, 10, 11, 12*
Monday, January 17	No School: Martin Luther King Jr. Day	9, 10, 11, 12
Monday, January 31	No School: Faculty Development	9, 10, 11, 12*
FEBRUARY 2022		
Monday, February 21	No School: Presidents' Day	9, 10, 11, 12
Tuesday, February 22	No School: Faculty Development	9, 10, 11, 12*
Monday, February 28	No School	9, 10, 11, 12
MARCH 2022		
Friday, March 11	No School: Faculty Development	9, 10, 11, 12*
Wednesday, March 23	SAT Testing	11
Monday, March 28	No School	9, 10, 11, 12
APRIL 2022		
Monday, April 4 - Friday, April 8	No School: Spring Break	9, 10, 11, 12
Monday, April 18	No School: Faculty Development	9, 10, 11, 12*
MAY 2022		
Monday, May 2 - Thursday May 12	AP Exams	9, 10, 11, 12
Thursday, May 19	Last Day of Semester (12)	12
Date to Be Determined	Graduation (12)	12
Friday, May 20 - Tuesday, May 24	No School: Faculty Development	9, 10, 11
Wednesday, May 25 Monday, May 30	June Term Begins No School: Memorial Day	9, 10, 11 9, 10, 11
554 554	140 Oction. Intelligital Day	0, 10, 11
JUNE 2022		م من
Saturday, June 4	SAT Testing No School: Juneteenth	11
Monday, June 20		9, 10, 11
Friday, June 24	Last Day of June Term	9, 10, 11